


INDIAN ECOMMERCE SALES (2018) DASHBOARD

Sales of Top 3 Cities



Sales

438K

Profit

37K

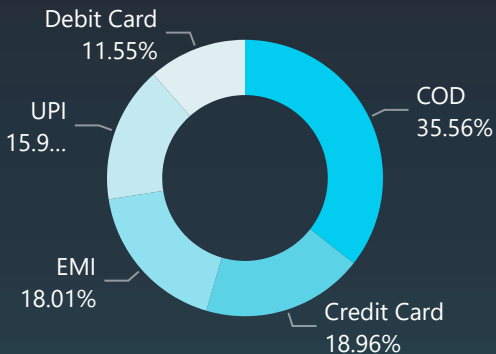
AOV

121.01K

Month

- ☐ January
- ☐ February
- ☐ March
- ☐ April
- ☐ May
- ☐ June
- ☐ July
- ☐ August
- ☐ September
- ☐ October
- ☐ November
- ☐ December

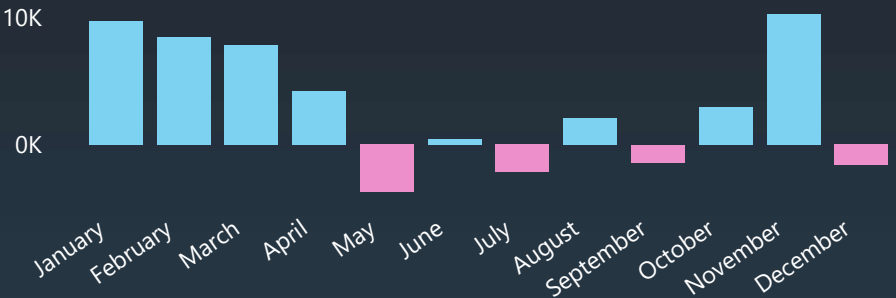
Payment Mode



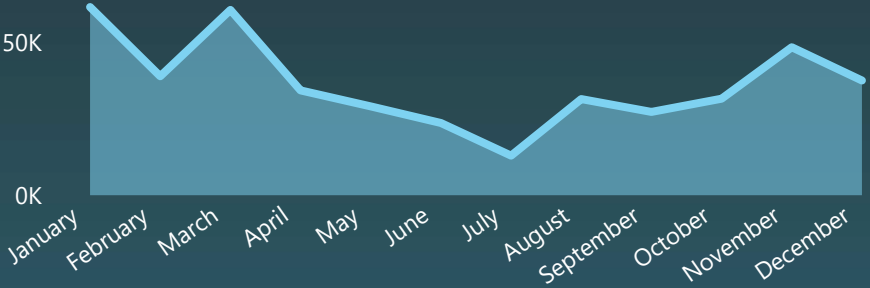
Sales and Profit by State



Monthly Profit




Monthly Sales



Sales of Top 3 Sub-Categories



Sales by Category



State

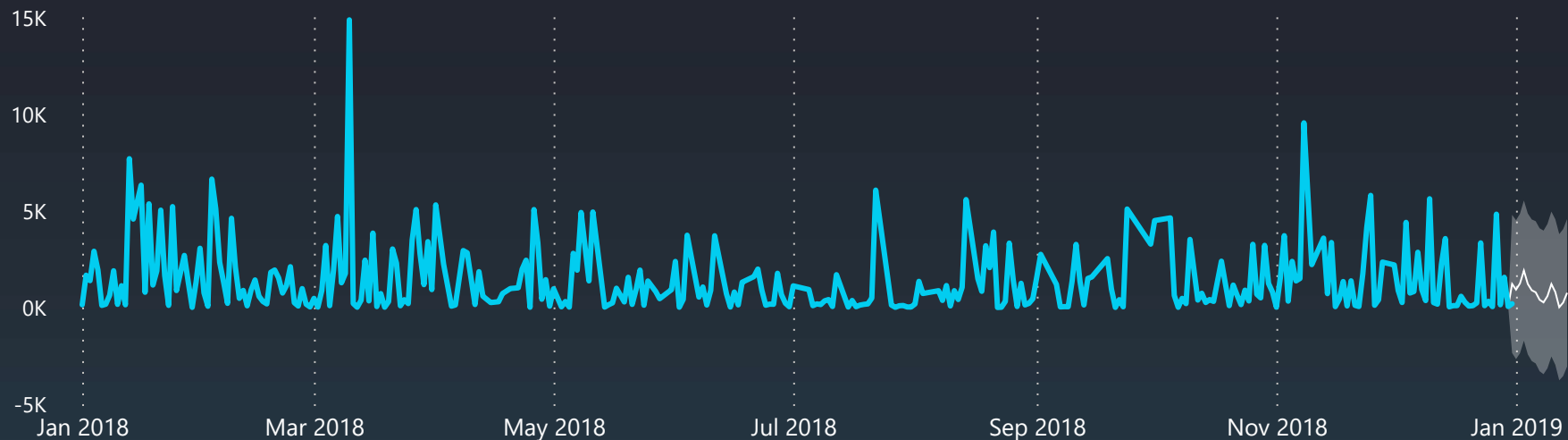
All

City

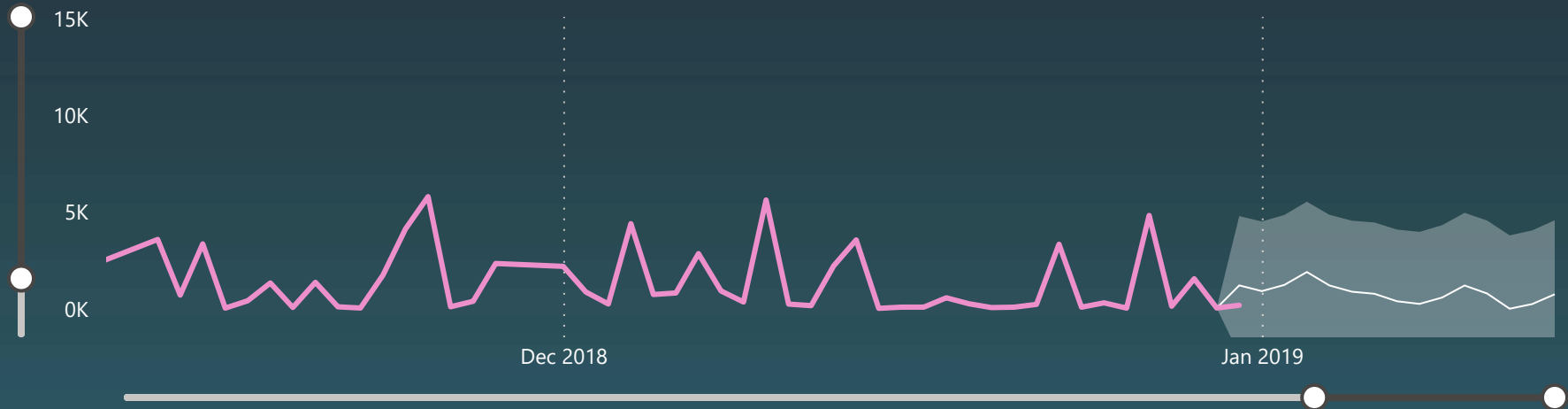
All

INDIAN ECOMMERCE SALES 15 DAYS FORECAST

Sales Forecast - 15 days



Sales Forecast - 15 days



State

- ☐ Andhra Pradesh
- ☐ Bihar
- ☐ Delhi
- ☐ Goa
- ☐ Gujarat
- ☐ Haryana
- ☐ Himachal Pradesh
- ☐ Jammu and Kashmir
- ☐ Karnataka
- ☐ Kerala
- ☐ Madhya Pradesh
- ☐ Maharashtra
- ☐ Nagaland
- ☐ Punjab
- ☐ Rajasthan
- ☐ Sikkim
- ☐ Tamil Nadu
- ☐ Uttar Pradesh
- ☐ West Bengal