



~:Where Luxury Meets Legacy:~

Filters

Select Date

All

Select City

All

Select Porperty

Atliq Bay

Atliq Blu

Atliq City

Atliq Exotica

Atliq Grands

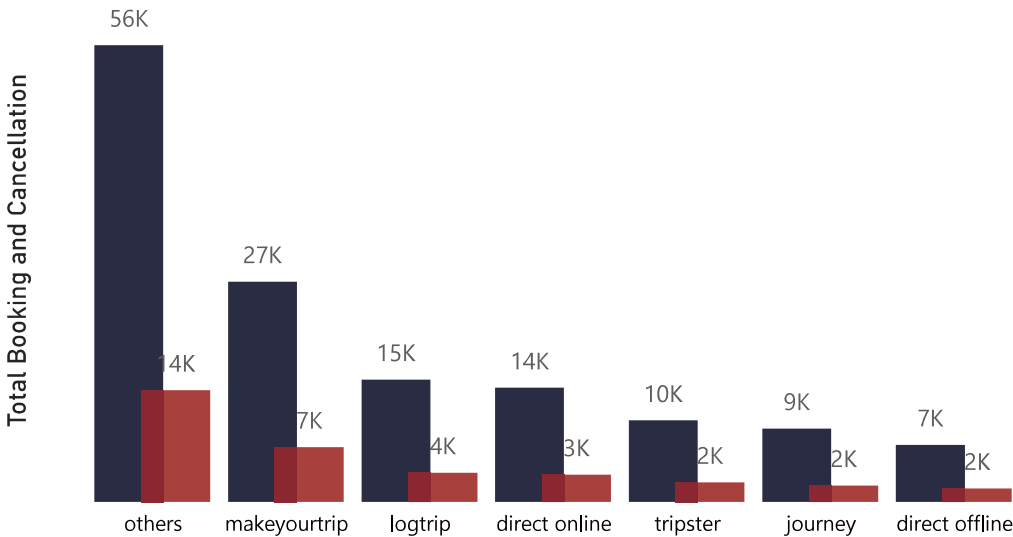
Atliq Palace

Atliq Seasons

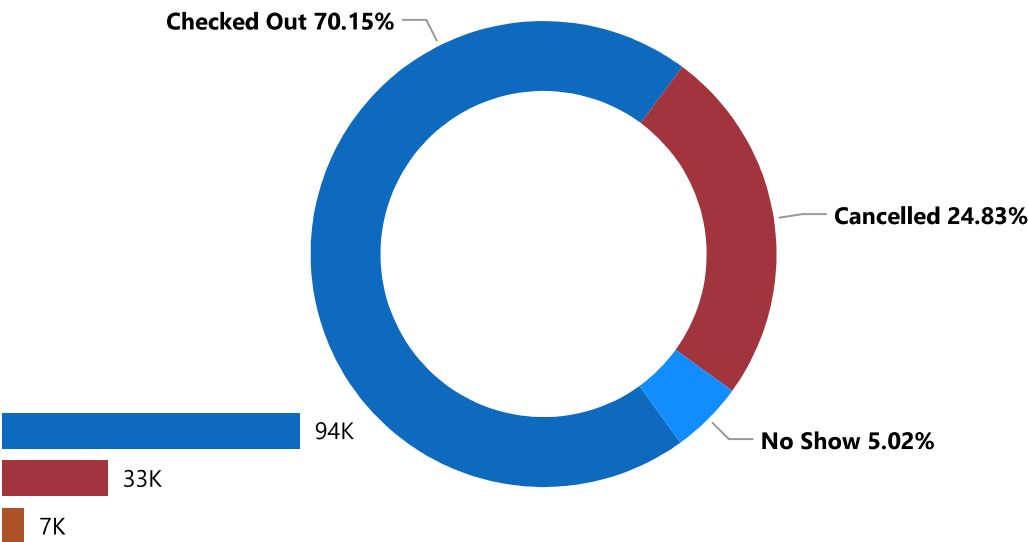
Clear Filters

Booking & Cancellation by platform

Total Booking Total Cancelled Bookings



Booking Status



Booking Insights

Performance Matrix

Executive Overview

57.87%  
Occupancy

24.76%  
Cancellation

5.01%  
No Show

Trends Over The Week

Week No.	Revenue	Total Booking	Occupancy %	Cancellation%	No Show %
19	141M	12K	57.87%	22.62%	4.93%
20	129M	11K	57.87%	22.95%	4.43%
21	125M	10K	57.87%	24.52%	5.30%
22	130M	11K	57.87%	22.92%	4.90%
23	124M	10K	57.87%	24.68%	4.75%
24	140M	12K	57.87%	23.54%	4.58%
25	130M	11K	57.87%	22.93%	4.58%
26	125M	10K	57.87%	24.38%	4.48%
27	138M	11K	57.87%	24.38%	4.94%
28	136M	11K	57.87%	24.06%	4.63%
29	125M	10K	57.87%	23.63%	4.79%
30	108M	9K	57.87%	23.98%	5.00%
31	84M	7K	57.87%	22.23%	4.89%
32	4M	1K	57.87%	6.30%	1.70%



~:Where Luxury Meets Legacy::~

Filters

Select Month

All

Select week

All

Select City

Bangalore

Delhi

Hyderabad

Mumbai

Room Class

Elite

Premium

Presidential

Standard

Clear Filters

1709M

Revenue

135K

Total Booking

94K

Total sold Out

Business Matrix Over The Week

Week No.	Revenue	Total Booking	Occupancy %	Cancellation %	AVG. Rating	ADR
+ 19	141M	11076	57.87%	22.62%	3.64	18.11K
+ 20	129M	10166	57.87%	22.95%	3.62	17.98K
+ 21	125M	9816	57.87%	24.52%	3.61	18.33K
+ 22	130M	10202	57.87%	22.92%	3.62	18.15K
+ 23	124M	9807	57.87%	24.68%	3.61	18.03K
+ 24	140M	11015	57.87%	23.54%	3.64	18.27K
+ 25	130M	10204	57.87%	22.93%	3.62	18.05K
+ 26	125M	9795	57.87%	24.38%	3.61	18.04K
+ 27	138M	10866	57.87%	24.38%	3.61	18.04K
+ 28	136M	10721	57.87%	24.06%	3.61	18.02K
+ 29	125M	9802	57.87%	23.63%	3.61	17.95K
+ 30	108M	8542	57.87%	23.98%	3.60	18.25K
+ 31	84M	6572	57.87%	22.23%	3.65	18.01K
+ 32	4M	290	57.87%	6.30%	3.65	18.39K

Booking Insights

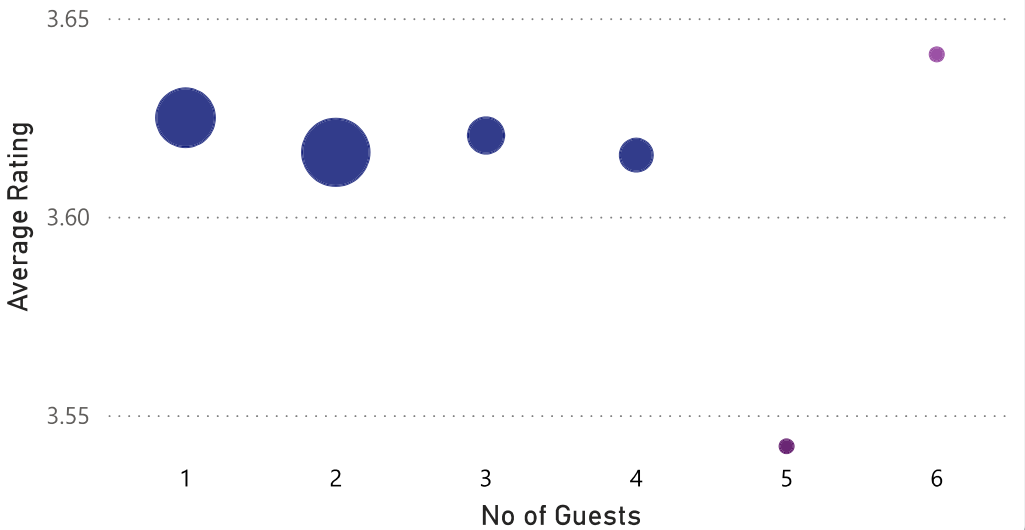
Performance Matrix

Executive Overview

Revenue (in Millions) Across Properties



Relation Between Guests & Rating





~:Where Luxury Meets Legacy::~

Booking Insights

Performance Matrix

Executive Overview

Filters

Select Month

All

Select week

All

Select City

Bangalore

Delhi

Hyderabad

Mumbai

Select Platform

All

Clear Filters

57.87%

Occupancy %

18.10K

ADR

24.76%

Cancellation Rate

1709M

Revenue

3.62

Average Rating

57.87%

Occupancy %

Hotel Performance Overview

Property Name

☐ Atliq Bay

☐ Atliq Blu

☐ Atliq City

☐ Atliq Exotica

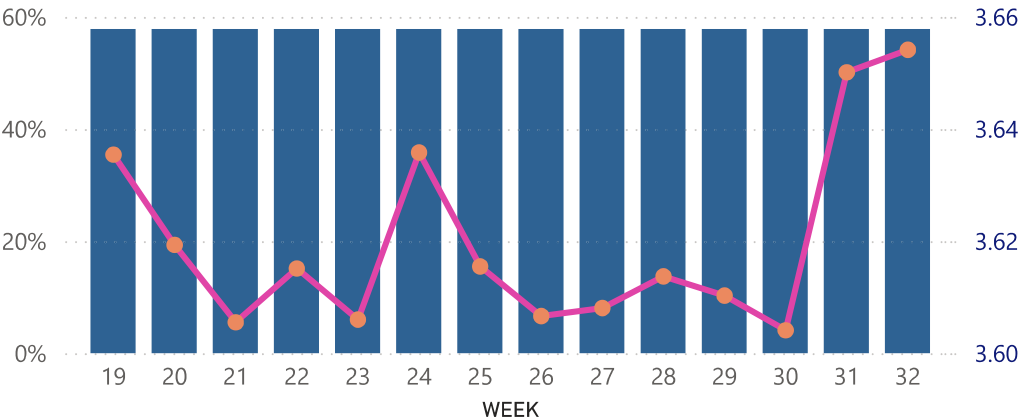
☐ Atliq Grands

☐ Atliq Palace

☐ Atliq Seasons

Room Category	Revenue	Average Rating	Total Booking	Cancellation %	No Show %	RevPAR	ADR	Occupancy %
Elite	560M	3.60	50K	24.71%	4.99%	6.52K	16.17K	57.61%
Premium	462M	3.59	31K	24.53%	4.88%	8.71K	21.55K	57.58%
Presidential	377M	3.69	16K	23.11%	4.71%	13.88K	33.21K	59.22%
Standard	310M	3.63	38K	24.44%	5.00%	4.66K	11.48K	57.88%

Weekly Occupancy and Average Rating by Guest



Room Class Distribution

