

Cucumber Report

17 Sep, 2021 12:11:37 PM

Start : Sep 17, 12:11:07.494 PM

End : Sep 17, 12:11:35.464 PM

Duration : 27.970 s

Features

Scenarios

Steps

PASSED - 0

FAILED - 1

SKIPPED - 0

PASSED - 0

FAILED - 1

SKIPPED - 0

PASSED - 2

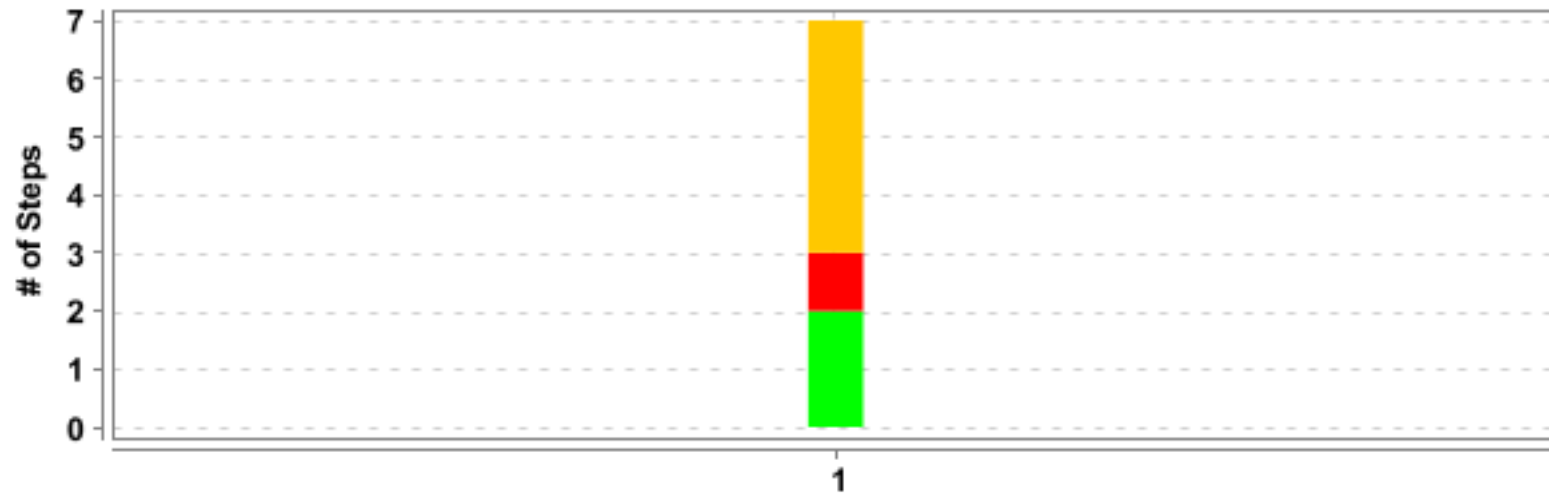
FAILED - 1

SKIPPED - 4







#	Feature Name	T	P	F	S	Duration
1	<u>Transferee - Add Expense Feature</u>	1	0	1	0	27.970 s

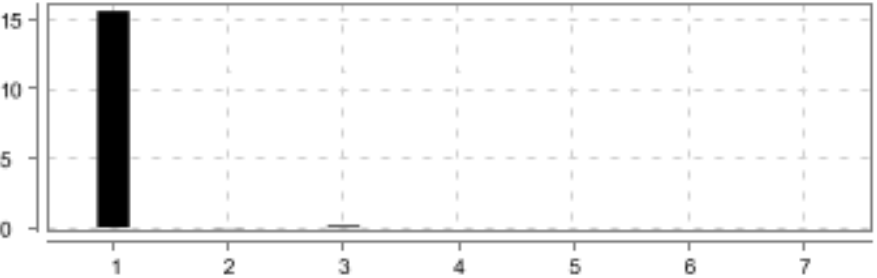



#	Feature Name	Scenario Name	T	P	F	S	Duration
1	<u>Transferee - Add Expense Feature</u>	<u>Validating Transferee User is able to Add an Expense through MobilityX application</u>	7	2	1	4	27.964 s

(F)- Transferee - Add Expense Feature

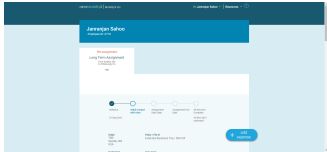
FAILED	DURATION - 27.970 s	Scenarios		Steps	
/ 12:11:07.494 PM // 12:11:35.464 PM /		Total - 1		Total - 7	
		Pass - 0		Pass - 2	
		Fail - 1		Fail - 1	
		Skip - 0		Skip - 4	

(S)- Validating Transferee User is able to Add an Expense through MobilityX application

FAILED	DURATION - 27.964 s		Steps Total - 7 Pass - 2 Fail - 1 Skip - 4	
/ 12:11:07.500 PM // 12:11:35.464 PM /				
Transferee - Add Expense Feature				

#	Step / Hook Details	Status	Duration
1	Given User is already logged into MobilityX application with following credentials	PASSED	15.579 s
	<div>janaranjan.sahoo@intsof.com relonetng1 Janranjan Sahoo</div>		
2	Given I am on "Mobility Journey Home page" of MobilityX application	PASSED	0.033 s
3	And I click on 'add expense' button to enter following details on 'Create a new Expense Form'	FAILED	0.148 s
	<div><div>Receipt Currency</div><div>Reimbursement Account</div><div>Indian Rupee</div><div>CHECK - USD (default)</div></div>		
	<div>java.lang.NullPointerException at com.pages.TransfereeAddExpensePage.enterReceiptCurrencyReimAccountDetails(TransfereeAddExpensePage.java:87) at com.stepDefinitions.AddExpenseSteps.i_click_on_button_to_enter_following_details_on(AddExpenseSteps.java:27) at ?.I click on 'add expense' button to enter following details on 'Create a new Expense Form'(file:///C:/Users/Pritam/eclipse-workspace/AiresAutomationAssign1/src/test/java/com/features/AddExpense.feature:13) * Not displayable characters are replaced by '?'. </div>		
4	And I click on 'Continue' button to enter following information in Expense Form	SKIPPED	0.001 s
	<div><div>Expense Report Name</div><div>Check here to mail receipts*</div><div>Expense Category</div><div>Start Date</div><div>End Date</div><div>Gsa rate</div><div>NumberOfDependentTr*</div><div>*</div></div>		
	<div><div>TestReport001</div><div>Yes</div><div>Lump sum payment</div><div>14 Sep 2021</div><div>15 Sep 2021</div><div>123</div><div>1</div><div></div></div> <div>* The data cell text(s) and extra column(s) have been cropped to fit in the available space.</div>		

* The data cell text(s) and extra column(s) have been cropped to fit in the available space.

#	Step / Hook Details	Status	Duration
5	And I click on 'Continue to itemization' button to navigate to Itemize expenses page	SKIPPED	0.001 s
6	When I click on 'Review and Submit expense form' button on "Itemize expenses page"	SKIPPED	0.002 s
7	Then I should be navigated to Review expense form displaying submission success message	SKIPPED	0.001 s
	AFTER - Hooks.ApplicationHooks.tearDown(io.cucumber.java.Scenario)	PASSED	0.232 s
	Validating_Transferee_User_is_able_to_Add_an_Expense_through_MobilityX_application		
			

(Step) AFTER - Hooks.ApplicationHooks.
tearDown(io.cucumber.java.Scenario)

(S) Validating Transferee User is able to
Add an Expense through MobilityX
application

(F) Transferee - Add Expense Feature

The screenshot displays the airesMobilityX application interface. At the top, the header shows 'airesMobilityX | MobilityX Inc.' and a user profile for 'Hi, Janranjan Sahoo' with a 'Resources' link and a help icon. Below the header, a blue banner identifies the user as 'Janranjan Sahoo' with 'Employee ID: 6718'. The main content area is titled 'Pre-assignment' and 'Long Term Assignment' for a trip 'from Seattle, WA to Pittsburgh, PA' with a 'TBD' status. A progress bar shows five steps: 'Initiation' (completed), 'Initial Contact with Aires' (current step), 'Assignment Start Date', 'Assignment End Date', and 'All Services Complete' (estimated 30-Nov-2021). Below the progress bar, the 'Origin' is listed as 'TBD Seattle, WA USA' and the 'Policy / File ID' is 'Extended Business Trip / 584135'. A blue button with a plus sign and the text 'add expense' is visible in the bottom right corner.