

The background of the entire page is a photograph of a wooden Tic Tac Toe board. The board is made of dark wood and has a large 'X' drawn on it with black paint. A hand is visible in the center, reaching in to place a piece. The text 'Tic Tac Toe Ultimate : Guide Book' is overlaid in red, bold, sans-serif font.

# Tic Tac Toe Ultimate : Guide Book

H.D.M.Perera

18/ASP/163

# User Manual

## 1.How to open the game :

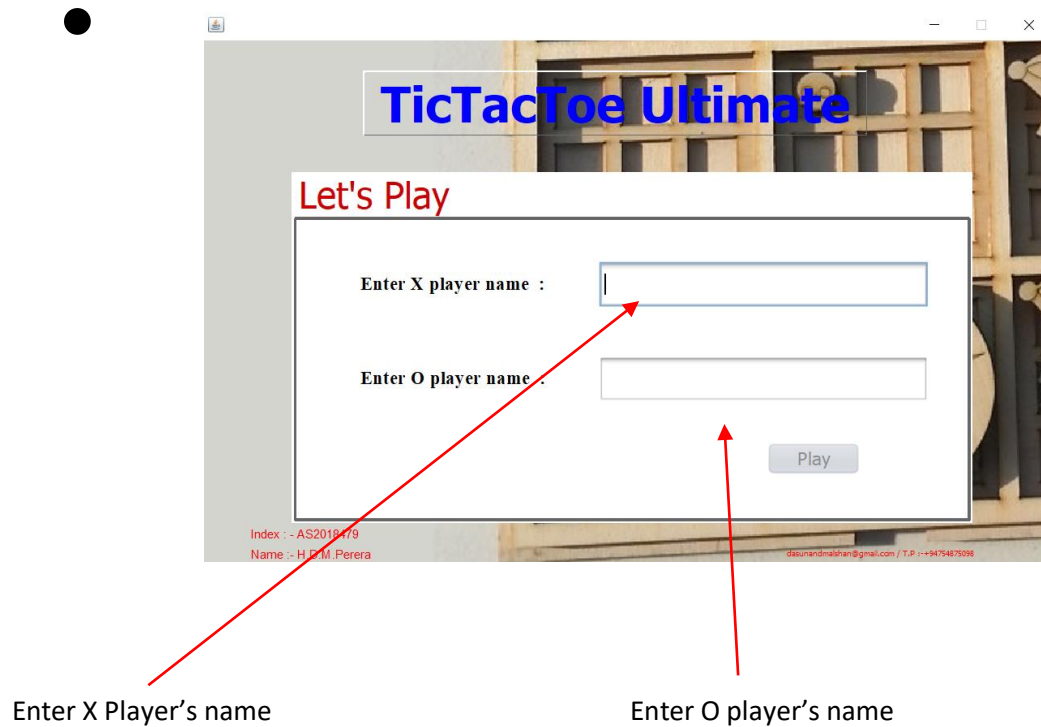
- Open the Tic\_Tac\_Toe\_Ultimate\_Game.jar in the Tic\_Tac\_Toe\_Ultimate\_Game\dist
- Then Open like this interface



click For new game

click for continue

## 2. Enter the player's names :



- After click play button.
- Now you were going to this interfase.



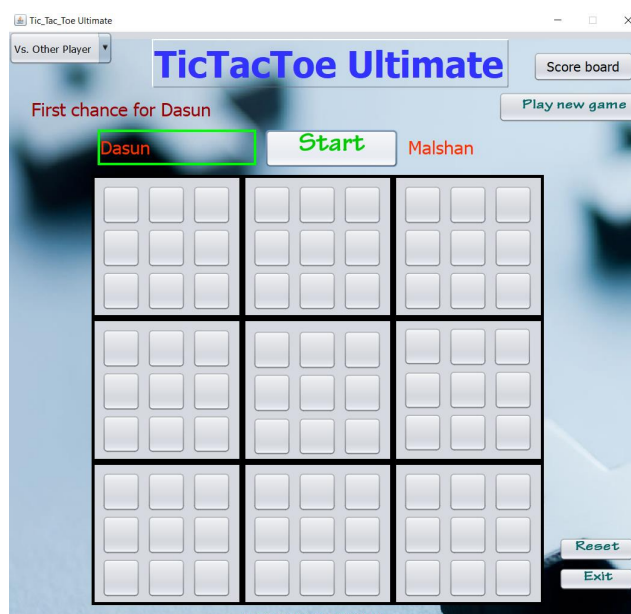


### 3. Play game and game rules :

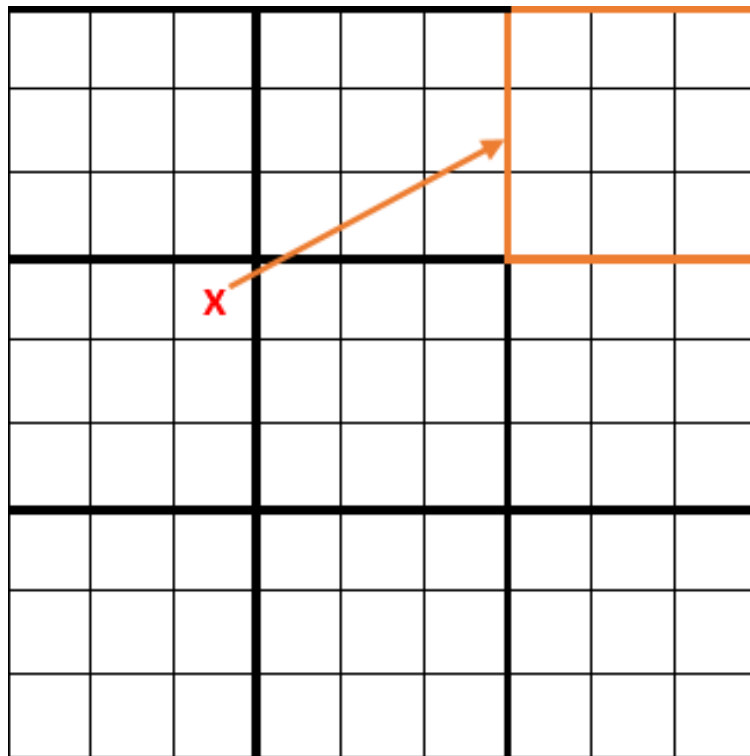


- Now click the start button.
- Then player's names will be enter like this.

•

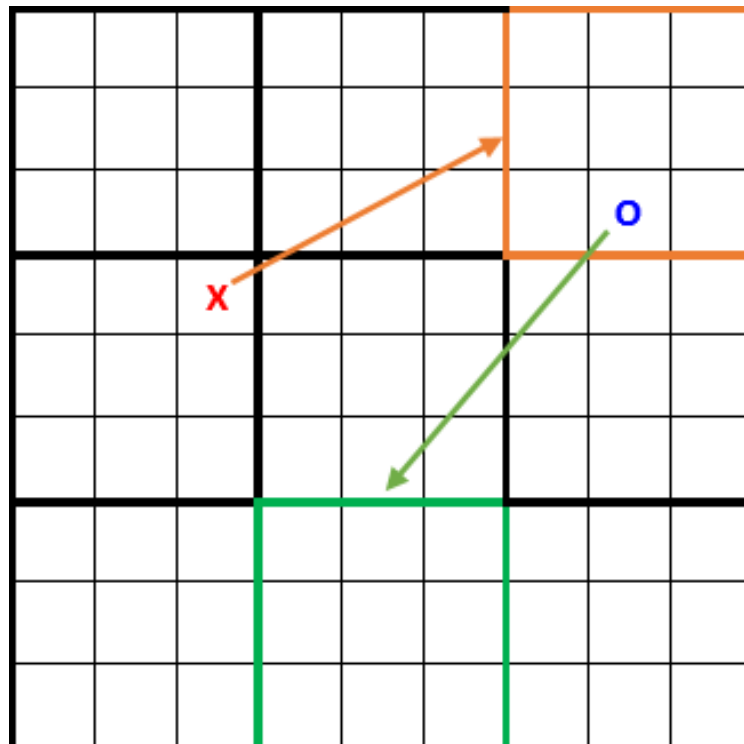


- The game starts with X playing wherever they want in any of the 81 empty spots.
- This move 'sends' their opponent to its relative location. For example, if X played in the top right square of their local board, then O needs to play next in the local board at the top right of the global board, as shown in Figure 1.
- Figure 1:



- O can then play in any one of the nine available squares in that local board (with the orange border in Figure 1), each move sending X to a different local board. For example, if O marks the bottom middle square then X has to be marked in the bottom-middle local board as shown in Figure 2.

- Figure 2:



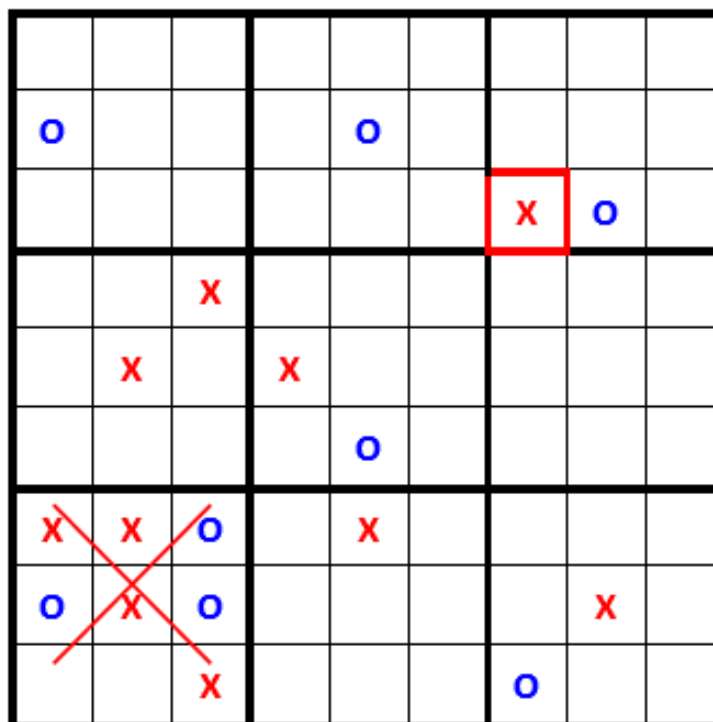
- If a move is played so that it is to win a local board by the rules of standard TicTacToe, then the entire local board is marked as a victory for the player in the global board as shown in Figure 3.

- Figure 3 :

o				o				
							o	
		x						
	x		x					
				o				
x	x	o		x				
o	x	o					x	
		x				o		

- Once a local board is won by a player, or it is filled completely, no more moves may be played in that board. If a player is sent to such a board, then that player may play on any other local board. See such a case in Figure 4.

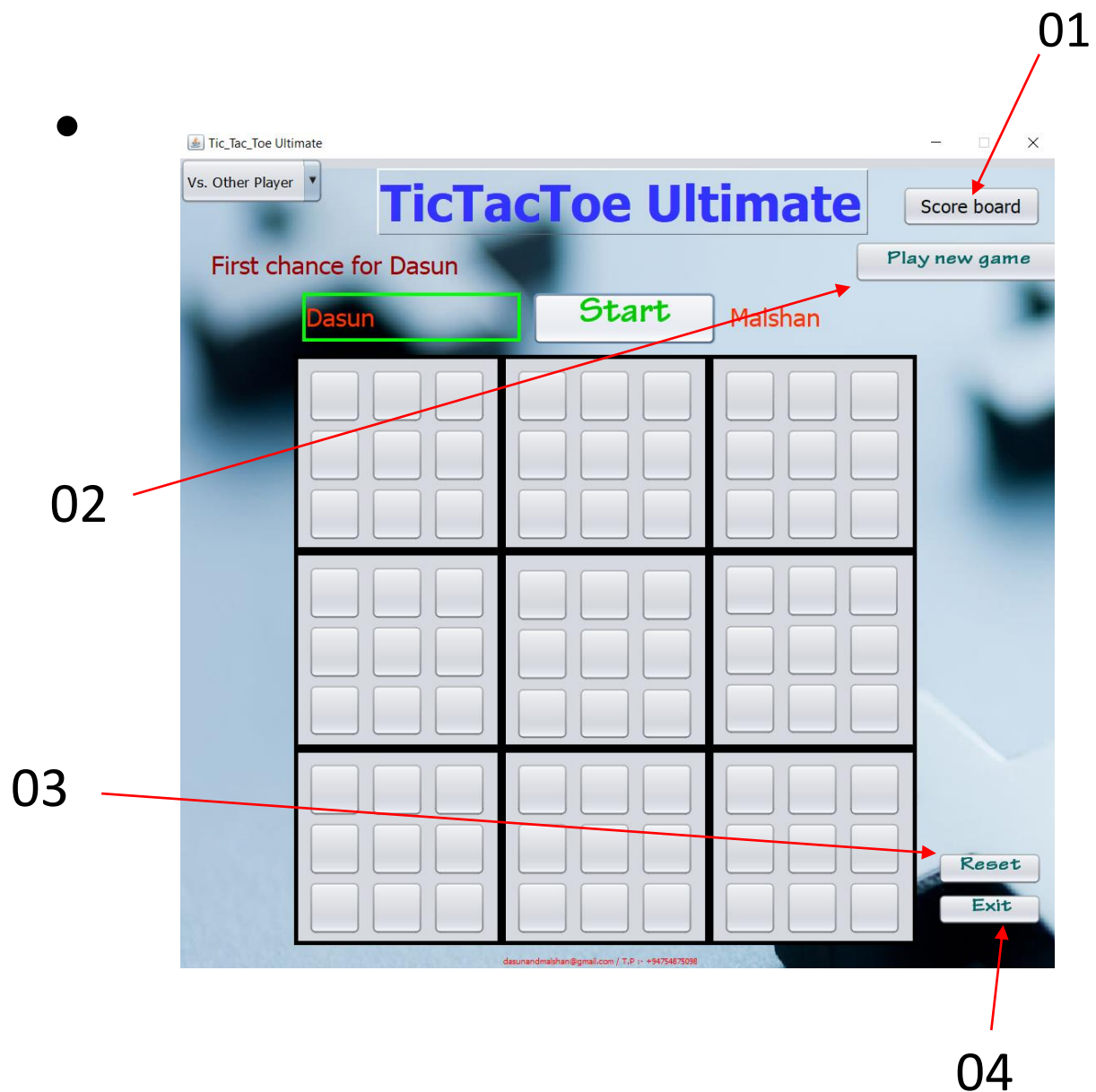
- Figure 4:





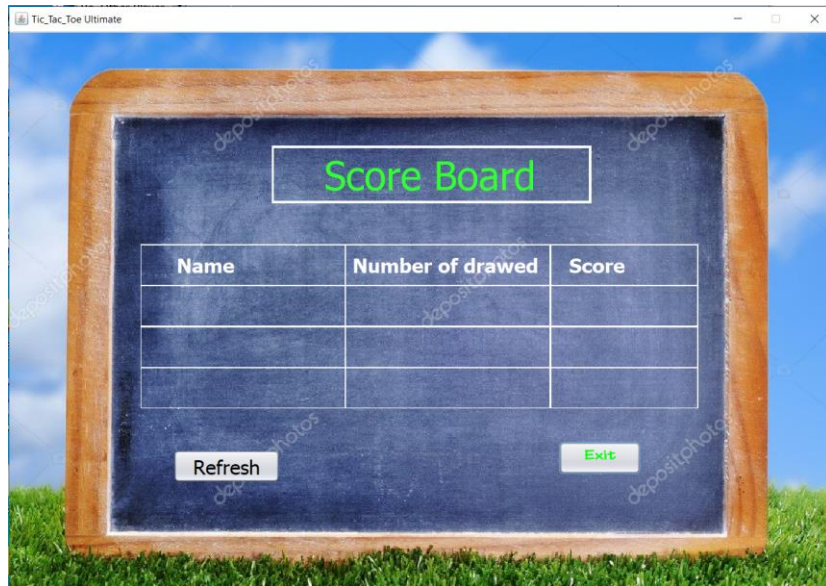
- Game play ends when either a player wins the global board, or there are no legal moves remaining, in which case the game is a draw.

#### 4.Game board option :



## 01.Score board button

- To find score,X and O players.
- 



## Scoring scheme

Description	Marks
Any move	-5 per move
Wining a local board	100 per board
Wining the global board	700

## 02.Play new game button

- For play new game for new players.

## 03.Reset button

- Reset score board for play again.

## 04.Exit button

- Game saved and exit.

**Thank You!**