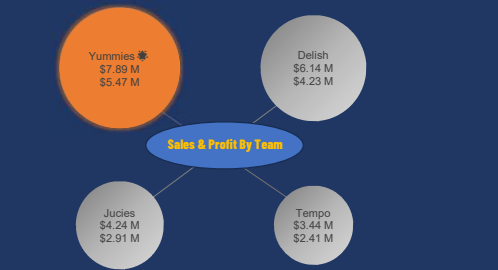
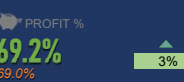
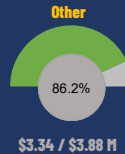
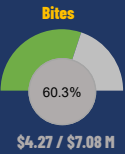
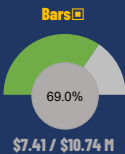


Chocolate Sales



LAST 28 DAYS

Sales Person	Amount	Profit	Profit %	Sales
Karlen McCaffrey	\$9,63,956	\$6,69,657	69.5%	100%
Gunar Cockshoot	\$9,13,325	\$6,40,549	70.1%	100%
Rafaelita Blaksland	\$9,03,616	\$6,46,553	71.6%	100%
Dennison Crosswaite	\$8,90,708	\$5,97,186	67.0%	100%
Kelci Walkden	\$8,89,602	\$5,92,612	66.6%	100%
Barr Faughny	\$8,86,375	\$6,09,887	68.8%	100%
Van Tuxwell	\$8,63,079	\$6,26,823	72.6%	100%
Marney O'Brien	\$7,97,629	\$5,46,390	68.5%	100%
Husein Augar	\$7,79,044	\$5,44,768	69.9%	100%



LAST 28 DAYS

Product	Sales	Boxes	Shipments	Profit %	Boxes
Orange Choco	\$9,46,099	96,847	175	10%	100%
Baker's Choco Chips	\$9,32,491	75,226	173	51%	100%
Fruit & Nut Bars	\$9,43,551	74,319	172	87%	100%
85% Dark Bars	\$10,15,994	66,004	174	95%	100%
Smooth Sliky Salty	\$9,90,794	61,790	170	69%	100%
99% Dark & Pure	\$10,89,312	60,878	179	74%	100%
Raspberry Choco	\$10,05,046	55,688	173	66%	100%
Almond Choco	\$9,95,050	52,337	168	30%	100%
Mint Chip Choco	\$8,89,056	50,948	168	87%	100%
Caramel Stuffed Bars	\$9,94,021	48,730	175	96%	100%
Milk Bars	\$9,42,921	37,635	170	93%	100%
White Choc	\$9,79,188	87,237	177	98%	100%
50% Dark Bites	\$10,30,323	86,978	170	76%	100%
70% Dark Bites	\$9,38,049	82,174	163	28%	100%
Eclairs	\$9,92,271	64,557	170	82%	100%
Choco Coated Almonds	\$10,75,109	59,624	172	36%	100%
Spicy Special Slims	\$10,29,490	58,052	171	48%	100%
Peanut Butter Cubes	\$9,87,525	50,674	176	76%	100%
Drinking Coco	\$9,02,384	50,098	167	86%	100%
Organic Choco Syrup	\$10,47,011	45,761	178	92%	100%
After Nines	\$10,27,054	39,893	175	75%	100%
Manuka Honey Choco	\$9,48,983	39,124	175	67%	100%

Sort by: Profit %

Pick a team : Yummies Sort by: Amount

Sort by: Boxes Profit Indicator: ON