

# Wireframe 1: Login Page

1.0: User story 1.  
Assumes use of  
Google Security.  
Page flow may  
be different. App  
will authorize the  
user to the  
specific state  
they have  
permissions to  
post.

## America the Indivisible FB Broadcast App

1.0

Gmail address

Password

Login

Cancel

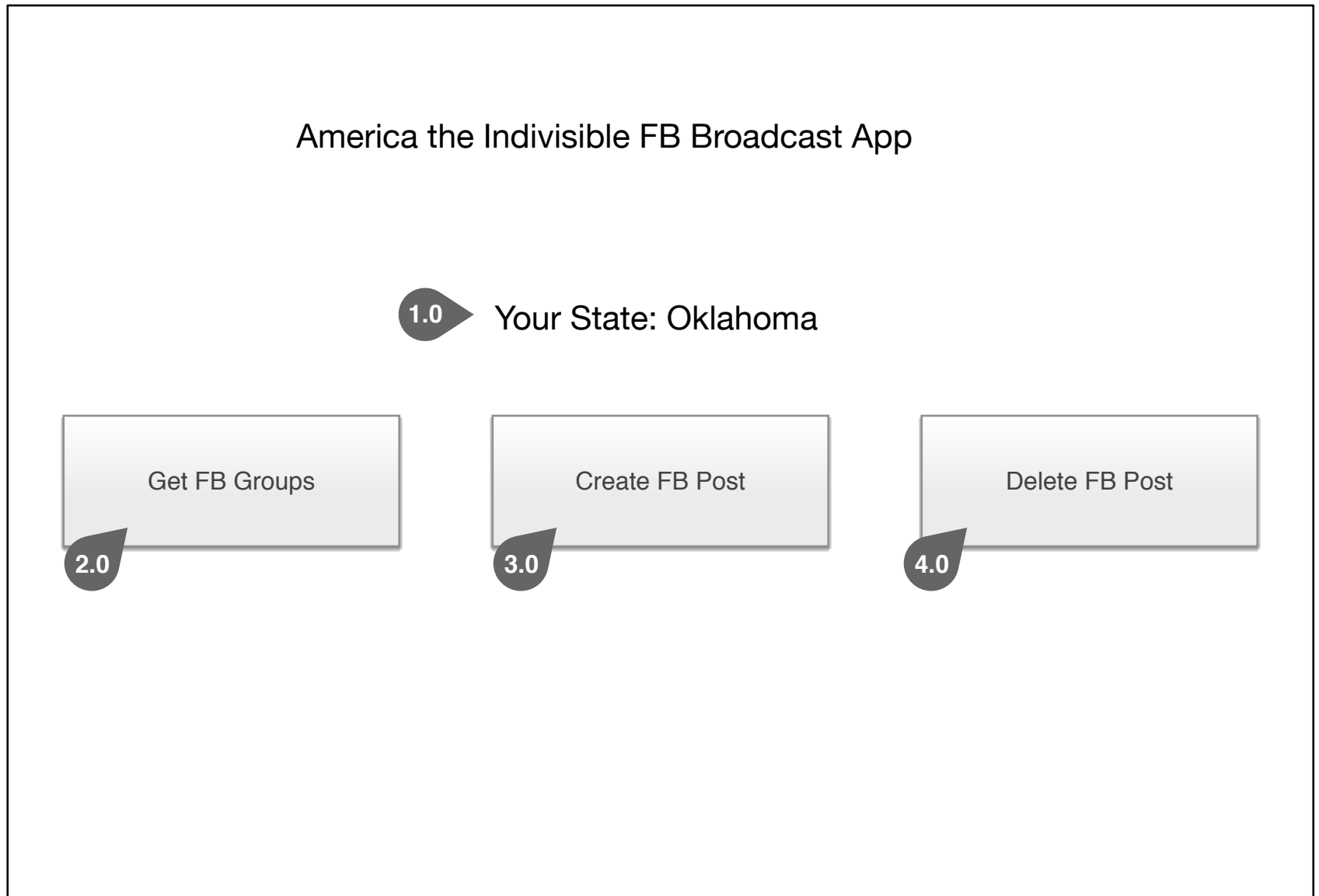
## Wireframe 2: Select Action

1.0: User has logged in and been assigned to their state

2.0: User story 3 - triggers FB scrape from site; leads to wireframe 3

3.0: User story 6 - to FB post page, wireframe 4

4.0: User story 8 - to FB post deletion page, wireframe 5



## Wireframe 3: FB Group Info access

America the Indivisible FB Broadcast App

1.0

Selected state: Oklahoma

2.0

[Download CSV file of groups](#)

1.0: State  
selected on  
previous page

2.0: Link to d/l a  
CSV file with  
group  
information  
including group  
name, FB group  
name and  
contact email;  
user story 3

## Wireframe 4: Post to FB

1.0: Text message to post goes here. TO Discuss: limits to size  
TO discuss: should we incorporate images here as well

2.0: Posts to groups in selected state

User story 6

### America the Indivisible FB Broadcast App

Selected state: Oklahoma

Type message to FB here....

Post

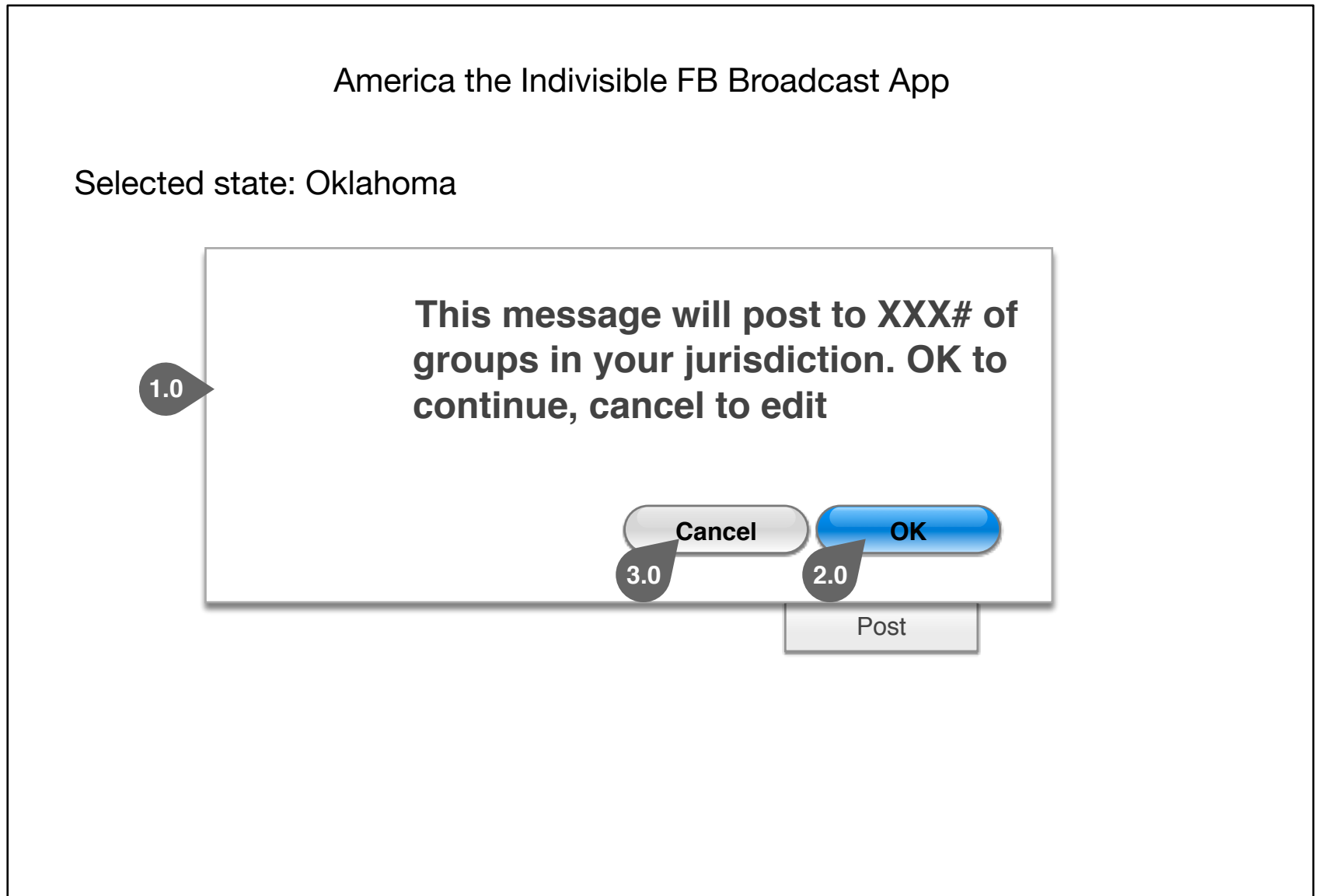
## Wireframe 4a: Post to FB

1.0: Notification of intent to post. Includes number of groups included in this post. We should be able to tabulate based on active groups in the db.

2.0: Posts to groups in selected state

3.0 Returns user to edit screen

User story 6

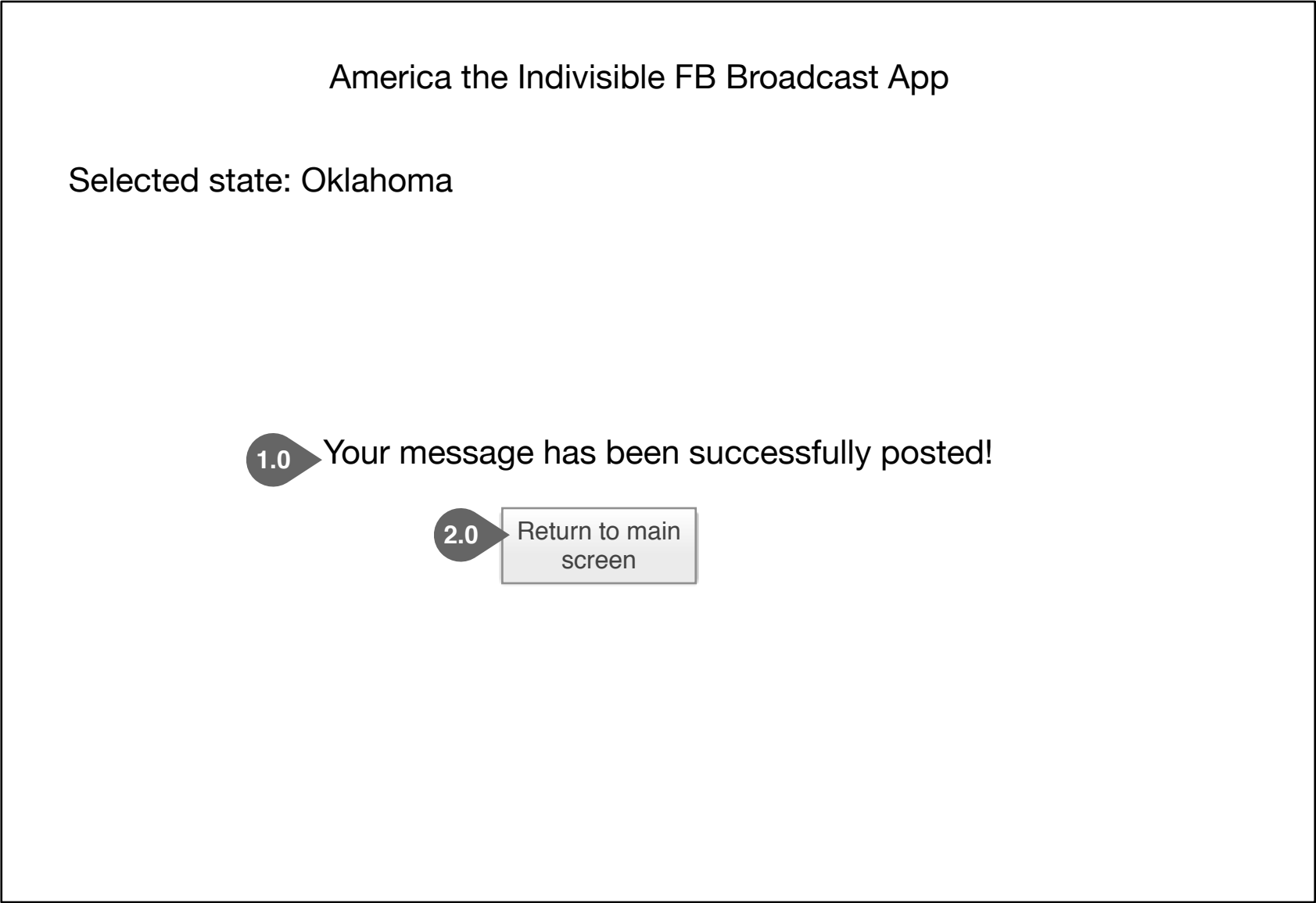


# Wireframe 4b: Success message

1.0: If FB post is successful this message will appear.  
Assumes successful posting to all groups.

2.0: Takes use back to main screen (WF2)

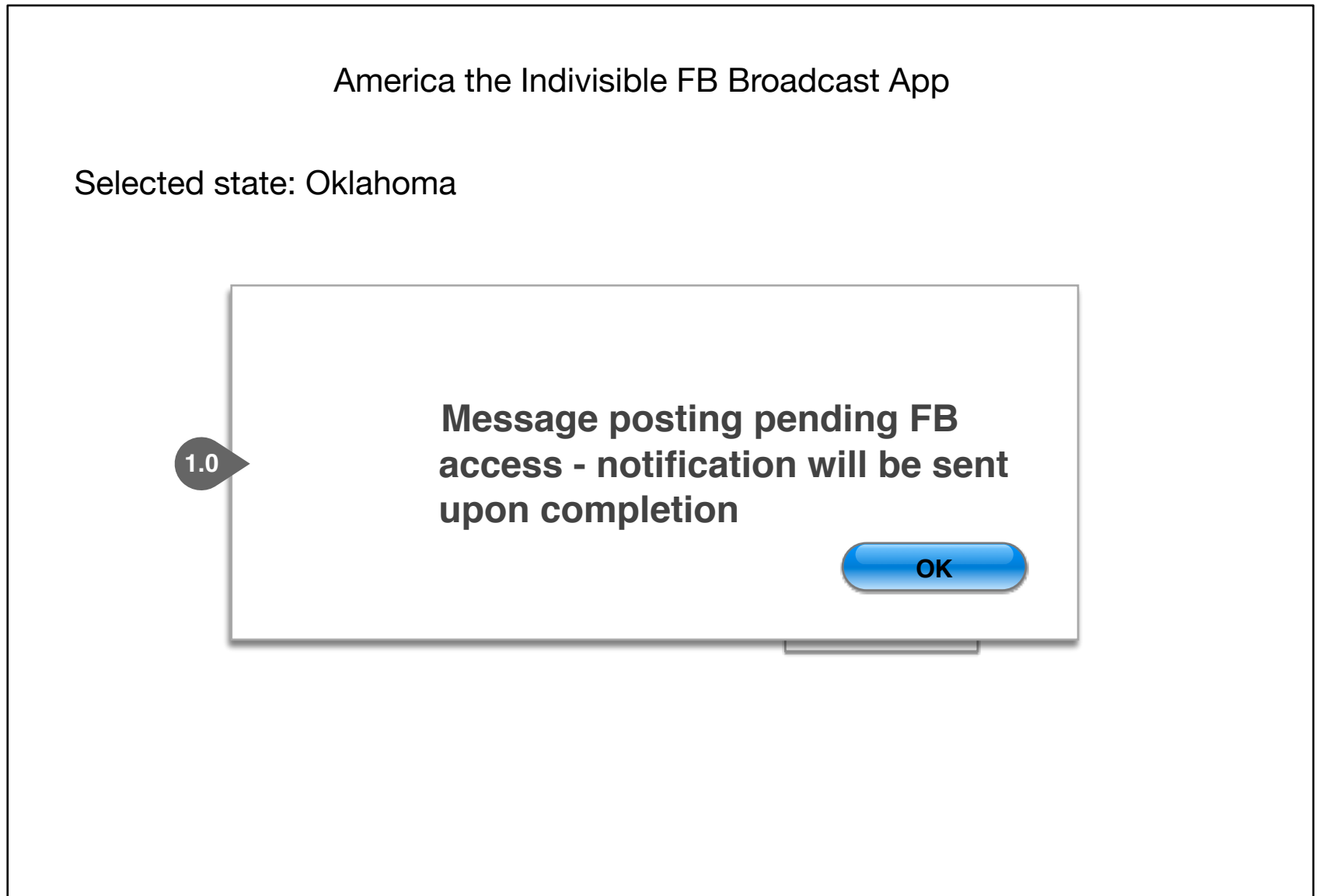
User story 6



## Wireframe 4c: Error message - throttling

1.0: If FB post fails due to throttling this message will appear.

User story 6



Wireframe 4d: Error message - post did not make it to all groups

- 1.0: If post only makes it to a subset of the listed groups
  - 2.0: Listing of specific groups included in this post
  - 3.0: Status of post to that group. Assumes we can get this level of granularity from FB API (it looks like we can).
  - 4.0: Returns user to main selection screen (WF2)
- User story 6

America the Indivisible FB Broadcast App

Selected state: Oklahoma

1.0

Error: The following groups did not receive the message. We will retry and notify if successful

	Group	Status
	Group name 1....	Success
	Group name 2....	Pending

2.0

3.0

Return to main screen

4.0



# Wireframe 5: FB Post Deletion

1.0: Assumes that the user can delete more than one post at a time; otherwise this switches to a radio button

2.0: Button becomes active upon selection of at least one post by user

User story 8

America the Indivisible FB Broadcast App

Selected state: Oklahoma

	Post	Date
<input type="checkbox"/>	Post 1....	05/01/17
<input type="checkbox"/>	Post 2...	05/08/17
<input type="checkbox"/>	Post 3...	05/25/17
<input type="checkbox"/>	Post 4...	05/28/17

Delete

Return to main screen

Wireframe 5a: FB Post Deletion

1.0: If post is deleted successfully this message appears

2.0: List should refresh to remove the deleted posts from the list

User story 8

America the Indivisible FB Broadcast App

Selected state: Oklahoma

1.0

Post successfully deleted

	Post	Date
<input type="checkbox"/>	Post 1....	05/01/17
<input type="checkbox"/>	Post 2...	05/08/17
<input type="checkbox"/>	Post 3...	05/25/17
<input type="checkbox"/>	Post 4...	05/28/17

2.0

Delete

Return to main screen

Wireframe 5b: FB Post Deletion

1.0: If there is an error this message will appear.

User story 8

America the Indivisible FB Broadcast App

Selected state: Oklahoma

1.0 Error deleting - try again later!

	Post	Date
<input type="checkbox"/>	Post 1....	05/01/17
<input type="checkbox"/>	Post 2...	05/08/17
<input type="checkbox"/>	Post 3...	05/25/17
<input type="checkbox"/>	Post 4...	05/28/17

Delete

Return to main screen