

Sales

1.80M

Profits

200.58K

Total Orders

3609

Total No. of
Customers

788

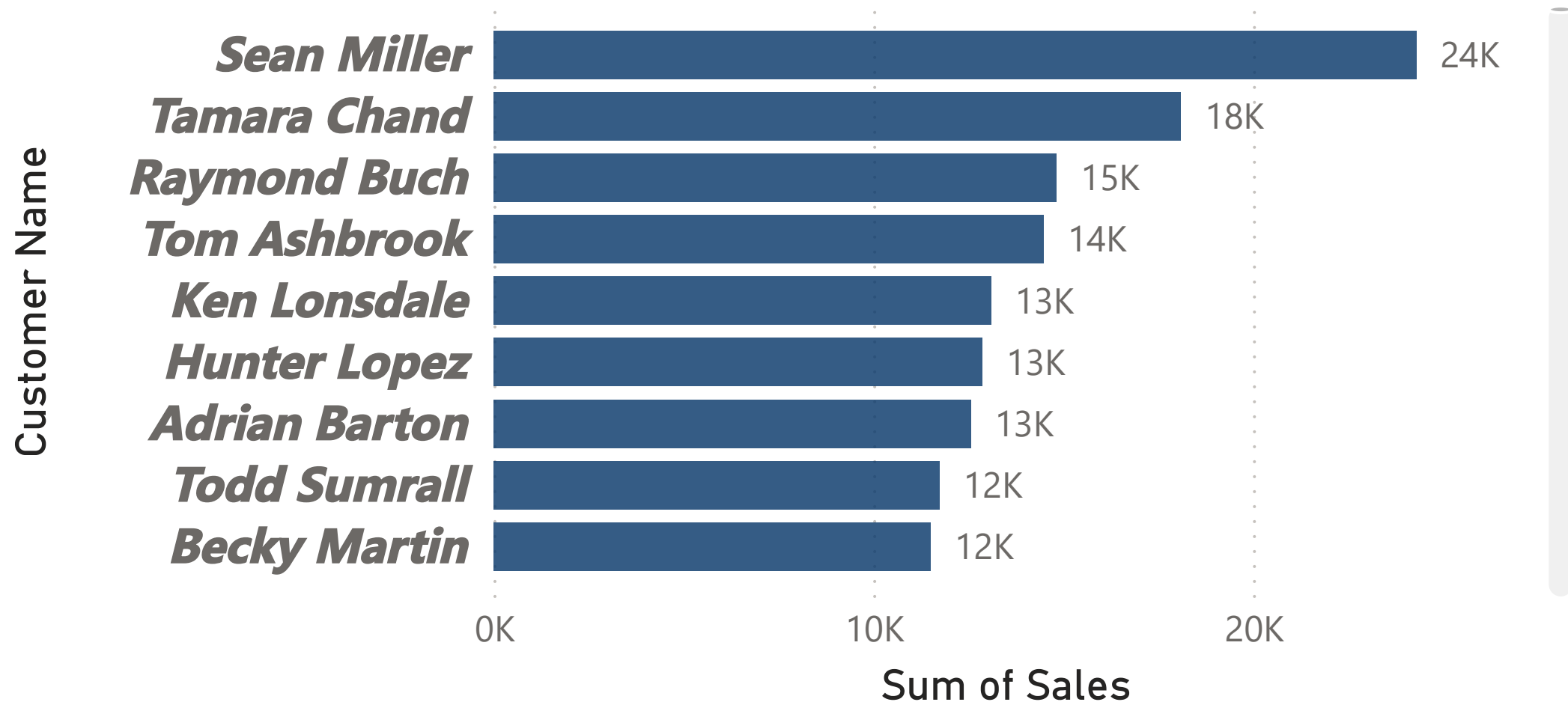
Customer Name

All

Year

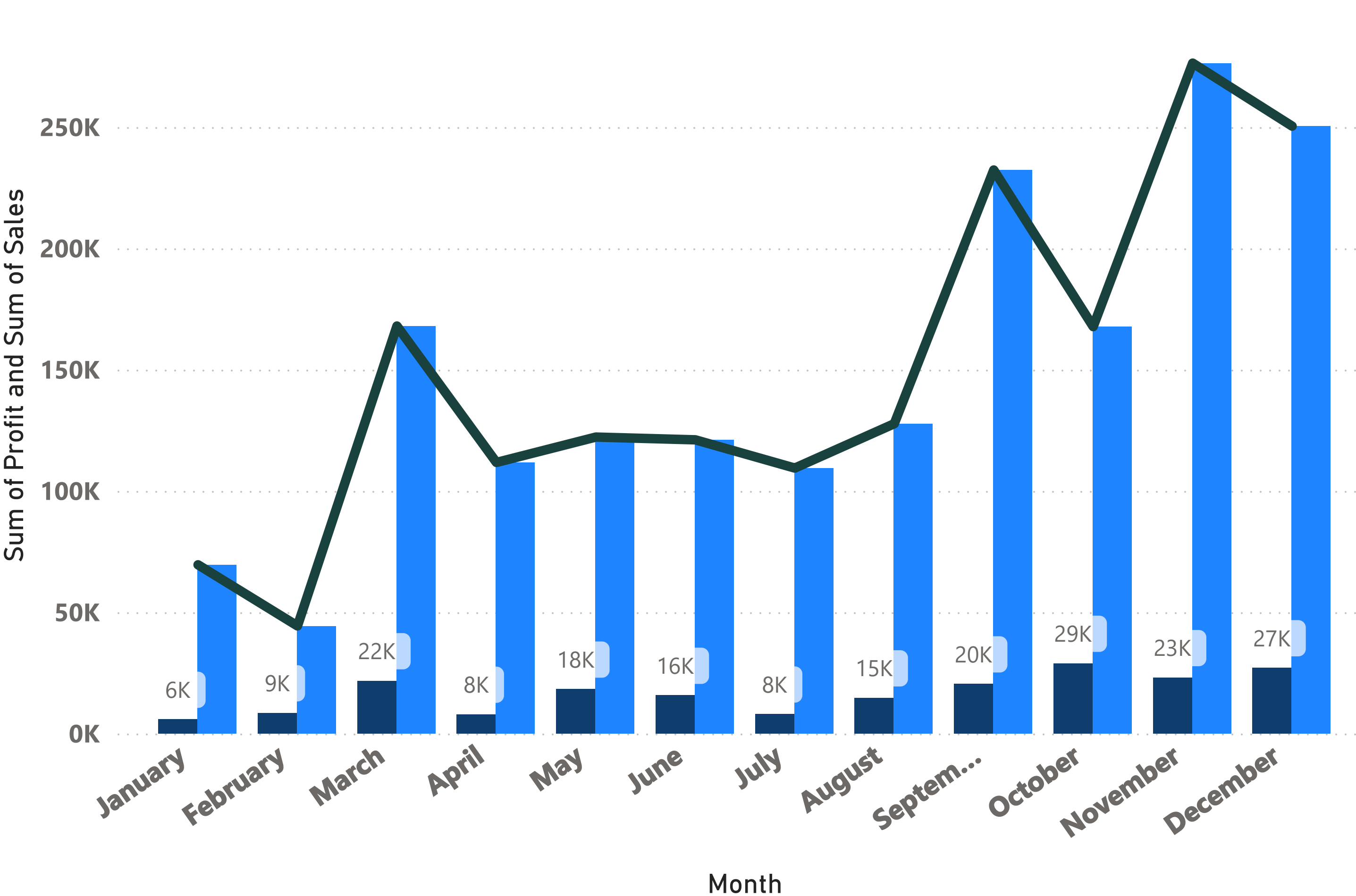
All

Sum of Sales by Customer Name

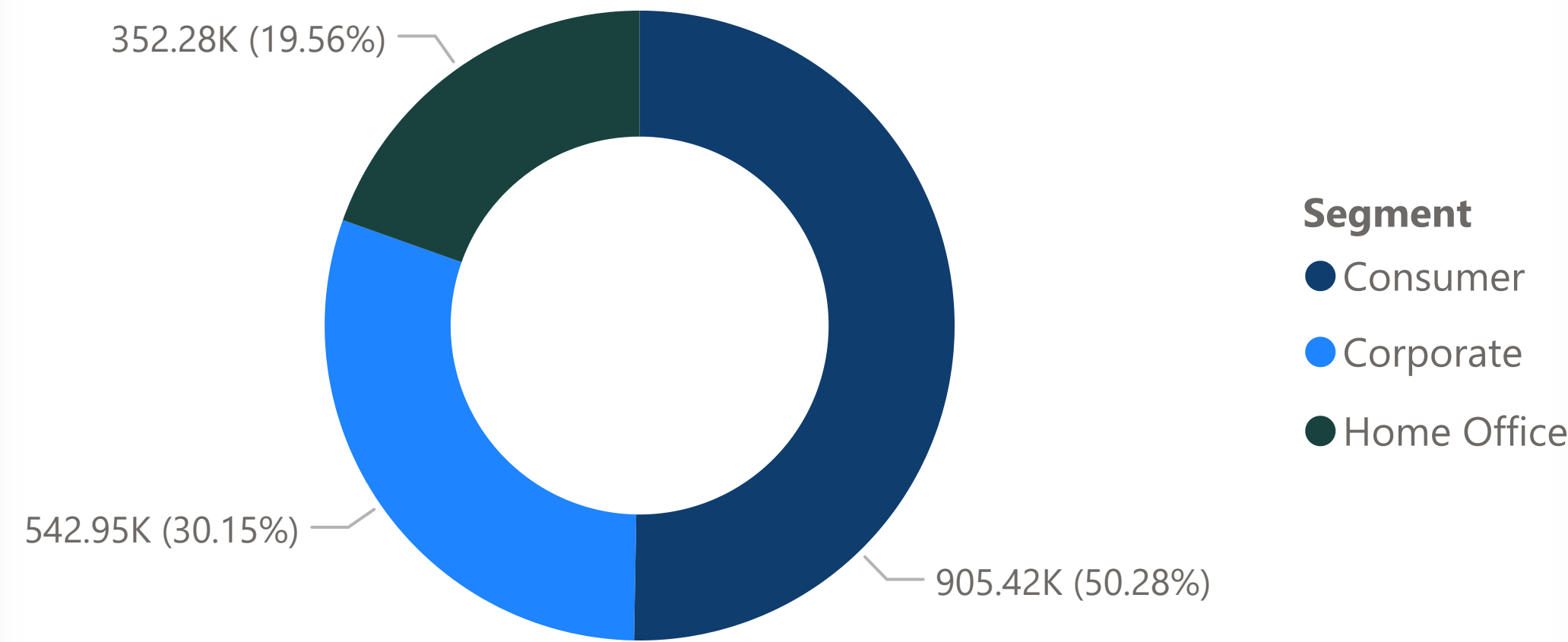


Sum of Profit, Sum of Sales and Sum of Sales by Month

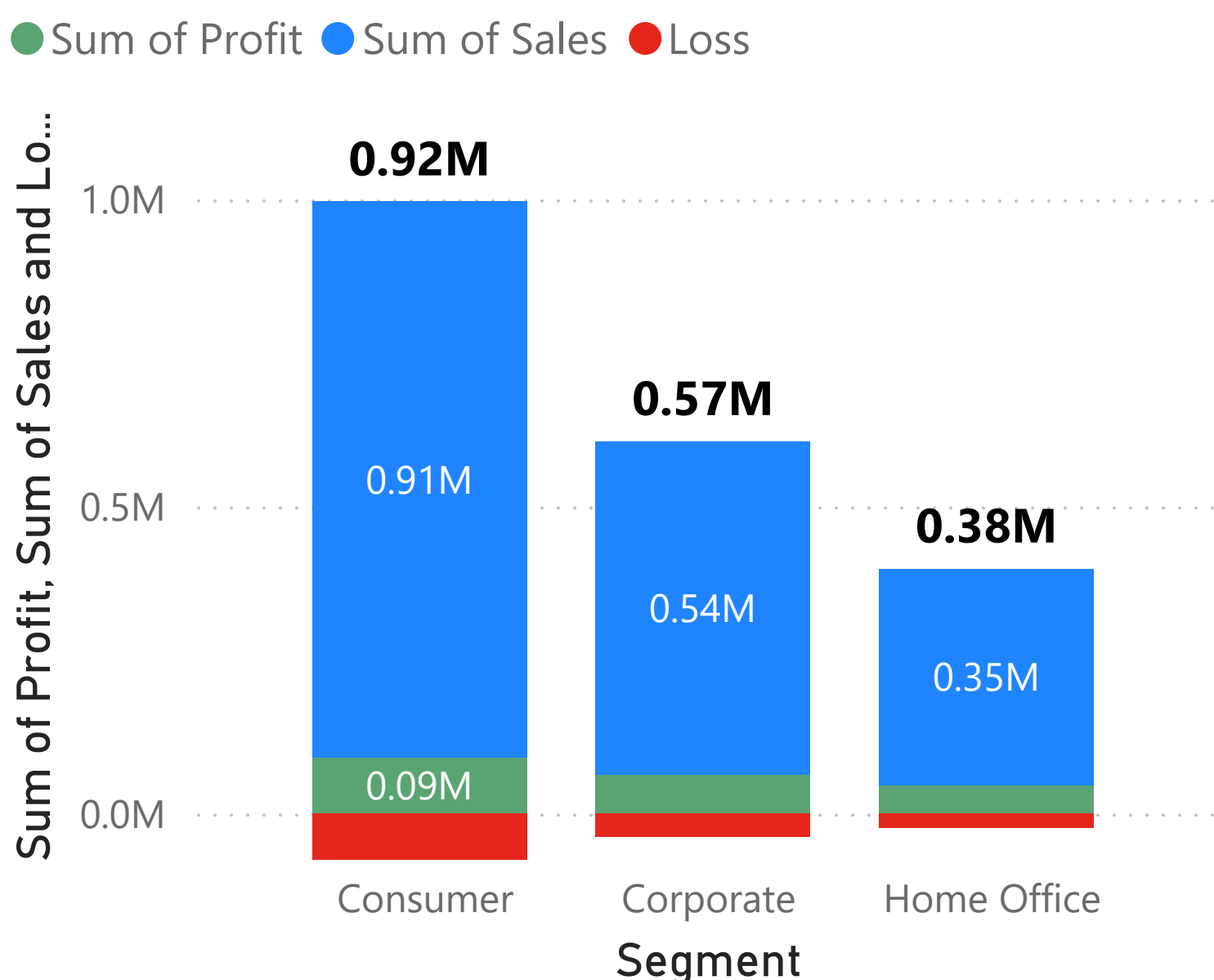
Sum of Profit Sum of Sales Sum of Sales



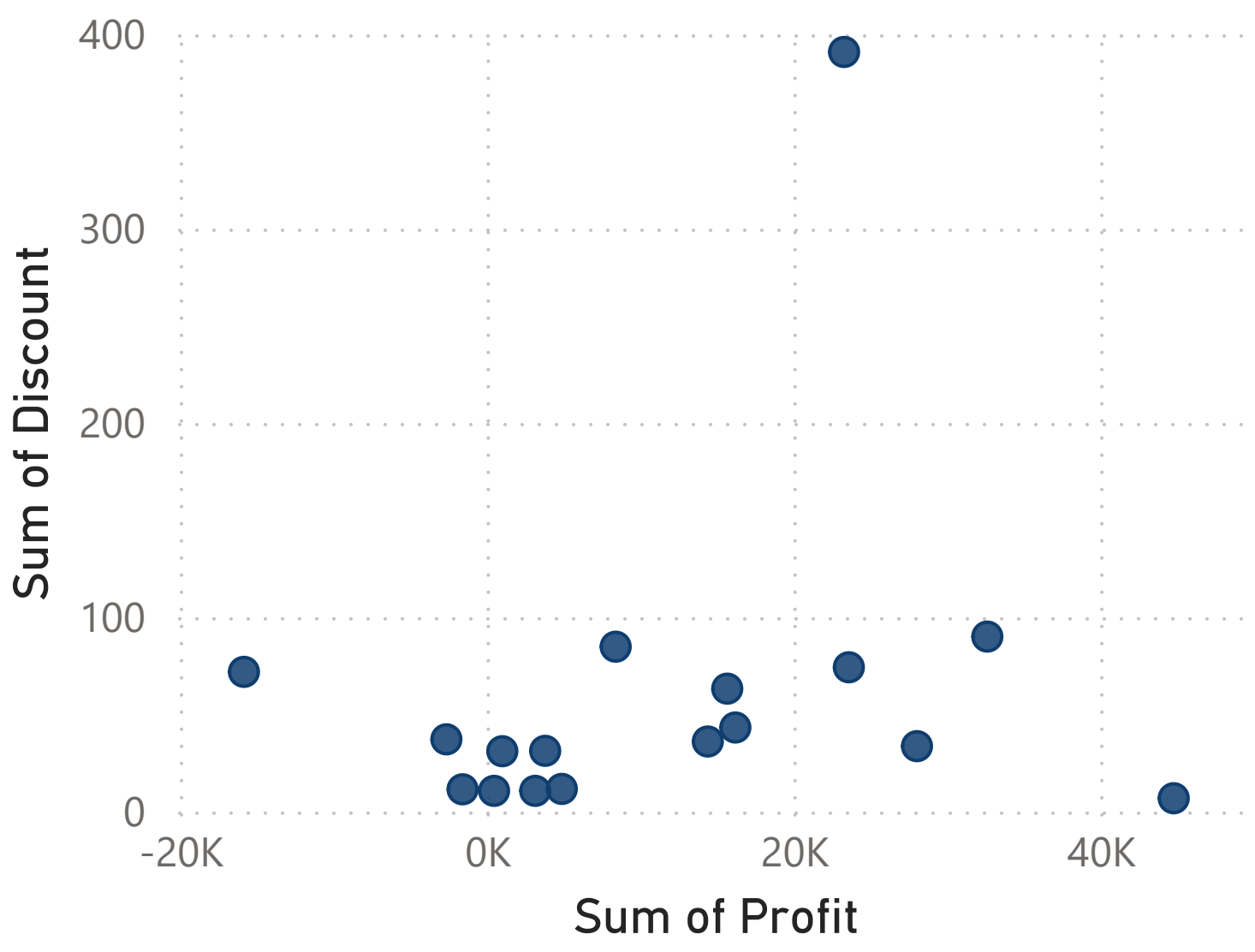
Sum of Sales by Segment



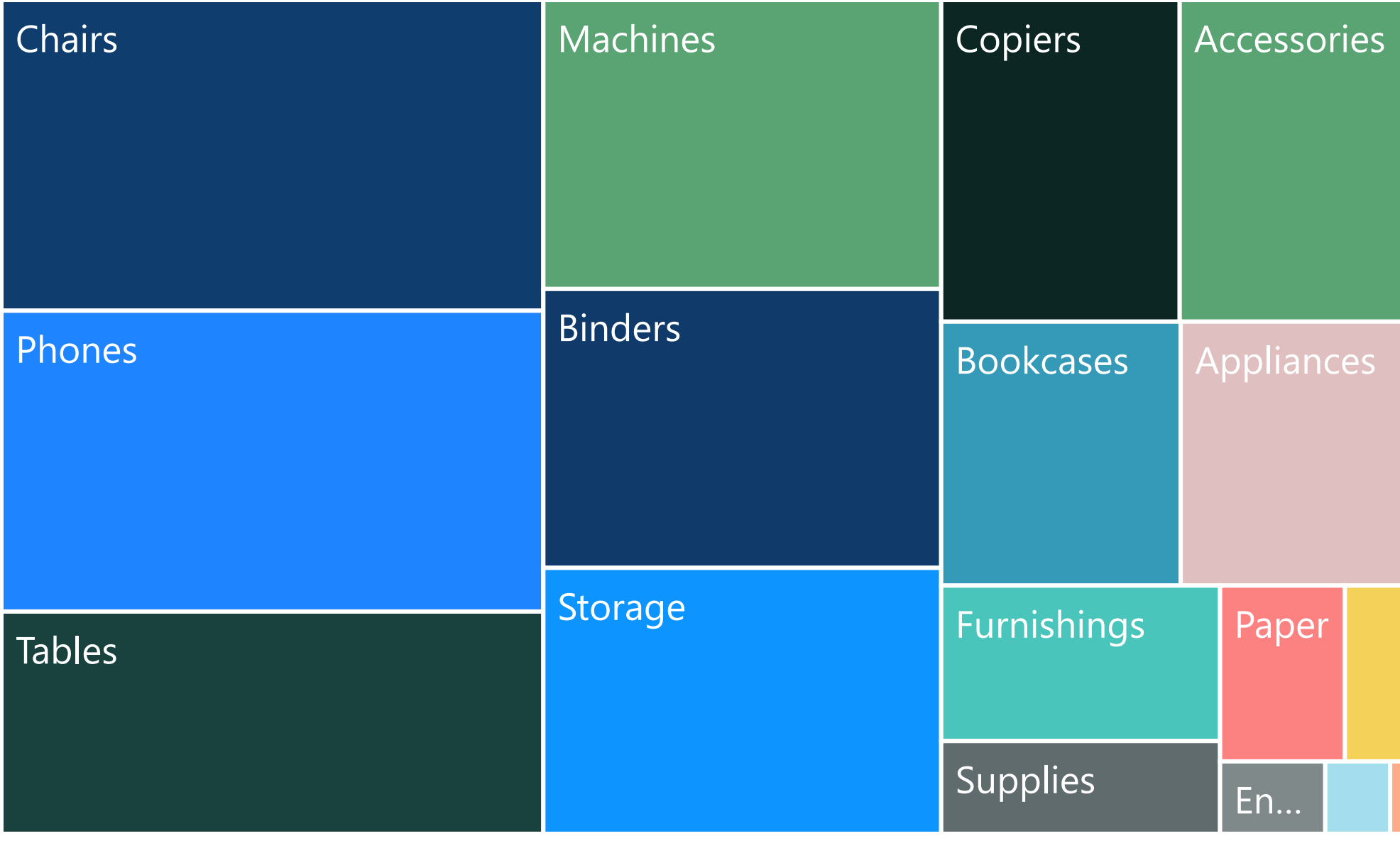
Sum of Profit, Sum of Sales and Loss by Segment



Sum of Profit and Sum of Discount by Sub-Category



Sum of Sales by Sub-Category



Product Name	Category	Sub-Category	Sum of Sales	Sum of Profit	Sum of Quantity	Sum of Discount
Canon imageCLASS 2200 Advanced Copier	Technology	Copiers	61,599.83	25,199.94	20	0.60
Fellowes PB500 Electric Punch Plastic Comb Binding Machine with Manual Bind	Office Supplies	Binders	27,453.38	7,753.04	31	2.40
Cisco TelePresence System EX90 Videoconferencing Unit	Technology	Machines	22,638.48	-1,811.08	6	0.50
HON 5400 Series Task Chairs for Big and Tall	Furniture	Chairs	19,066.65	0.00	34	1.40
HP Designjet T520 Inkjet Large Format Printer - 24" Color	Technology	Machines	18,374.89	4,094.98	12	0.50
GBC DocuBind P400 Electric Binding System	Office Supplies	Binders	17,965.07	-1,878.17	27	2.70
High Speed Automatic Electric Letter Opener	Office Supplies	Supplies	17,030.31	-262.00	11	0.20
GBC Ibimaster 500 Manual ProClick Binding System	Office Supplies	Binders	16,437.17	1,217.57	40	3.80
Ibico EPK-21 Electric Binding System	Office Supplies	Binders	15,875.92	3,345.29	13	1.00
Riverside Palais Royal Lawyers Bookcase, Royale Cherry Finish	Furniture	Bookcases	15,610.97	-669.53	24	1.17
GBC DocuBind TL300 Electric Binding System	Office Supplies	Binders	15,338.52	125.57	32	3.30
3D Systems Cube Printer, 2nd Generation, Magenta	Technology	Machines	14,299.89	3,717.97	11	0.00
Samsung Galaxy Mega 6.3	Technology	Phones	13,943.67	1,822.75	39	0.80
Lumens MX611 Ultra Megachrome Laser Printer	Technology	Machines	12,760.01	-5,260.07	16	1.50
Total			1,800,648.35	200,583.60	23792	1,038.07

Year/Month

- ☒ 2014
- ☒ 2015
- ☒ 2016
- ☒ 2017

Clear

Profit/Loss by Ship Mode

● Sum of Profit ● Loss

Sum of Profit and Loss

0.1M
0.0M
-0.1M

Standard Class
Second Class
First Class
Same Day

Ship Mode

State

All

Ship Mode

- First Class
- Same Day
- Second Class
- Standard Class

Region

- Central
- East
- South
- West

Segment

- Consumer
- Corporate
- Home Office

Clear

Segment	Consumer		Corporate		Home Office		Total	
Product Name	Sum of Sales	Sum of Profit	Sum of Sales	Sum of Profit	Sum of Sales	Sum of Profit	Sum of Sales	Sum of Profit
Canon imageCLASS 2200 Advanced Copier	32,899.91	12,879.97	17,499.95	8,399.98	11,199.97	3,919.99	61,599.83	25,199.94
Fellowes PB500 Electric Punch Plastic Comb Binding Machine with Manual Bind	14,489.29	3,685.88	7,117.54	2,669.07	5,846.55	1,398.09	27,453.38	7,753.04
Cisco TelePresence System EX90 Videoconferencing Unit					22,638.48	-1,811.08	22,638.48	-1,811.08
HON 5400 Series Task Chairs for Big and Tall	14,580.38	-560.78	3,504.90	700.98	981.37	-140.20	19,066.65	0.00
HP Designjet T520 Inkjet Large Format Printer - 24" Color	18,374.89	4,094.98					18,374.89	4,094.98
GBC DocuBind P400 Electric Binding System	11,976.71	-1,987.05			5,988.36	108.88	17,965.07	-1,878.17
High Speed Automatic Electric Letter Opener	12,117.72	-458.50	4,912.59	196.50			17,030.31	-262.00
GBC Ibimaster 500 Manual ProClick Binding System	14,534.72	3,120.02	760.98	-1,141.47	1,141.47	-760.98	16,437.17	1,217.57
Ibico EPK-21 Electric Binding System	9,449.95	4,630.48	1,889.99	-2,929.48	4,535.98	1,644.29	15,875.92	3,345.29
Riverside Palais Royal Lawyers Bookcase, Royale Cherry Finish	9,708.40	-1,823.62	4,404.90	1,013.13	1,497.67	140.96	15,610.97	-669.53
GBC DocuBind TL300 Electric Binding System	11,302.07	-107.65	4,036.45	233.22			15,338.52	125.57
3D Systems Cube Printer, 2nd Generation, Magenta			14,299.89	3,717.97			14,299.89	3,717.97
Samsung Galaxy Mega 6.3	10,247.76	1,545.56			3,695.91	277.19	13,943.67	1,822.75
Lexmark MX611dhe Monochrome Laser Printer	8,159.95	-1,359.99	3,059.98	-510.00	2,549.98	-3,399.98	13,769.91	-5,269.97
Hewlett Packard LaserJet 3310 Copier	2,399.96	527.99	2,399.96	839.99	8,279.86	3,599.94	13,079.78	4,967.92
Apple iPhone 5	6,628.27	1,410.13	1,039.73	90.98	5,328.60	110.47	12,996.60	1,611.58
Total	905,423.79	90,961.66	542,949.14	63,185.02	352,275.42	46,436.92	1,800,648.35	200,583.60