



Outlet Location Ty... 

Tier
3

Outlet Size

High

Medium

Small

Item Type 

All

**Total sales**

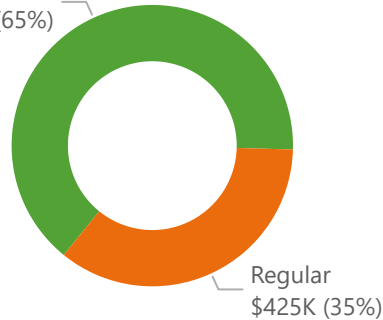
Avg Sales

No. of Items

Avg. rating

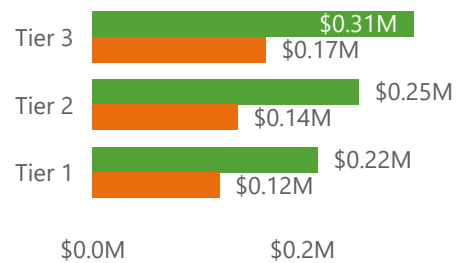
Fat Content

Low Fat
\$776K (65%)

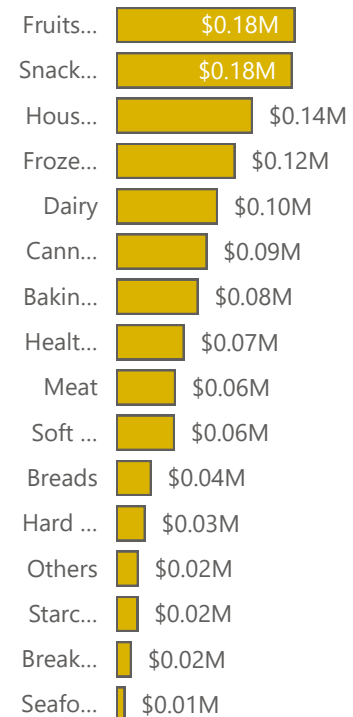


Fat by Outlet

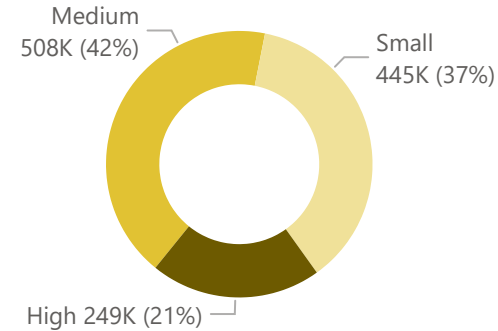
Item Fat... ● Low Fat ● Regular



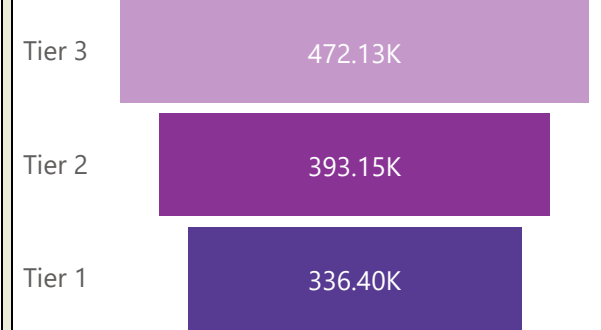
Total sales by Item Type



Outlet Size



Outlet Location



Outlet Type	Sum of Sales	No. of Items	Avg Sales	Avg. rating	Average of Item Visibility
Supermarket Type2	131,477.78	928	\$142	3.93	0.06
Grocery Store	151,939.15	901	\$140	3.93	0.10
Supermarket Type1	787,549.89	1550	\$141	3.92	0.06
Supermarket Type3	130,714.67	935	\$140	3.91	0.06