

# ELECTRIC VEHICLE DASHBOARD

[Home](#)[Report](#)

## Filters

CAFB Eligibility

All

EV Type

All

Model

All

State

All

**150K**

Total Vehicles

**67.88**

Average Electric Range

**117K**

Total BEV Vehicles

**77.6%**

% of Total BEV

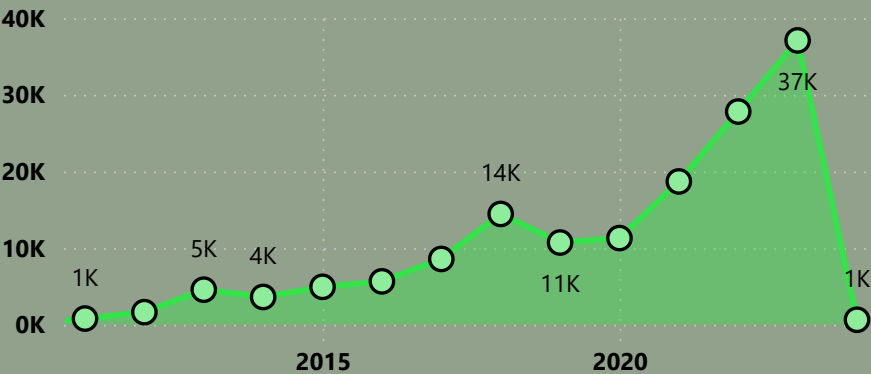
**34K**

Total PHEV Vehicles

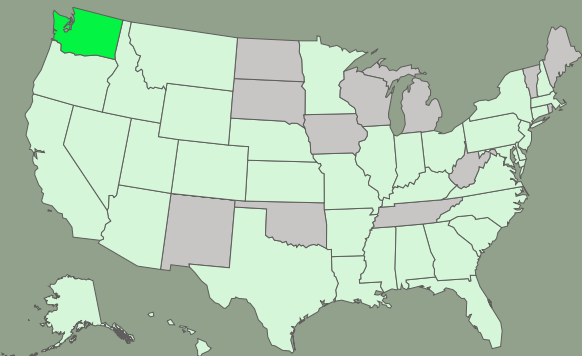
**22.4%**

% of Total PHEV

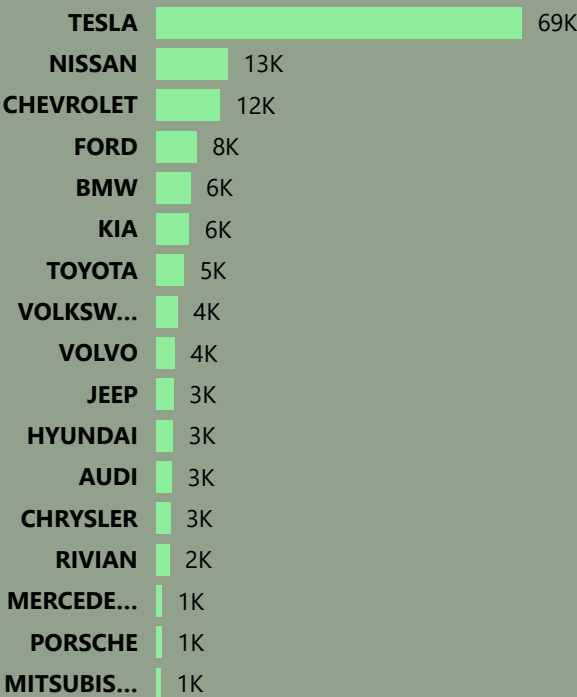
Total Vehicles by Model Year



Total Vehicles by State

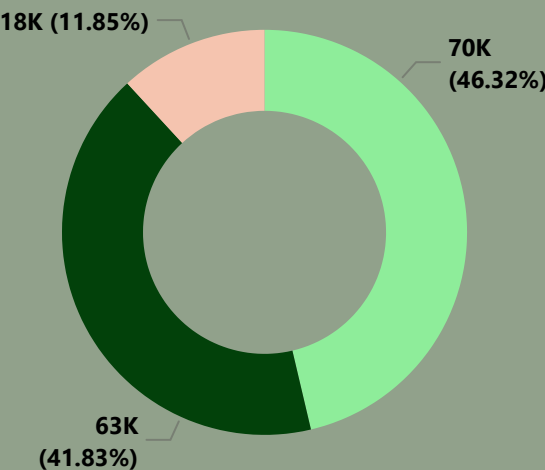


Total Vehicles by Make




Total Vehicles by CAFV Eligibility

● Eligibility unknown ● Clean Alternative Fuel Vehicle ● Not eligible for CAFB



EV Type	Electric Range Bin	Average Electric Range	Total Vehicles
BEV	High	241.63	30667
BEV	Low	10.08	79693
BEV	Medium	150.21	6442
PHEV	Low	30.17	33502
PHEV	Medium	126.63	171





# ELECTRIC VEHICLE DASHBOARD

[Home](#)[Report](#)

## Filters

CAFB Eligibility

All



EV Type

All



Model

All



State

All

**150K**

Total Vehicles

**67.88**

Average Electric Range

**117K**

Total BEV Vehicles

**77.6%**

% of Total BEV

**34K**

Total PHEV Vehicles

**22.4%**

% of Total PHEV

Model	Make	EV Type	Total Vehicles	% of Total Vehicles
MODEL Y	TESLA	BEV	28502	18.94%
MODEL 3	TESLA	BEV	27708	18.41%
LEAF	NISSAN	BEV	13186	8.76%
MODEL S	TESLA	BEV	7611	5.06%
BOLT EV	CHEVROLET	BEV	5732	3.81%
MODEL X	TESLA	BEV	5114	3.40%
VOLT	CHEVROLET	PHEV	4890	3.25%
ID.4	VOLKSWAGEN	BEV	2999	1.99%
PACIFICA	CHRYSLER	PHEV	2642	1.76%
WRANGLER	JEEP	PHEV	2629	1.75%
MUSTANG MACH-E	FORD	BEV	2619	1.74%
PRIUS PRIME	TOYOTA	PHEV	2526	1.68%
X5	BMW	PHEV	2068	1.37%
NIRO	KIA	BEV	1854	1.23%
FUSION	FORD	PHEV	1829	1.22%
EV6	KIA	BEV	1644	1.09%
IONIQ 5	HYUNDAI	BEV	1638	1.09%
C-MAX	FORD	PHEV	1546	1.03%
RAV4 PRIME	TOYOTA	PHEV	1525	1.01%
R1T	RIVIAN	BEV	1357	0.90%
I3	BMW	PHEV	1325	0.88%
XC90	VOLVO	PHEV	1233	0.82%
BOLT EUV	CHEVROLET	BEV	1153	0.77%