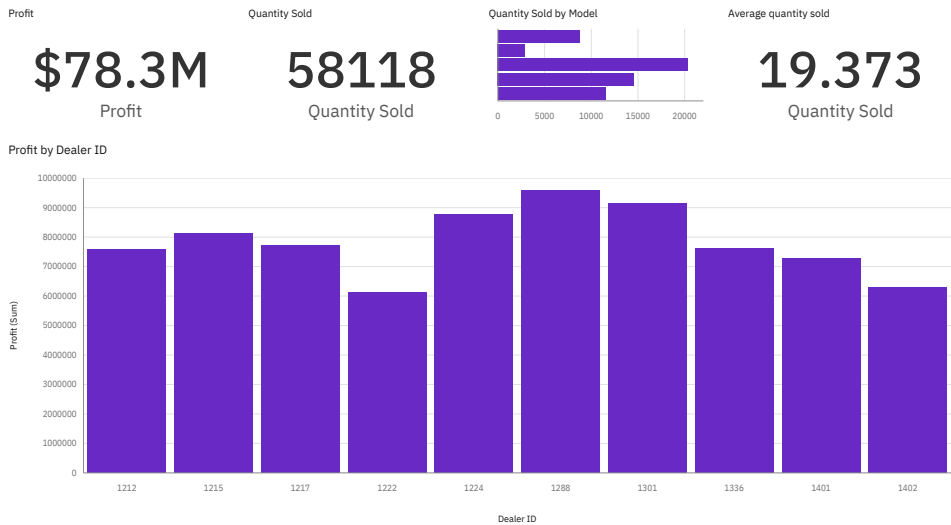


Sales

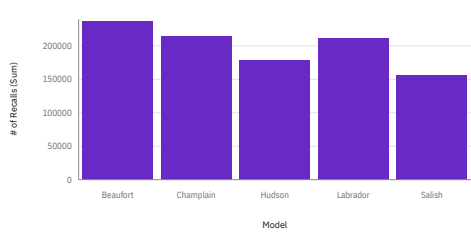


Profit by Dealer ID

Dealer ID	Profit (\$mm)
1212	750,000
1215	810,000
1217	770,000
1222	610,000
1224	880,000
1288	950,000
1301	920,000
1336	760,000
1401	730,000
1402	630,000

Service

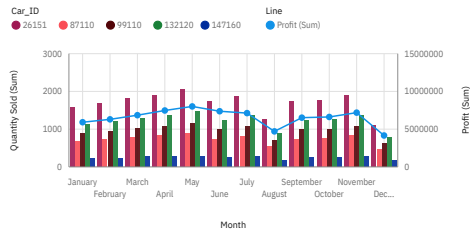
of Recalls by Model



Count for Sentiment hierarchy



Monthly Profit for Quantity Sold



of Recalls by Affected System and Model

