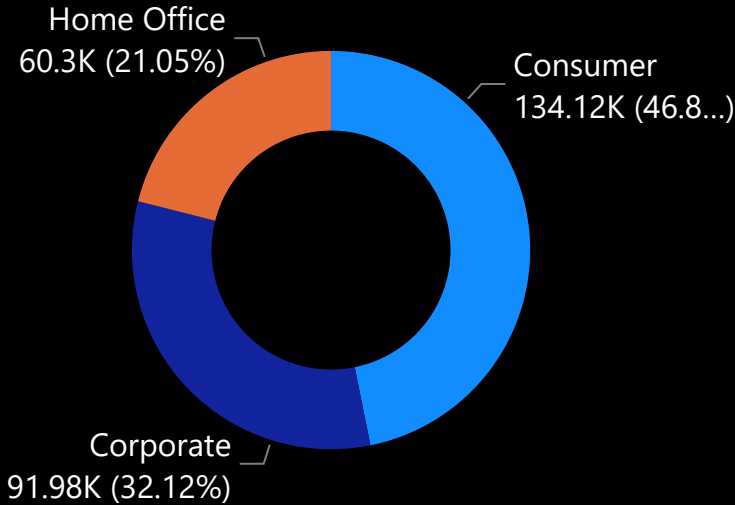
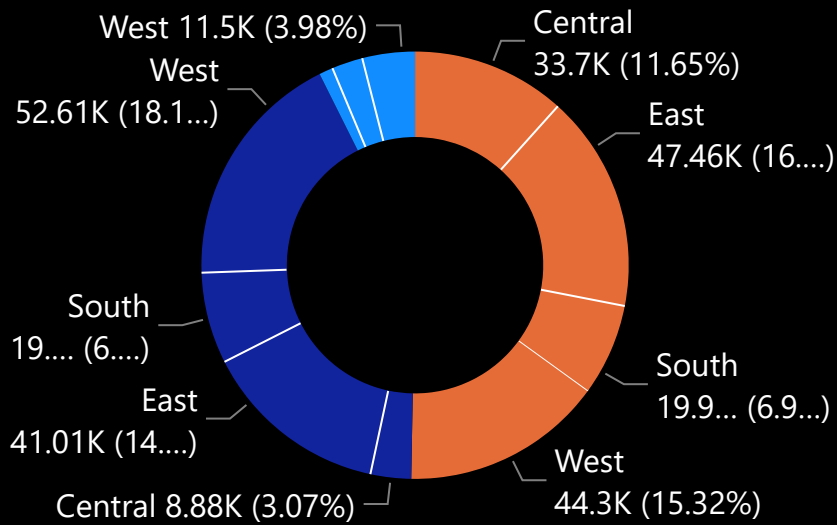


E-Commerce Dashboard

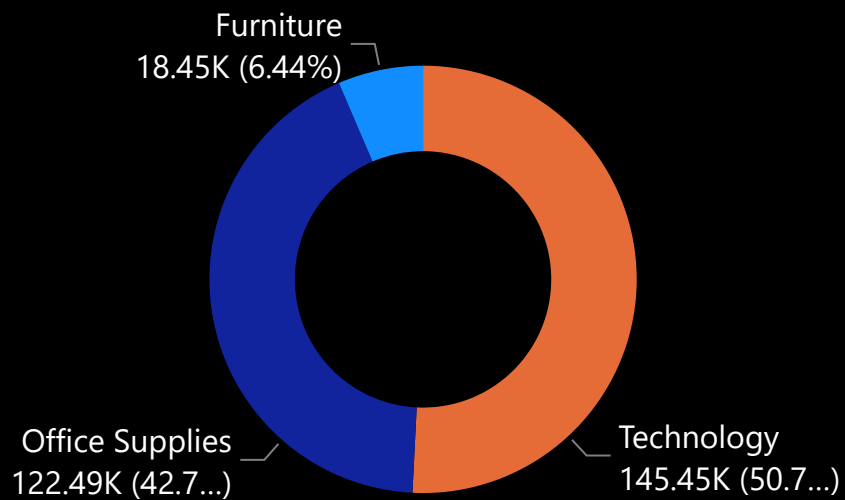
Profit by Segment



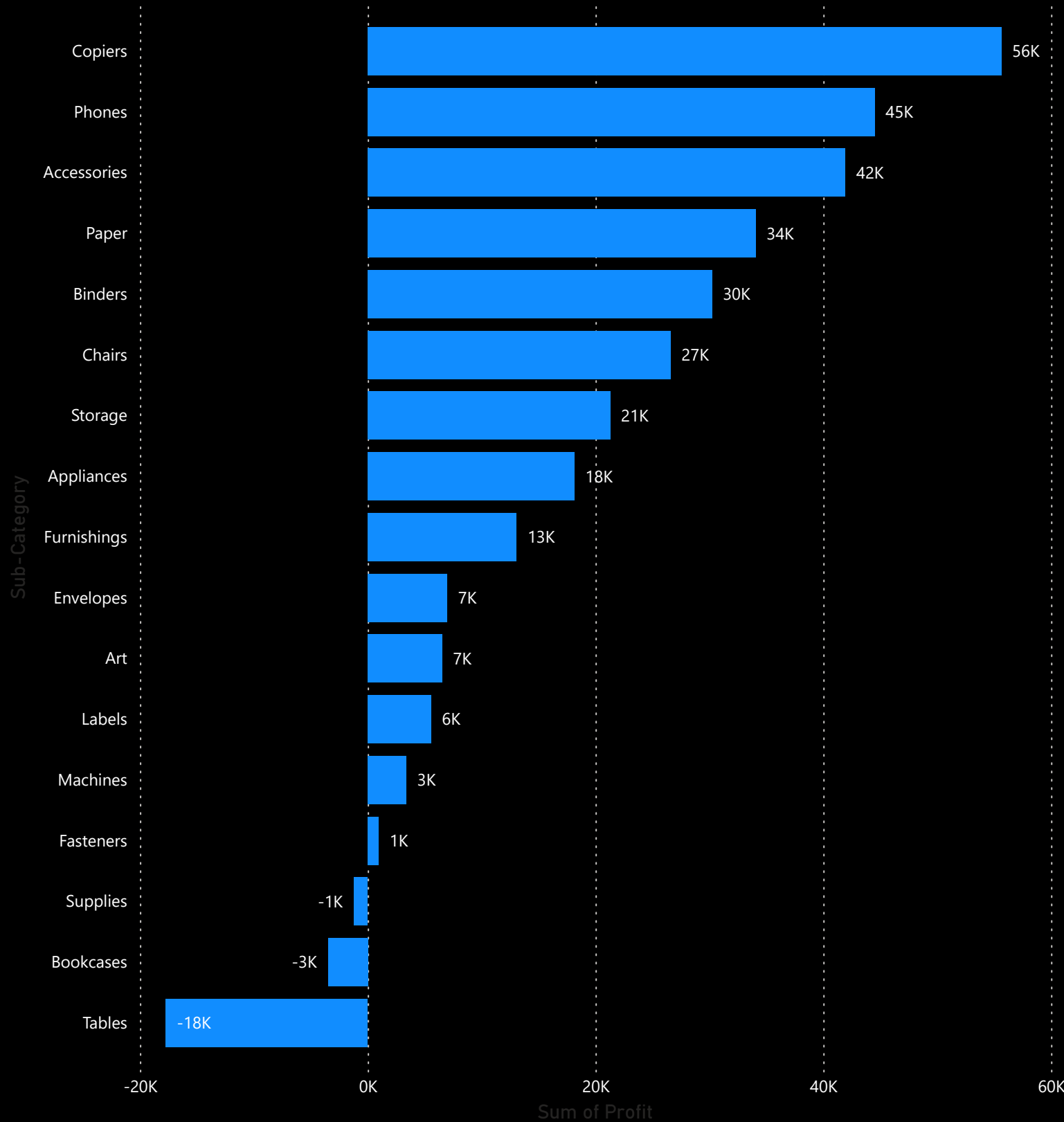
Profit by Region



Profit by Category



Profit by Sub-Category



2.30M

Sum of Sales

38K

Sum of Quantity

286.40K

Sum of Profit

Sub-Category	Central	East	South	West	Total
Phones	72,403.28	100,614.98	58,304.44	98,684.35	330,007.05
Chairs	85,230.65	96,260.68	45,176.45	101,781.33	328,449.10
Storage	45,930.11	71,612.58	35,768.06	70,532.85	223,843.61
Tables	39,154.97	39,139.81	43,916.19	84,754.56	206,965.53
Binders	56,923.28	53,498.00	37,030.34	55,961.11	203,412.73
Machines	26,797.38	66,106.17	53,890.96	42,444.12	189,238.63
Accessories	33,956.08	45,033.37	27,276.75	61,114.12	167,380.32
Copiers	37,259.57	53,219.46	9,299.76	49,749.24	149,528.03
Bookcases	24,157.18	43,819.33	10,899.36	36,004.12	114,880.00
Appliances	23,582.03	34,188.47	19,525.33	30,236.34	107,532.16
Furnishings	15,254.37	29,071.38	17,306.68	30,072.73	91,705.16
Paper	17,491.90	20,172.60	14,150.98	26,663.72	78,479.21
Total	501,239.89	678,781.24	391,721.91	725,457.82	2,297,200.86

State

- State
- ☐ Alabama
 - ☐ Arizona
 - ☐ Arkansas
 - ☐ California
 - ☐ Colorado
 - ☐ Connecticut
 - ☐ Delaware
 - ☐ District of Colu...
 - ☐ Florida
 - ☐ Georgia
 - ☐ Idaho
 - ☐ Illinois
 - ☐ Indiana
 - ☐ Iowa
 - ☐ Kansas
 - ☐ Kentucky
 - ☐ Louisiana
 - ☐ Maine
 - ☐ Maryland
 - ☐ Massachusetts
 - ☐ Michigan
 - ☐ Minnesota
 - ☐ Mississippi