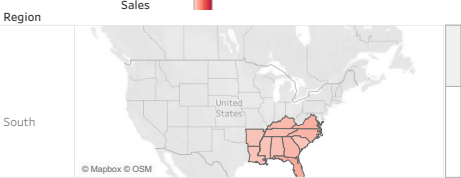
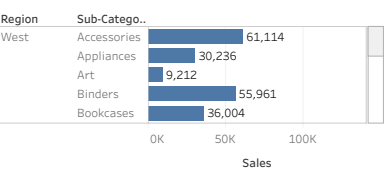


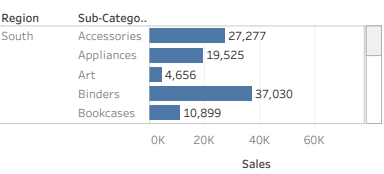
Map



Bar Graph - Primary Region



Bar Graph - Secondary Region



Orders

Region	Orders
South	1,620
West	3,203

Line Graph



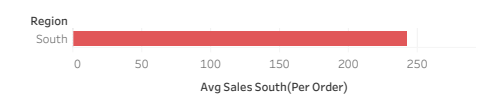
Total Sales

Region	Total Sales
South	391,722
West	725,458
Grand Total	1,117,180

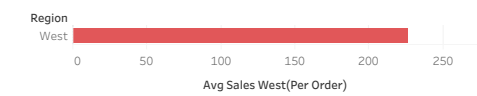
First Order Date

Year of Order Date	Month of Order Date	Day of Order Date	Re...
2014	January	6	Sout

Avg Sales (South)



Avg Sales(West)



No. Of Products In Sales

