

EXECUTIVE SUMMARY


The Airline generated revenue over \$300 million over a one year period.

At \$1,276,351, B737 had the highest Avg Ticket Price and was 252.25% higher than A320, which had the lowest Avg Ticket Price at \$362,338.5.

For our passengers Atlanta International Airport causes a minimum of 4 minute departure delay


ORD-SFO route is the highest generating route with over \$36 million

ORD-SLC route is the least generating route with under \$2 million




REDOX AIRLINES






\$482,932,548

TOTAL REVENUE




3.01

AVG DELAY TIME




\$1,629.2

AVG. COST OF ROUTES



\$2,738,538

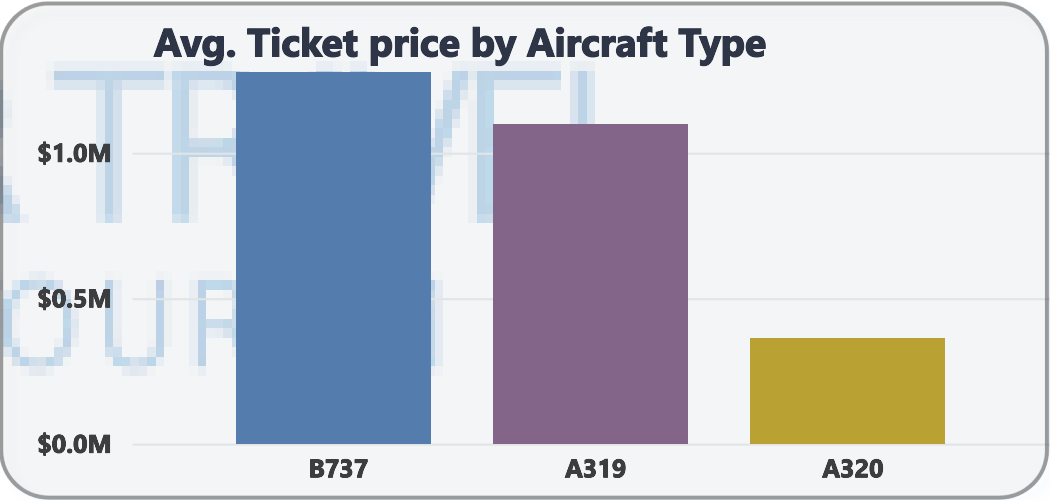
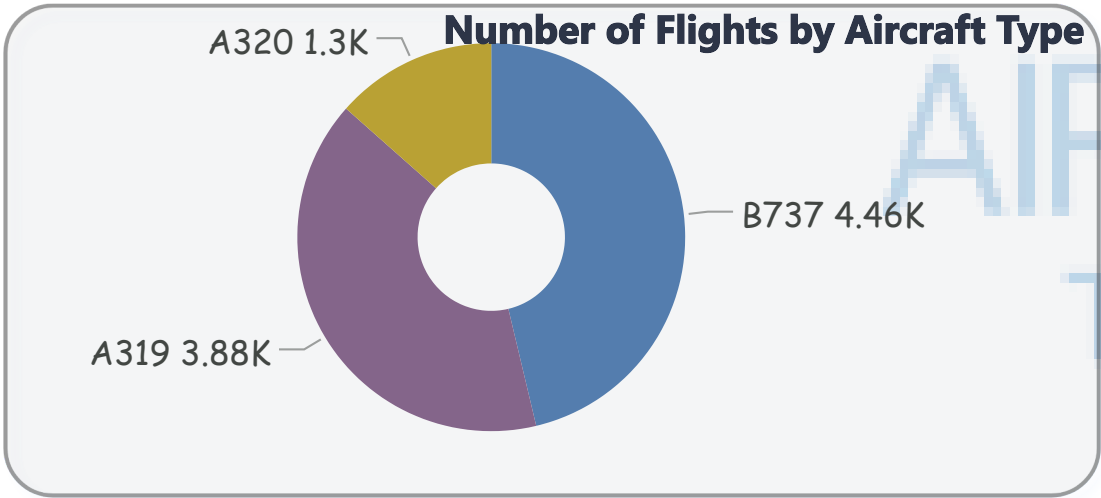
TOTAL AVG. TICKET PRICE



19492

DISTANCE COVERED

Min.Departure Delays per Airports



Avg. Maximum Ticket Price for Flight A320

\$5.5K

Maximum Flight Delay

21.30

Total Revenue by Flight

Flight ID	Total Revenue
Flight1819	\$915,750.00
Flight6243	\$915,750.00
Flight8202	\$915,750.00
Flight8279	\$915,750.00
Flight7316	\$895,950.00

