



Filter by City

All

Filter by Room Type

All

May 22

Jun 22

Jul 22

W 19

W 20

W 21

W 22

W 23

W 24

W 25

W 26

W 27

W 28

W 29

W 30

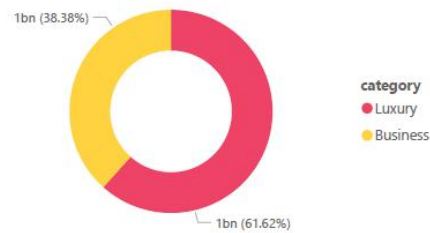
W 31



% values in bottom are Week on Week Change

day type	RevPAR	Occupancy %	ADR	Realisation %
Weekday	7,083	55.8%	12,682	69.9%
Weekend	7,972	62.6%	12,725	70.6%
Total	7,337	57.8%	12,696	70.1%

% Revenue by category



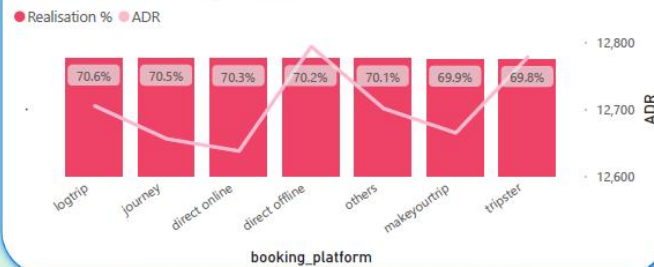
Trend by Key Metrics



Property by Key Metrics

property_id	property_name	city	Revenue	Total Bookings	RevPAR	Occupancy %	ADR	DSRN	DBRN	DURN	Realisation %	Cancellation %	Average Rating
19563	Atliq Palace	Bangalore	68M	5347	6,768	53.4%	12,670	110	59	41	69.5%	25.36%	3.02
19562	Atliq Bay	Bangalore	81M	5736	9,312	65.7%	14,183	96	63	44	70.5%	24.29%	4.28
19561	Atliq Blu	Bangalore	72M	5669	6,774	53.2%	12,722	117	62	43	69.8%	24.64%	3.08
19560	Atliq City	Bangalore	81M	5904	8,965	65.5%	13,680	99	65	45	69.0%	26.46%	4.28
19559	Atliq Exotica	Bangalore	59M	4645	6,851	53.7%	12,751	95	51	36	70.8%	24.54%	3.04
19558	Atliq Grands	Bangalore	54M	4316	5,527	44.3%	12,468	107	47	33	70.1%	24.49%	2.37
18563	Atliq Palace	Hyderabad	44M	4669	5,014	52.9%	9,480	97	51	36	69.6%	26.00%	3.07
18562	Atliq Bay	Hyderabad	68M	7246	6,216	65.8%	9,446	121	80	56	70.2%	24.68%	4.31
18561	Atliq Blu	Hyderabad	55M	6374	5,679	65.5%	8,676	107	70	49	70.4%	24.27%	4.25
18560	Atliq City	Hyderabad	60M	6553	6,068	66.1%	9,185	109	72	51	70.9%	24.13%	4.26
18559	Atliq Exotica	Hyderabad	47M	5192	4,061	44.6%	9,111	128	57	40	70.6%	24.33%	2.33
18558	Atliq Grands	Hyderabad	46M	4420	5,514	52.4%	10,234	84	40	34	69.7%	25.07%	2.06
Total			1688M	132939	7,337	57.8%	12,696	2528	1,461	1,025	70.1%	24.84%	3.62

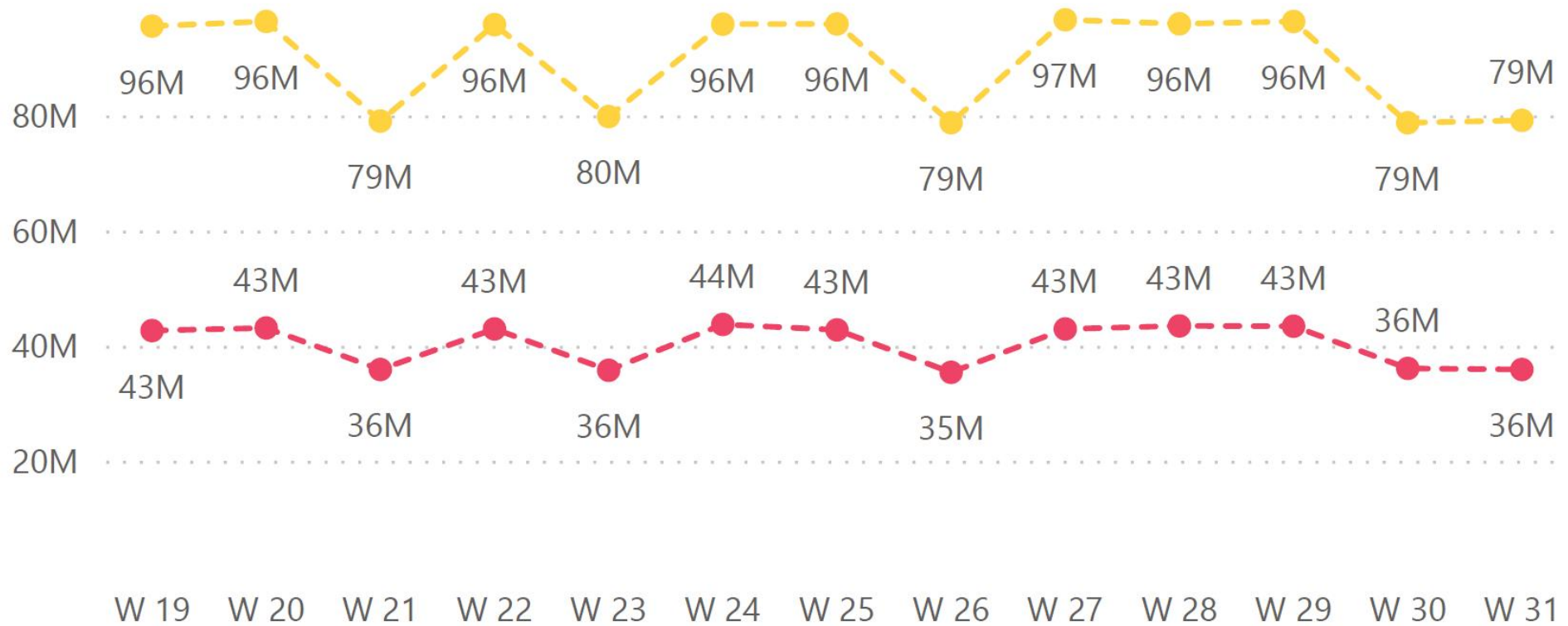
Realization % and ADR by Platform



RevPAR - Revenue per available room | DSRN - Daily sellable room nights | ADR - Average Daily Rate | DBRN - Daily Booked Room Nights | DURN - Daily Utilized Room Nights

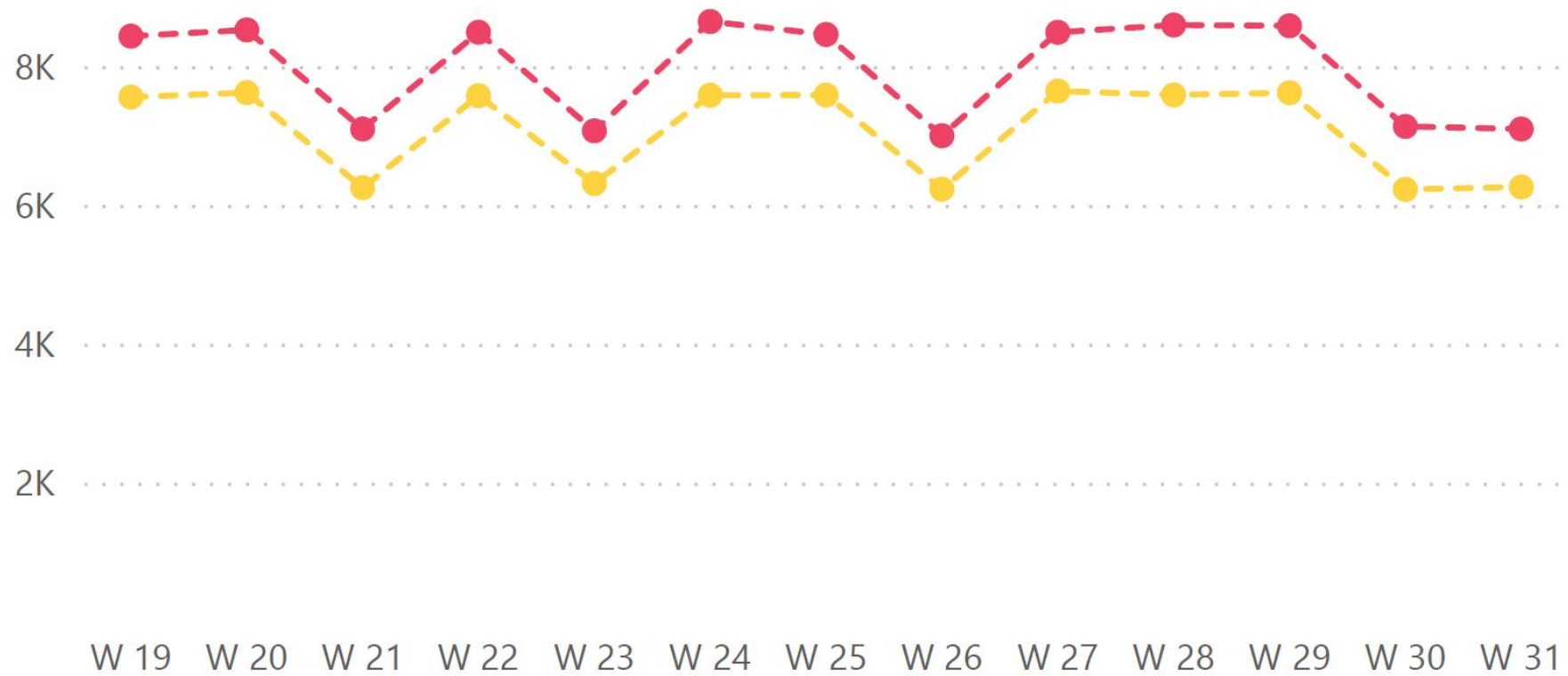
Revenue Trend by Week

day type ● Weekday ● Weekend

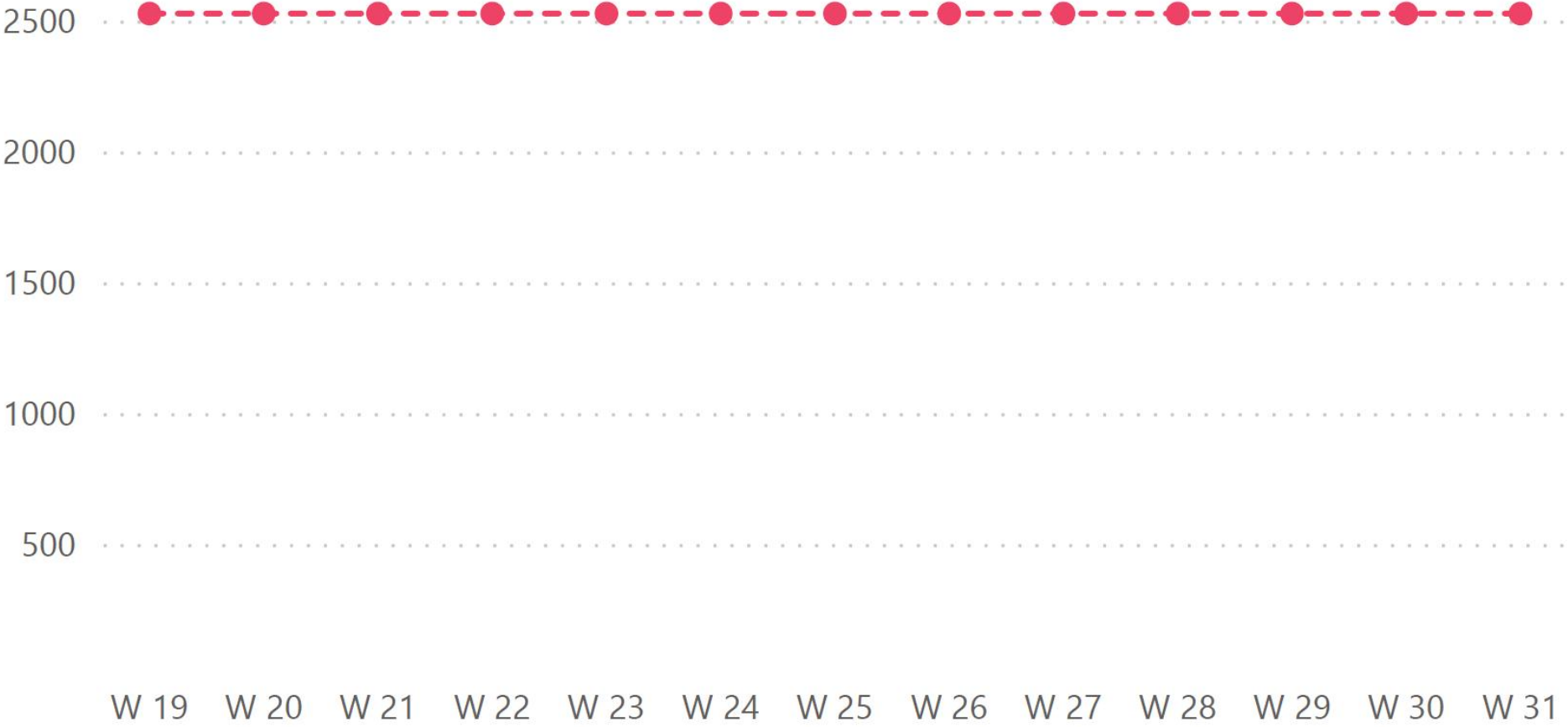


RevPAR by week no and day type

day type ● Weekday ● Weekend

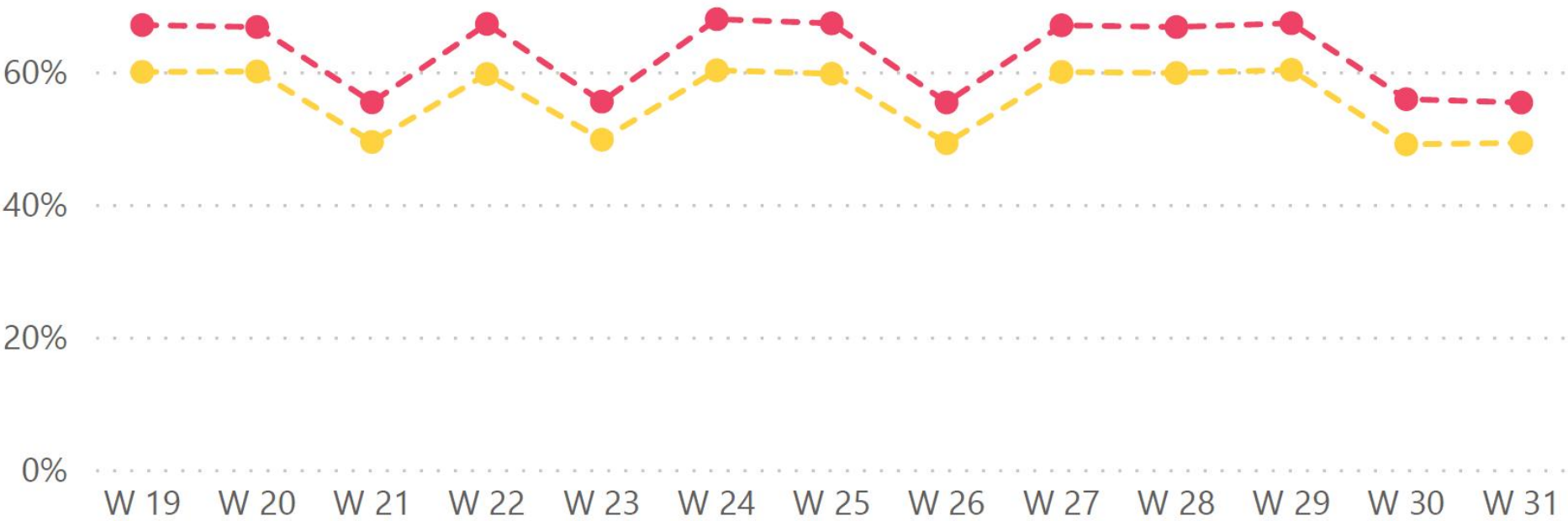


DSRN by week no

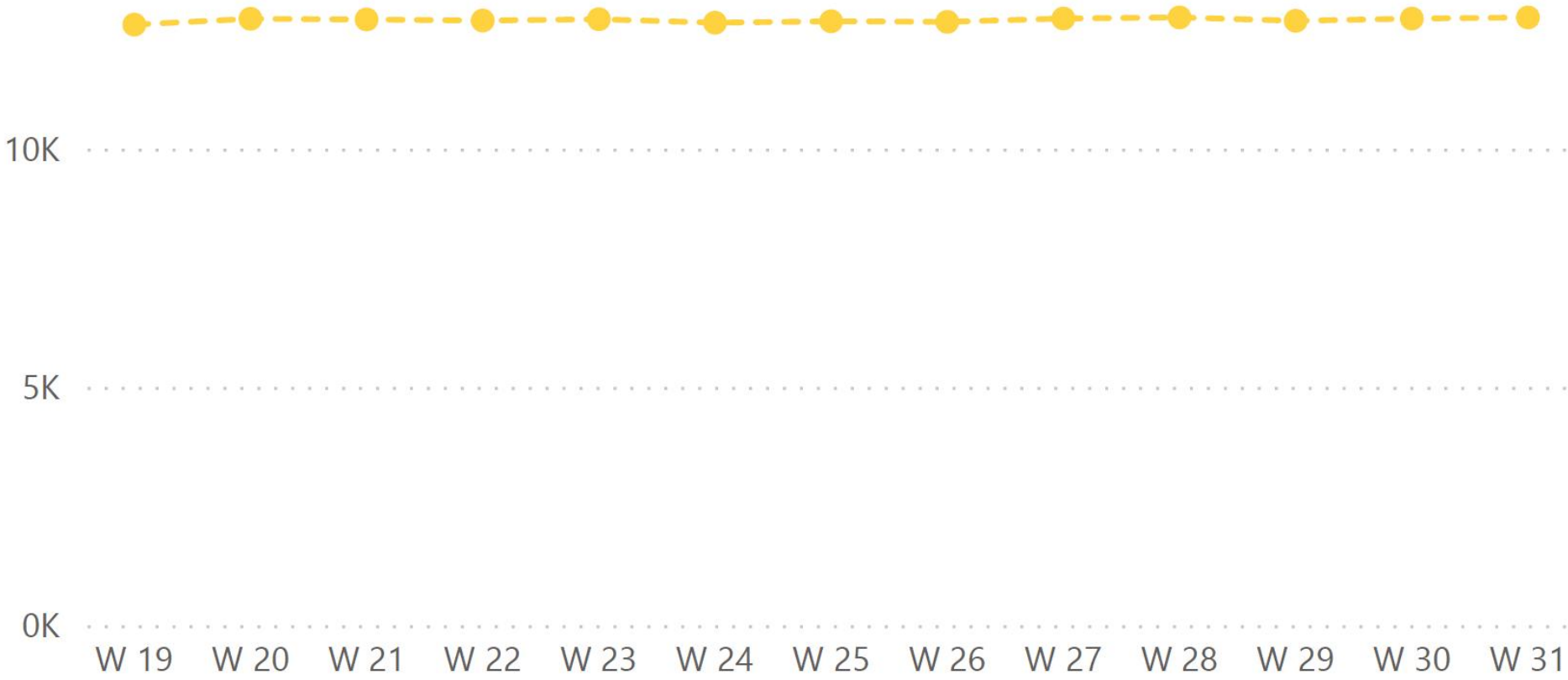


Occupancy % by week no and day type

day type ● Weekday ● Weekend



ADR by week no



Realisation % by week no and day type

day type ● Weekday ● Weekend

