

HR ANALYTICS DASHBOARD

Human Resources

Research & Development

Sales

Male

Female

145

84

Count of EmpID

1.413K

Attrition_Count

229

Attrition_Rate

16.2%

Average_Age

36.93

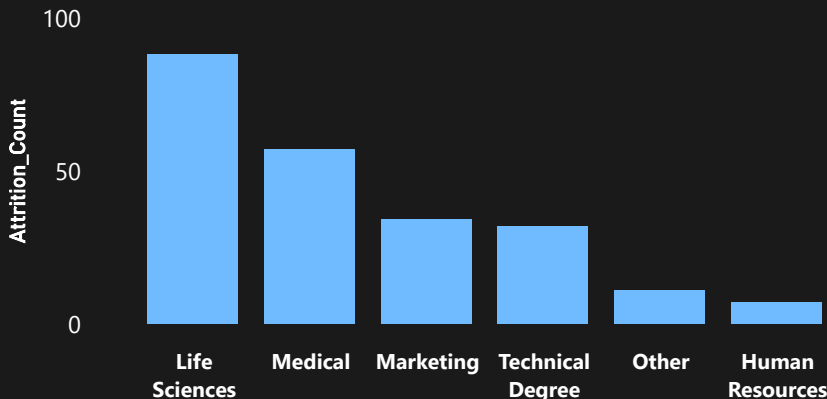
Years_At_Company

7.04

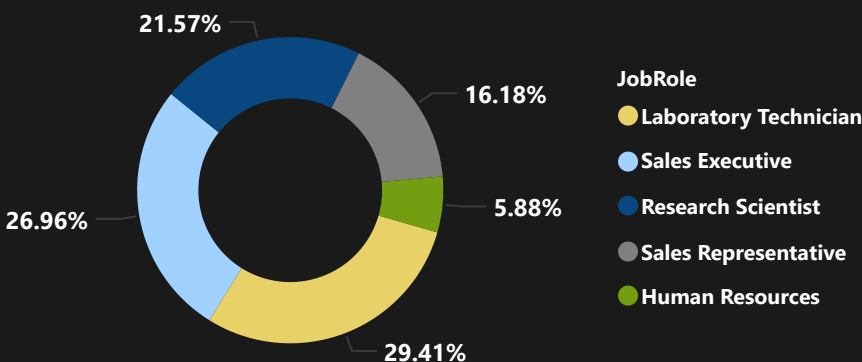
Monthly_Income

6.52K

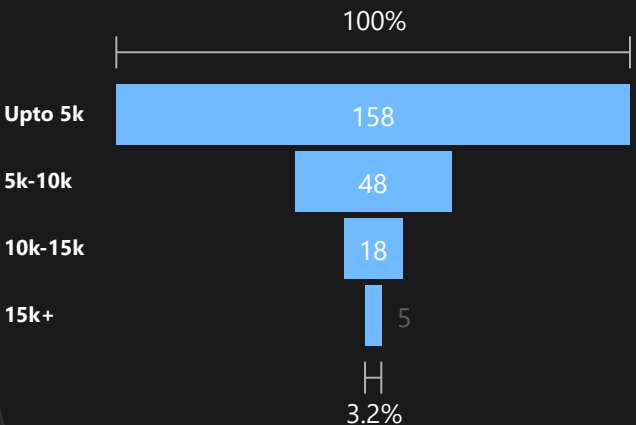
Attrition by Education_Field



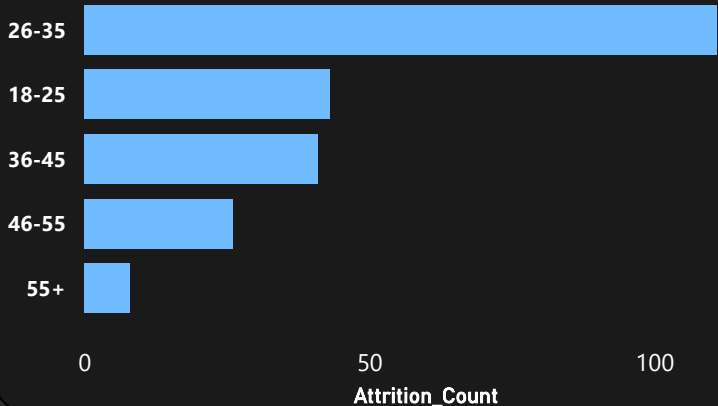
Attrition by JobRole



Attrition_Count by SalarySlab



Attrition by Age_Group



JobRole	1	2	3	4	Total
Sales Representative	7	10	9	7	33
Sales Executive	16	9	18	12	55
Research Scientist	11	10	14	9	44
Research Director	0	1	1	0	2
Manufacturing Director	2	2	3	2	9
Manager	1	2	1	1	5
Laboratory Technician	18	8	21	13	60
Human Resources	5	2	3	2	12

Attrition by year_at_company

