

Temporal and Regional Analysis of Crime Patterns

Total Offences

15M

Total Count of Force Name

47

Total Count of Offence Group

47

Total Count of Sub_Offence Group

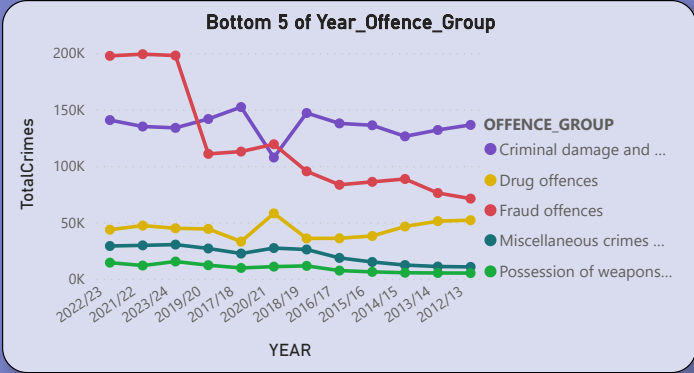
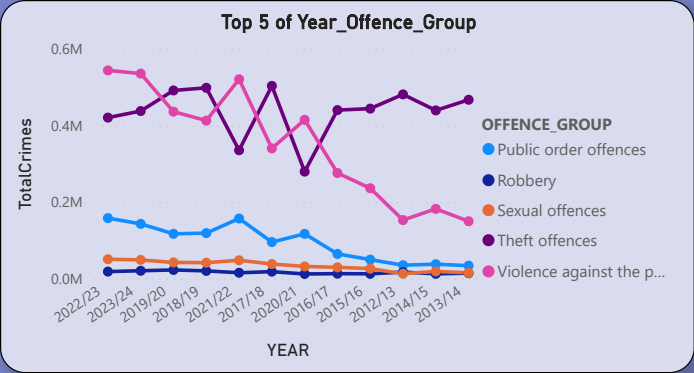
29

OFFENCE_GROUP

All

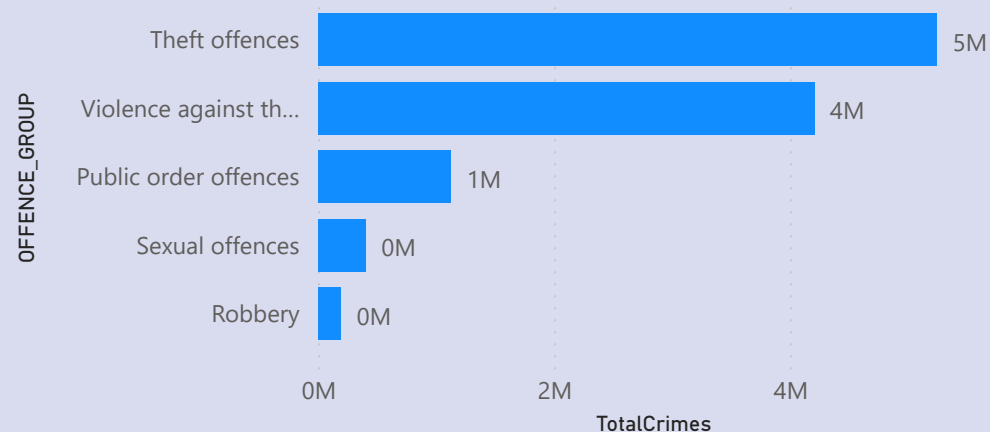
YEAR

All

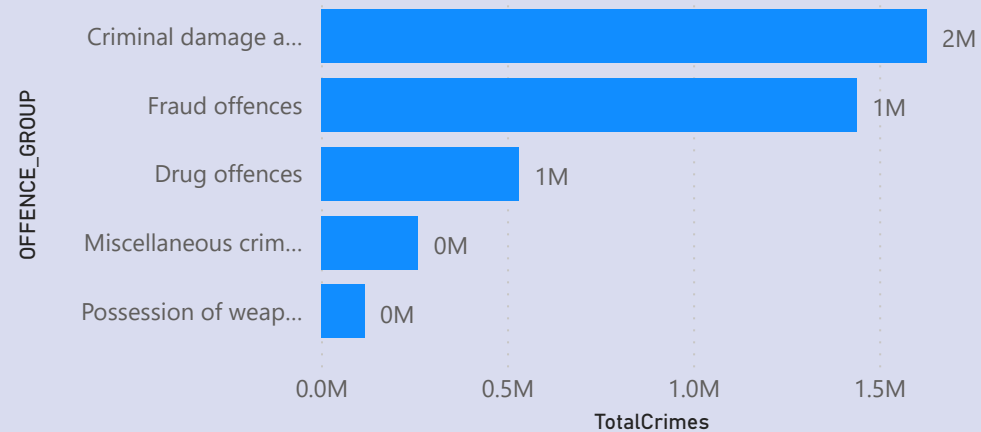


Temporal and Regional Analysis of Crime Patterns

Top 5 Total_Crimes by Offence Group



Bottom 5 Total_Crimes by Offence Group



OFFENCE_GR... ▼

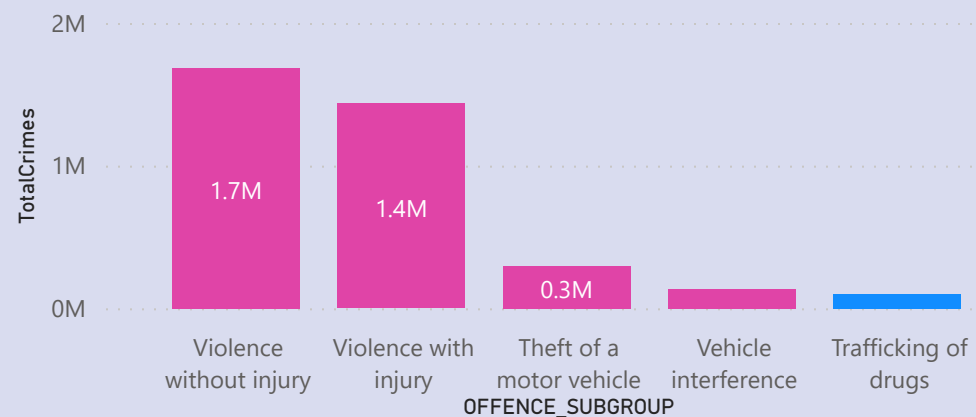
All ▼

YEAR ▼

All ▼

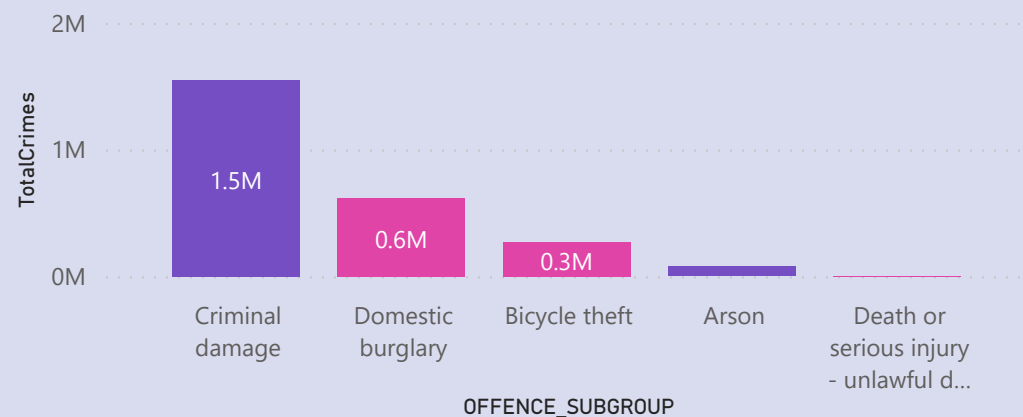
Top 5 Crimes by Offence Group and SubGroup

OFFENCE_GROUP ● Drug offences ● Theft offences ● Violence against the person



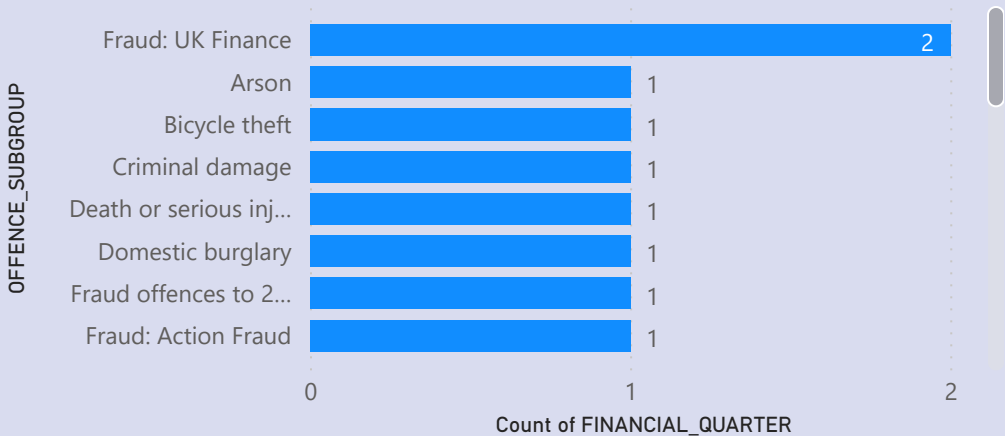
Top 5 Crimes by Offence Group and SubGroup

OFFENCE_GROUP ● Criminal damage and arson ● Theft offences ● Violence against the person

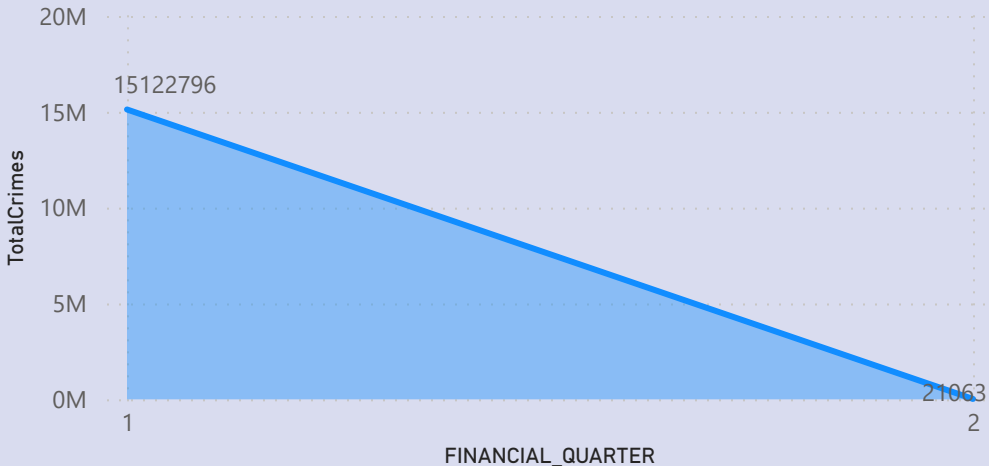


Temporal and Regional Analysis of Crime Patterns

Financial Quarter by Crime Subgroup



Quarterly Average by Recorded Offences



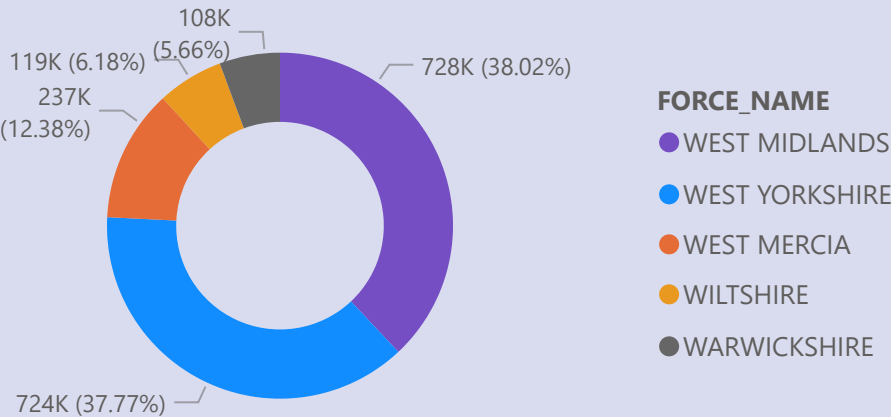
OFFENCE_GR... ▼

All ▼

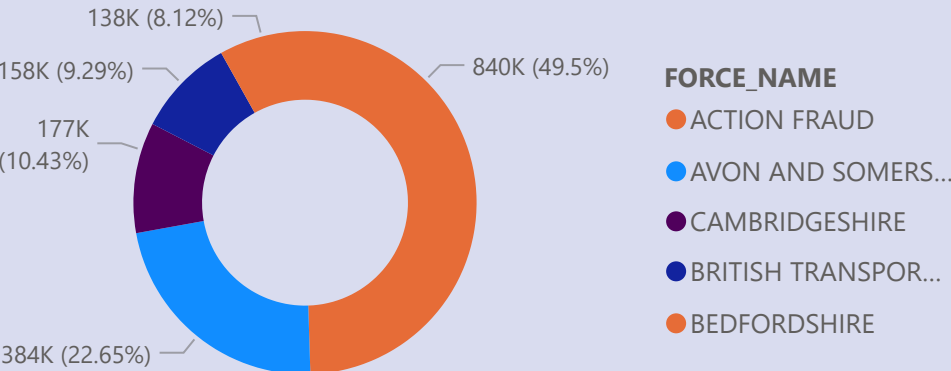
YEAR ▼

All ▼

Top 5 Police Forces by Total Crimes



Bottom 5 Police Forces by Total Crimes



CONCLUSION

The dashboard provides a comprehensive view of crime trends over recent years, revealing that fraud and theft-related offences are the most prevalent and show a consistent upward trend. Drug offences remain a persistent issue of concern. Major metropolitan areas, including regions such as the West Midlands, West Yorkshire, and Greater Manchester, continue to experience higher concentrations of criminal activity. These findings underscore the need for targeted law enforcement strategies. By addressing these key trends and deploying focused interventions, there is significant potential to reduce crime rates and enhance public safety, particularly in high-risk areas.

RECOMMENDATIONS

Enhanced Fraud Prevention: The data highlights a high occurrence of fraud-related crimes, notably those connected to CIFAS, Action Fraud, and UK Finance. Law enforcement should increase efforts to prevent fraud by investing in improved cybersecurity measures and expanding public awareness campaigns focused on fraud prevention.

Concentrate on High-Crime Areas: The dashboard shows that regions such as the West Midlands, West Yorkshire, and Greater Manchester are hotspots for various crime categories. These areas should be prioritized for heightened policing efforts, increased community engagement, and proactive crime prevention initiatives to address rising crime rates.

Tackling Drug and Theft Offences: Given the steady increase in drug and theft-related offences, authorities should introduce more rehabilitation programs targeted at drug offenders. Simultaneously, stronger measures should be enforced to protect against property crimes, such as domestic burglaries and theft from vehicles.