

Attendance Data

91.90%

404

3611

Presence rate

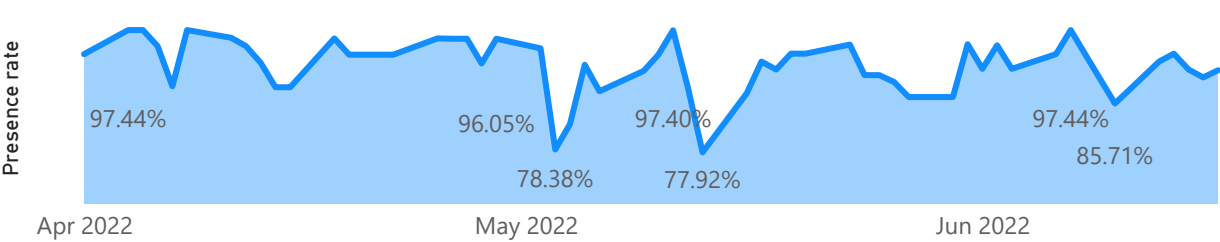
Days WFH

Days in Office

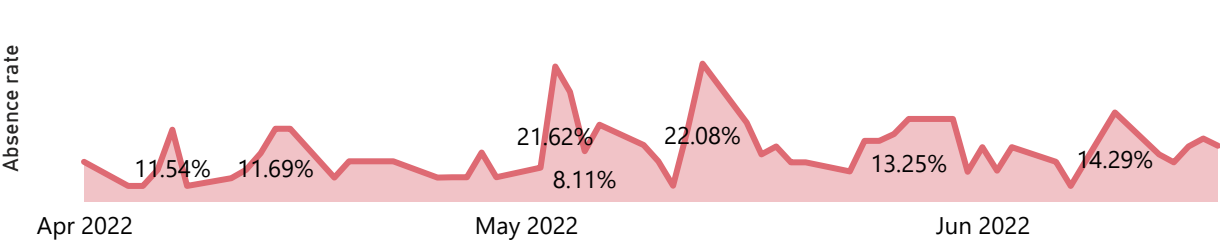
Name	Presence rate	Days WFH	Days in Office
Aditya Walls	93.33%	2	26
Adriel Pace	98.21%	3	52
Adyson Moyer	98.21%	6	49
Alexander Davenport	100.00%	13	
Alyson Huber	100.00%		13
Ana Little	76.36%		42
Andrew Cummings	95.24%	8	12
April Ayers	96.43%		54
Athena Rios	90.00%	2	25
Ayanna Atkins	58.93%	3	30
Bo Cordova	83.93%	11	36
Boston Morse	96.43%		54
Briley Orr	92.86%	3	19

Name	4/1/2022	4/4/2022	4/5/2022	4/6/2022
Zaiden Wheeler				
Xiomara Ruiz	P	P	P	P
Will Mahoney	P	P	P	P
Weston Horton	P	P	P	P
Tucker Austin	P	P	P	P
Trystan Ortega	P	P	P	P
Tori Shannon	P	P	P	P
Titus Andersen	P	P	P	P
Thanos Thakur	P	P	P	P
Sofia Solis	P	P	P	P
Shea Zuniga				

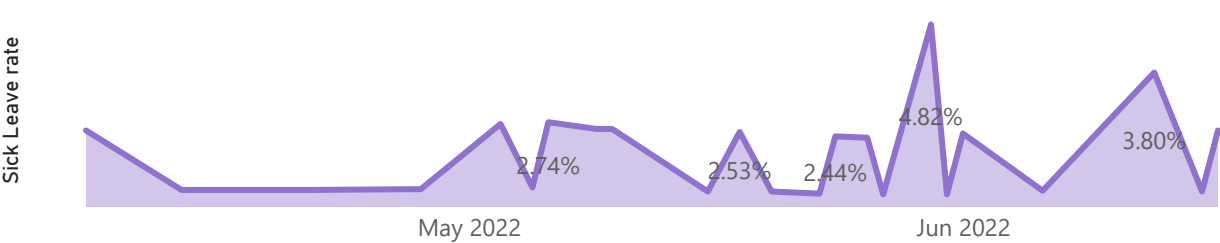
Presence rate by Date



Absence rate by Date



Sick Leave rate by Date



April

May

June

Day of the week	Presence rate
Friday	90.25%
Monday	93.27%
Thursday	90.90%
Tuesday	93.03%
Wednesday	92.17%
Total	91.90%

Day of the week	Absence rate
Friday	9.75%
Monday	6.73%
Thursday	9.10%
Tuesday	6.97%
Wednesday	7.83%
Total	8.10%

Day of the week	Sick Leave rate
Monday	1.39%
Thursday	0.93%
Tuesday	0.93%
Friday	0.64%
Wednesday	0.58%
Total	0.89%