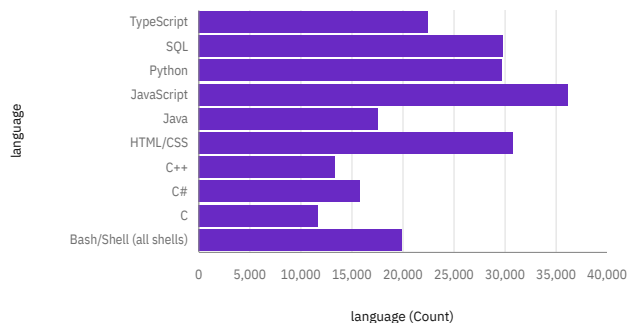
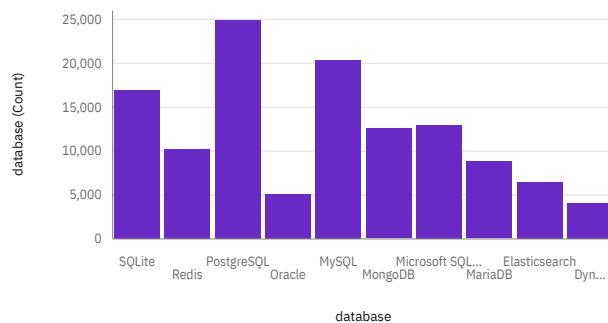


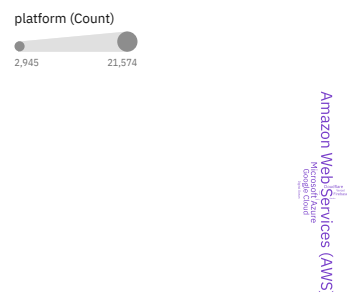
Top 10 Languages Respondents Have Worked With



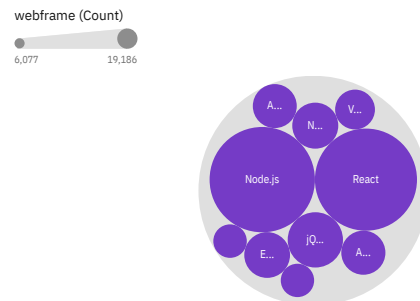
Top 10 Databases Respondents Have Worked With



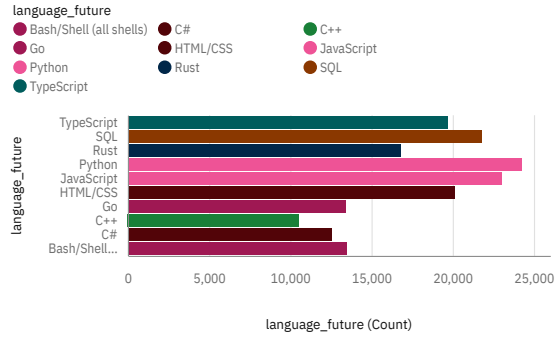
Top 10 Platforms Respondents Have Worked With



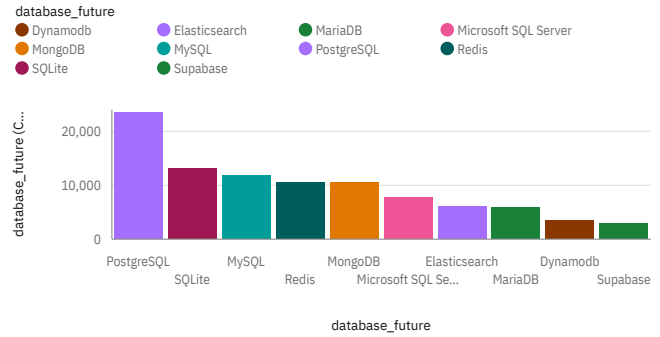
Top 10 Web Frameworks Respondents Have Worked With



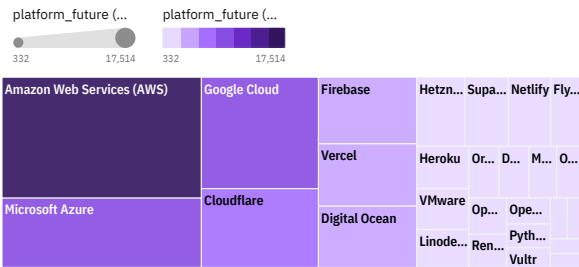
Top 10 Programming Languages Respondents Want to Work With



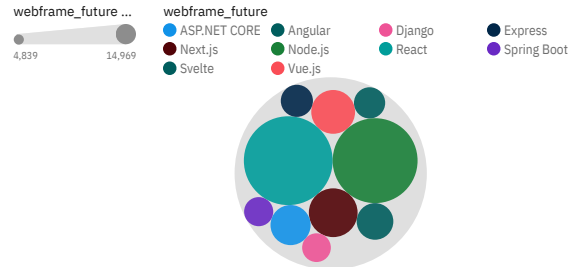
Top 10 Databases Respondents Want to Work With



Top 10 Platforms Respondents Want to Work With



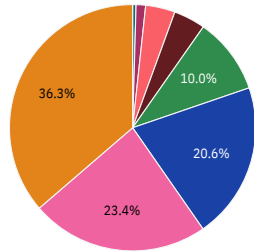
Top 10 Web Frameworks Respondents Want to Work With



Respondent Distribution by Age

age

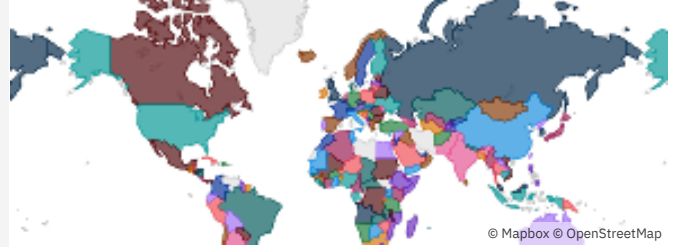
- Prefer not to say
- 65 years or older
- Under 18 years old
- 55-64 years old
- 45-54 years old
- 18-24 years old
- 35-44 years old
- 25-34 years old



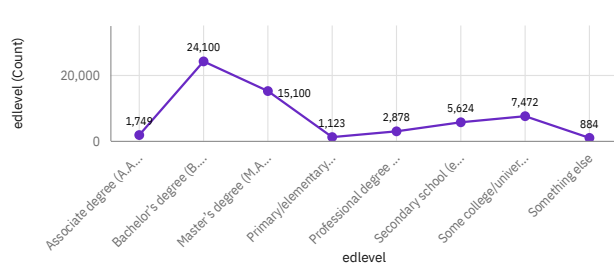
Respondent Count by Country

country

- United States of America
- Norway
- Austria
- Algeria
- United Kingdom of Great Britain a...
- Australia
- Nepal
- Israel



edlevel by edlevel



Respondent Count by Age and Education Level

