

FILTER PANEL

Outlet Location Type  
All

Outlet Size  
All

Item Type  
All

\$1.20M

TOTAL SALES



\$141

AVG SALES



8523

NO OF ITEMS



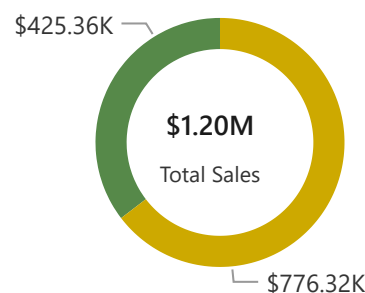
3.9

AVG RATINGS



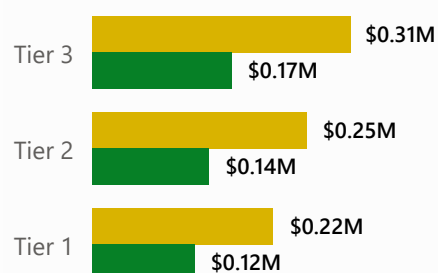
FAT CONTENT

Low Fat Regular

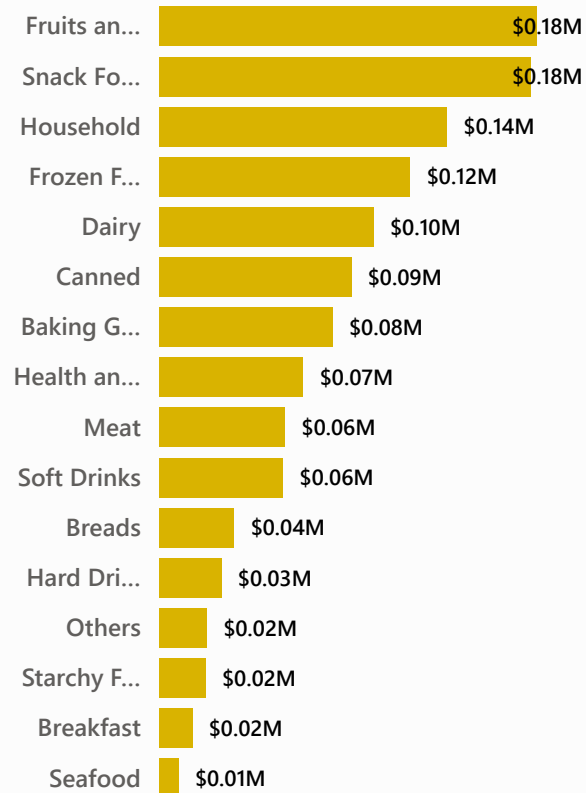


FAT BY OUTLET

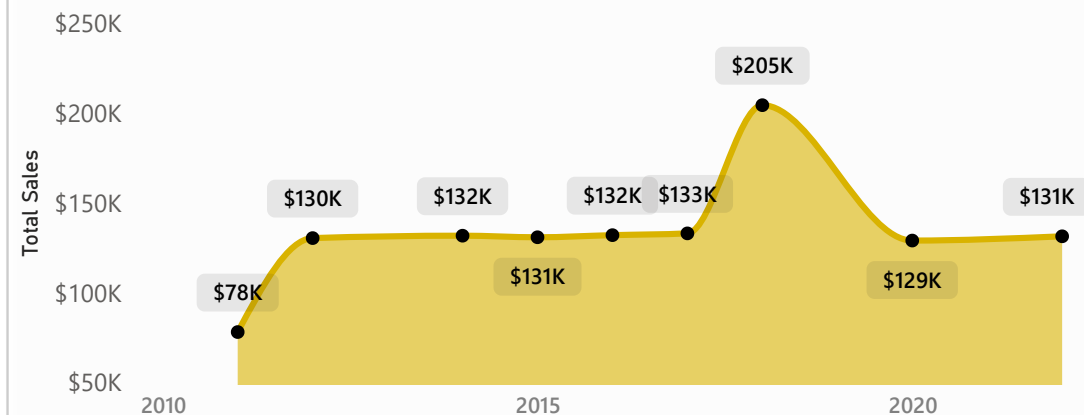
Low Fat Regular



ITEM TYPE

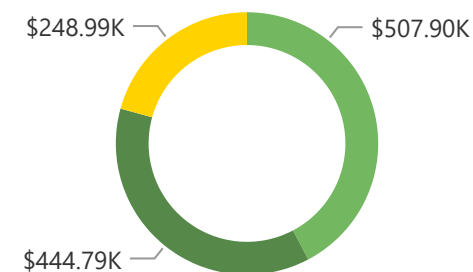


Outlet Establishment

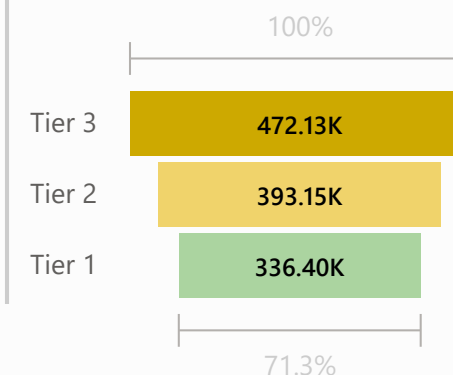


OUTLET SIZE

Medium Small High



Outlet Location



OUTLET TYPE

Outlet Type	Total Sales	No Of Items	AVG Sales	AVG Ratings	Item Visibility
Grocery Store	\$151.94K	1083	\$140	4	10.49%
Supermarket Type1	\$787.55K	5577	\$141	4	6.07%
Supermarket Type2	\$131.48K	928	\$142	4	6.10%
Supermarket Type3	\$130.71K	935	\$140	4	5.86%