

## Hotel Revenue Dashboard

2014

2015

2016

2017



hotel

All

country

All

**\$16.87M**

Total Revenue

**\$111.44**

Average of adr

**25.99%**

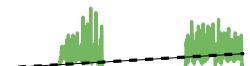
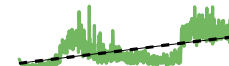
Average of Discount

**201K**

Total nights

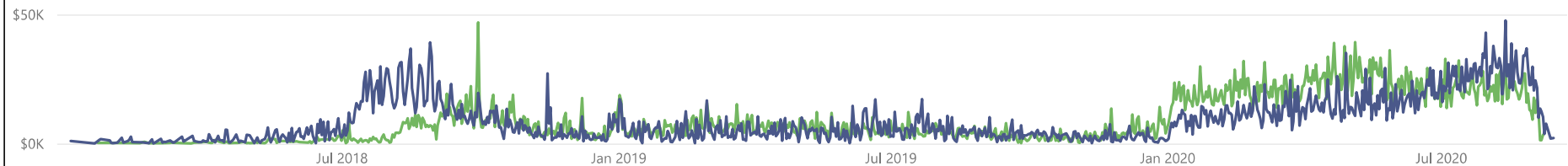
**3.54K**

Car spaces



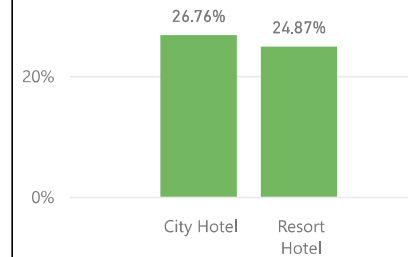
Sum of Revenue by reservation\_status\_date and hotel

hotel ● City Hotel ● Resort Hotel



Year	Sum of Revenue	Sum of required_car_parking_spaces	Parking percentage
2018	\$36,93,941.468500026	1,283.00	2.52%
2019	\$34,14,481.582499997	48.00	0.11%
2020	\$97,66,569.110499915	2,207.00	2.05%
<b>Total</b>	<b>\$1,68,74,992.16149994</b>	<b>3,538.00</b>	<b>1.76%</b>

Average of Discount and Total nights by hotel



Sum of Revenue by hotel

