

Health and Nutrition Strategy: NITI Aayog's 25 Aspirational Districts

January 31st, 2018



NITI Aayog

(National Institution for Transforming India)
Government of India

1. Indicators – Focus Areas

2. 25 Districts – Location

3. Preliminary Ranking

4. Strategy – Phase wise

5. Approach

6. Stakeholders – Roles and Responsibilities

7. Organization Structure

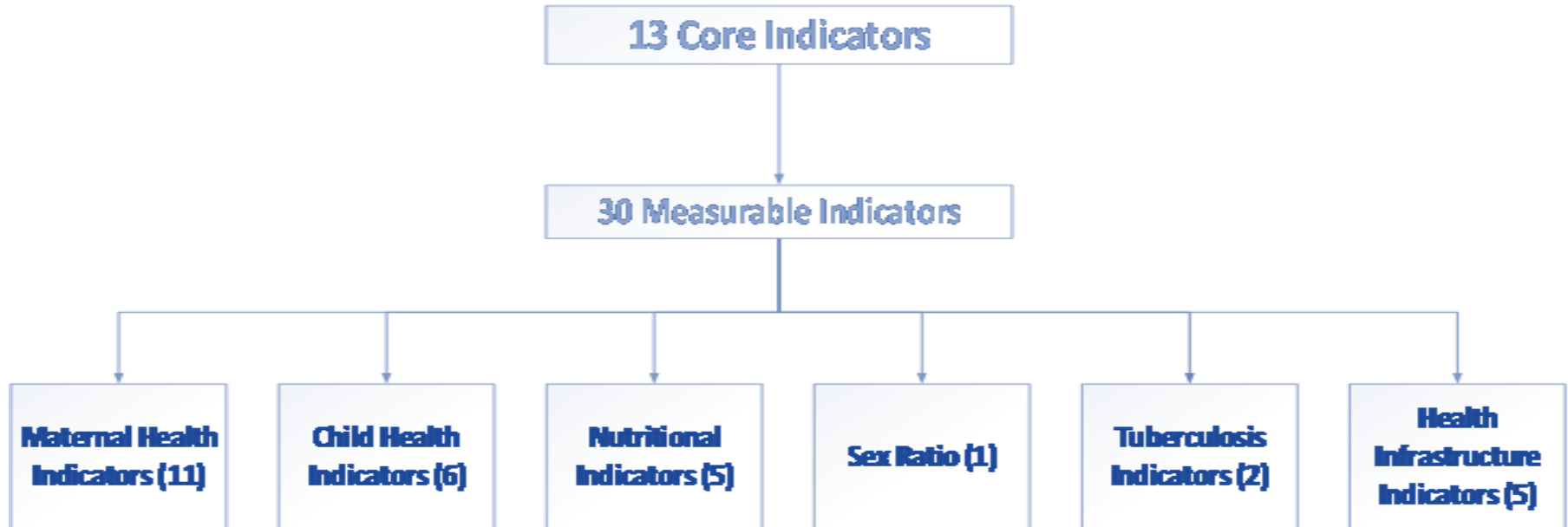
8. Next Steps



NITI Aayog

(National Institution for Transforming India)
Government of India

Health and Nutrition make up 30% of the total weights for ranking



NITI Aayog

(National Institution for Transforming India)
Government of India

1. Indicators – Focus Areas
2. 25 Districts – Location
3. Preliminary Ranking
4. Strategy – Phase wise
5. Approach – Focus Areas
6. Stakeholders – Roles and Responsibilities
7. Organization Structure
8. Next Steps

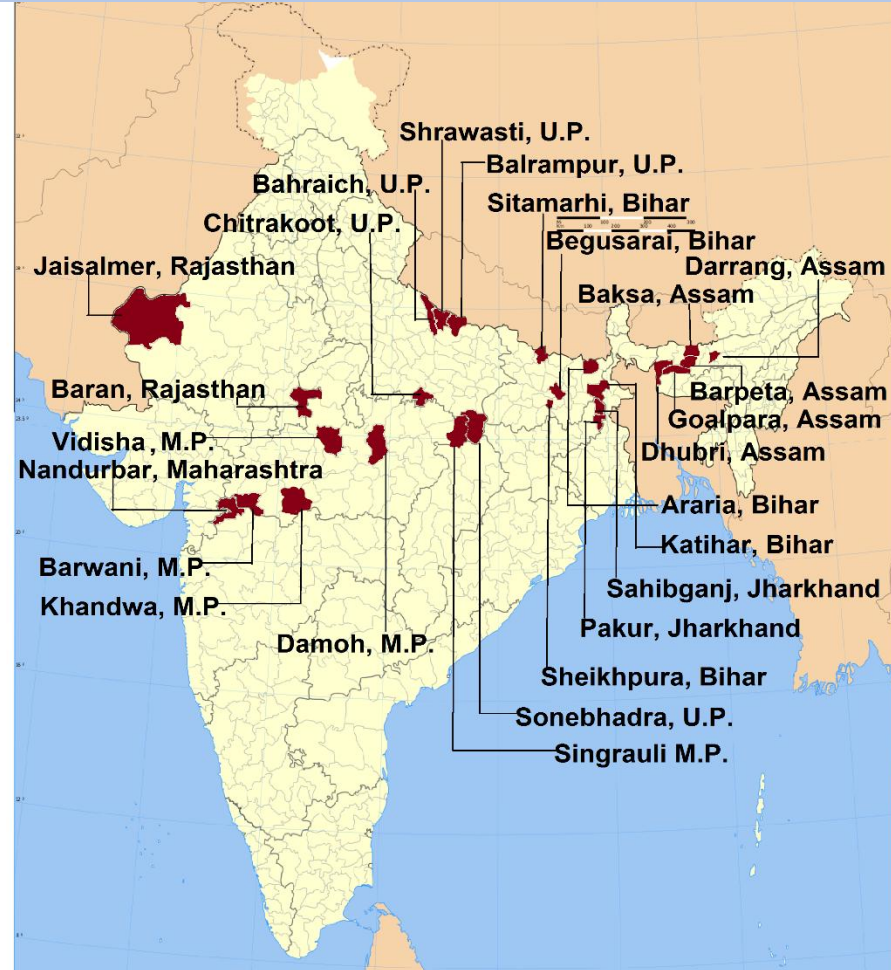


NITI Aayog

(National Institution for Transforming India)
Government of India

We are 25 Districts across 7 States

State	Selected Districts
Assam	5
Bihar	5
Madhya Pradesh	5
Uttar Pradesh	5
Jharkhand	2
Rajasthan	2
Maharashtra	1
Total	25



NITI Aayog

(National Institution for Transforming India)
Government of India

1. Indicators – Focus Areas
2. 25 Districts – Location
3. Preliminary Ranking
4. Strategy – Phase wise
5. Approach – Focus Areas
6. Stakeholders – Roles and Responsibilities
7. Organization Structure
8. Next Steps



NITI Aayog

(National Institution for Transforming India)
Government of India

Pre-baseline Survey using 17 indicators*							
Rank	District	State	Weighted Score	Rank	District	State	Weighted Score
1	Baksa	Assam	65.04	14	Vidisha	Madhya Pradesh	39.84
2	Pakur	Jharkhand	58.95	15	Baran	Rajasthan	39.65
3	Damoh	Madhya Pradesh	55.66	16	Barpeta	Assam	39.09
4	Sheikhpura	Bihar	51.39	17	Singrauli	Madhya Pradesh	38.16
5	Begusarai	Bihar	50.81	18	Darrang	Assam	38.00
6	Chitrakoot	Uttar Pradesh	50.71	19	Nandurbar	Maharashtra	37.03
7	Sahibganj	Jharkhand	45.74	20	Khandwa	Madhya Pradesh	36.90
8	Katihar	Bihar	45.54	21	Sonebhadra	Uttar Pradesh	36.43
9	Araria	Bihar	45.39	22	Shrawasti	Uttar Pradesh	31.77
10	Sitamarhi	Bihar	43.11	23	Jaisalmer	Rajasthan	30.91
11	Barwani	Madhya Pradesh	43.09	24	Balrampur	Uttar Pradesh	30.44
12	Goalpara	Assam	40.63	25	Bahraich	Uttar Pradesh	29.36
13	Dhubri	Assam	40.62				

1. Indicators – Focus Areas
2. 25 Districts – Location
3. Preliminary Ranking
4. **Strategy – Phase wise**
5. Approach – Focus Areas
6. Stakeholders – Roles and Responsibilities
7. Organization Structure
8. Next Steps



NITI Aayog

(National Institution for Transforming India)
Government of India

Vision Board

4 Years



Feb 2018 –
Mar 2018

Phase 1
Field Visits



- Reconnaissance by the NITI Team
- Team deployment by Piramal Swasthya

Apr 2018 –
Jun 2018

Phase 2
Strategy and Design



- Field survey by Independent agencies
- Real time data monitoring
- Design & Diagnosis

Jun 2018 –
Mar 2019

Phase 3
Strengthening interventions



- Strengthening existing interventions
- Policy Changes

Apr 2019 –
Dec 2020

Phase 4
Innovations & Scale Up



- Implementing new interventions
- Policy Changes

Jan 2021 –
Dec 2021

Phase 5
Evaluation



- Consolidation of gains
- New India 2022

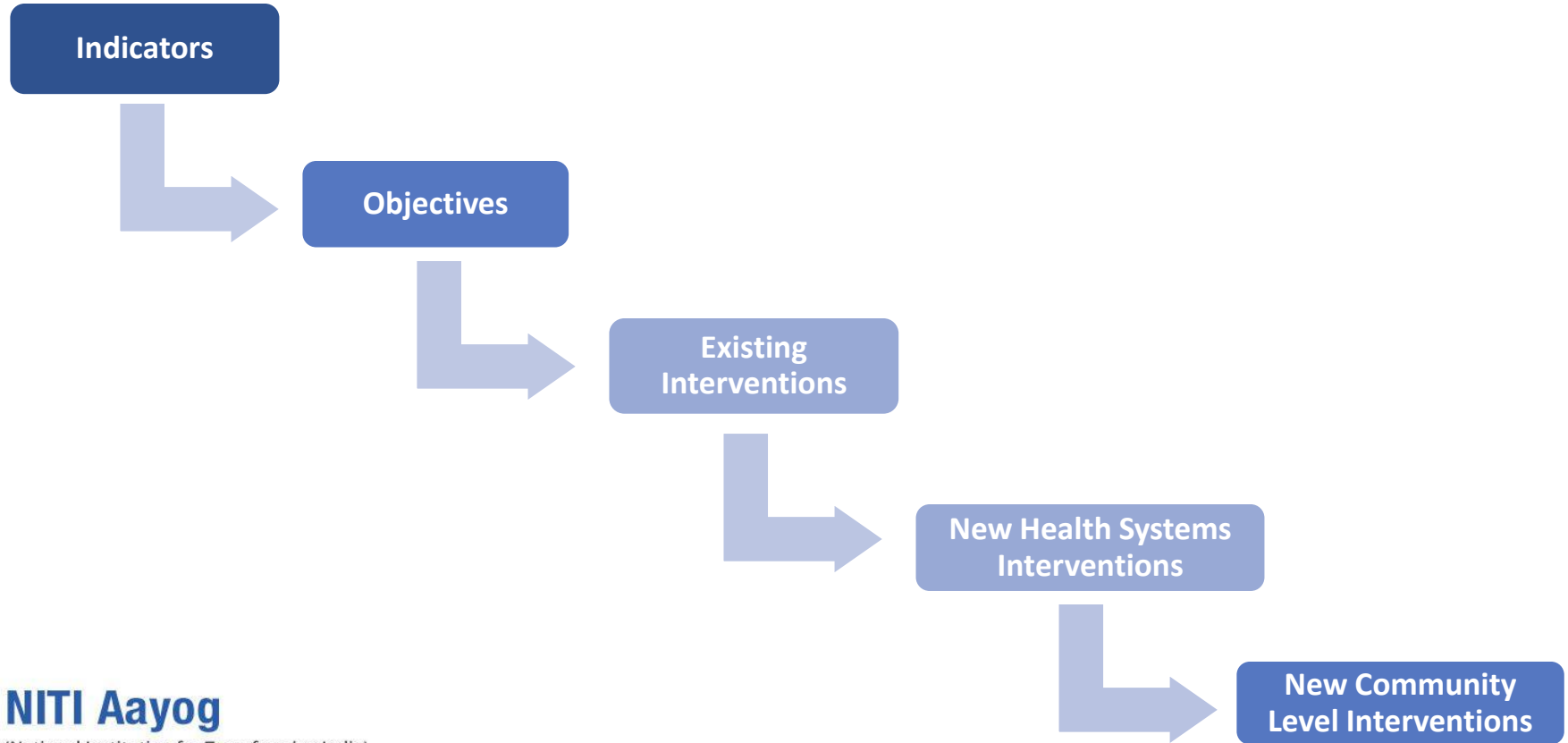
1. Indicators – Focus Areas
2. 25 Districts – Location
3. Preliminary Ranking
4. Strategy – Phase wise
5. **Approach – Focus Areas**
6. Stakeholders – Roles and Responsibilities
7. Organization Structure
8. Next Steps



NITI Aayog

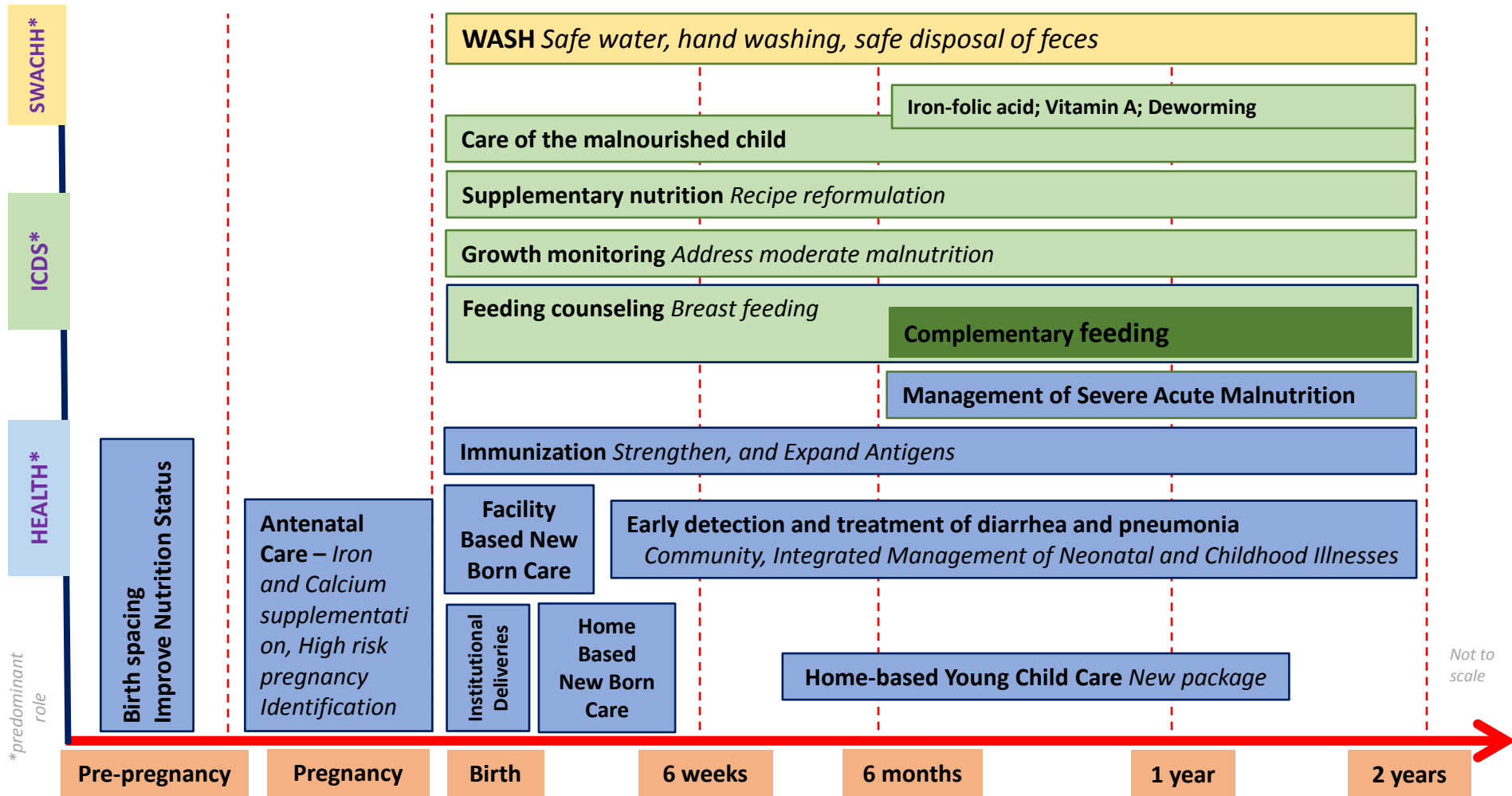
(National Institution for Transforming India)
Government of India

Approach – Indicators to Interventions



NITI Aayog

(National Institution for Transforming India)
Government of India



1. Indicators – Focus Areas
2. 25 Districts – Location
3. Preliminary Ranking
4. Strategy – Phase wise
5. Approach – Focus Areas
6. Stakeholders – Roles and Responsibilities
7. Organization Structure
8. Next Steps



NITI Aayog

(National Institution for Transforming India)
Government of India

Roles and Responsibilities of Stakeholders

NITI Aayog & PIRAMAL Swasthya

1. Policy advocacy & changes
2. Assisting in designing suitable Interventions
3. Project Management
4. Monitoring & Evaluation (*Measure Change*)
5. Technology & Data Analytics

National Departments: Health, NHM, WCD

1. Budget allocation
2. Flexi and untied funds availability
3. Strengthening existing interventions
4. Advocating new interventions

Convergence

State Departments: Health, NHM, WCD

1. Ensuring timely disbursement of funds / budgets
2. Co-ordination of services
3. Adoption of policies
4. Human resources gap filling
5. Improving Procurement Protocol

District Administration

1. Implementation of Interventions – *Strive to create best practices*
2. Delivery of services
3. Generate data and feed into dashboards
4. Feedback

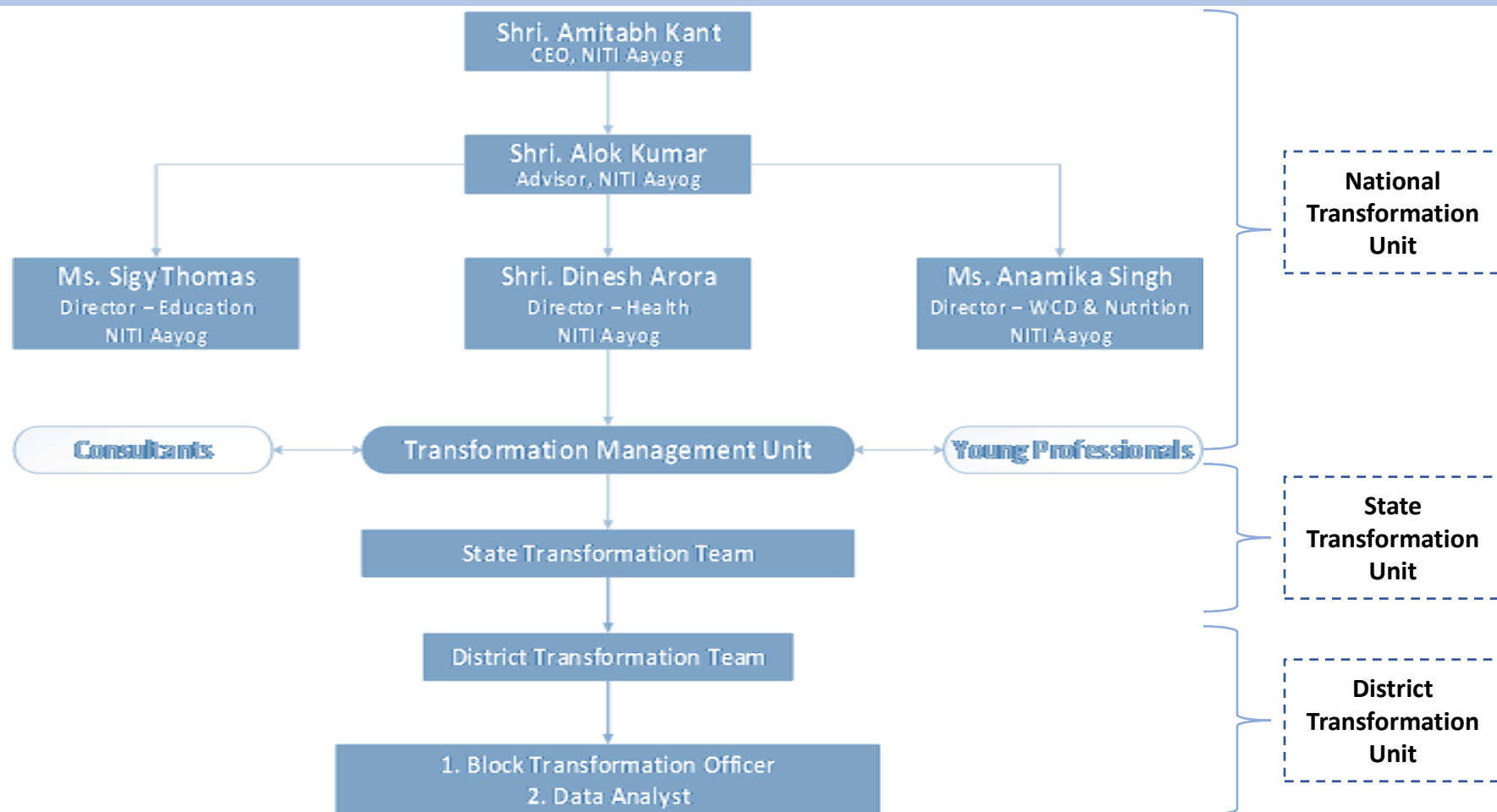
1. Indicators – Focus Areas
2. 25 Districts – Location
3. Preliminary Ranking
4. Strategy – Phase wise
5. Approach – Focus Areas
6. Stakeholders – Roles and Responsibilities
- 7. Organization Structure**
8. Next Steps



NITI Aayog

(National Institution for Transforming India)
Government of India

What do the teams look like?



Providing ~300 additional personnel to DMs

Team at NITI (5)

Public Health Specialist – National
Transformation Manager (1)
Epidemiologist (1)
Nutritionist (1)
Research Analysts (2)

Team at State Headquarters (2)

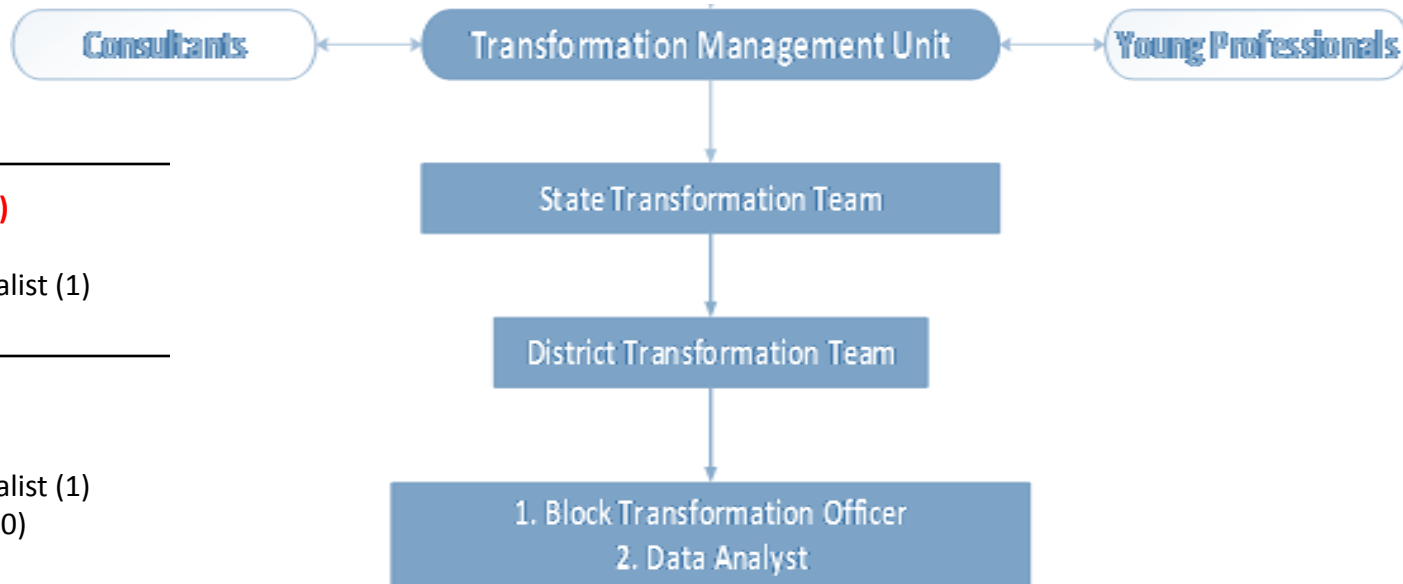
Public Health Operations Specialist (1)
Nutritionist (1)

Team at District Level (12)

Public Health Operations Specialist (1)
Block Transformation Officer (10)
Data Analyst (1)

Team at Block Level (1)

Block Transformation Officer (1)



Staff Strength = 315 - 330

1. Indicators – Focus Areas
2. 25 Districts – Location
3. Preliminary Ranking
4. Strategy – Phase wise
5. Approach – Focus Areas
6. Stakeholders – Roles and Responsibilities
7. Organization Structure
8. Next Steps



NITI Aayog

(National Institution for Transforming India)
Government of India

Next Steps and Timelines for 2018

