

Pivot table

Started: Jan 25 at 10:29pm

Quiz Instructions

Put all answers in decimal form



Question 1

1 pts

$P(\text{strawberry ice cream} \mid \text{female})$



Question 2

1 pts

$P(\text{strawberry Ice Cream and Iphone user})$



Question 3

1 pts

$P(\text{blue eyed BMW driver} \mid \text{redhead})$



Question 4

1 pts

$P(\text{hate math} \mid \text{algebra 1})$

**Question 5****1 pts**

$P(\text{iphone user is born in Louisiana})$

**Question 6****1 pts**

Are blondes more likely to hate math than brown haired folks?

**Question 7****1 pts**

$P(\text{blue eyed person in Algebra 1} \mid \text{born in New Mexico})$

**Question 8****1 pts**

$P(\text{a bald person who drives a green Hyundai})$



Question 9



1 pts

Are iphone users more or less likely to drive Kia's then droid users




EditViewInsertFormatToolsTable

12pt ▾Paragraph ▾|⋮

p



0 words





Question 10

1 pts

P (chocolate ice cream | born in Maine)

Quiz saved at 10:40pm

Submit Quiz