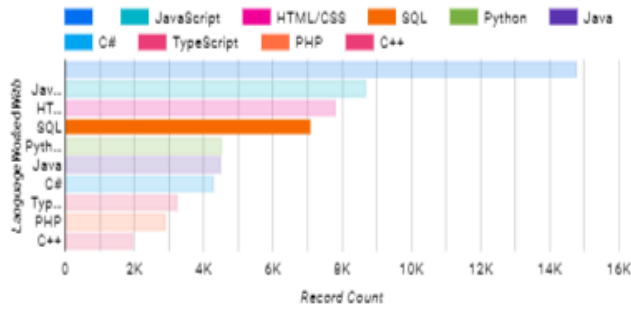
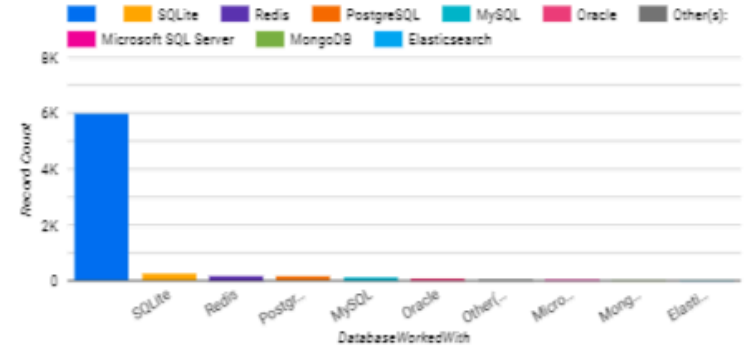


Top 10 LanguageWorkedWith



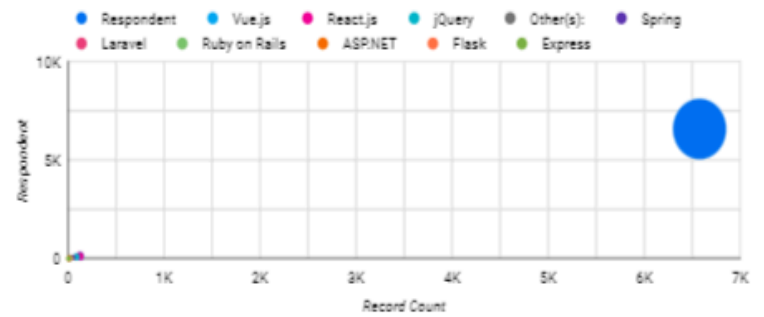
Top 10 DatabaseWorkedWith



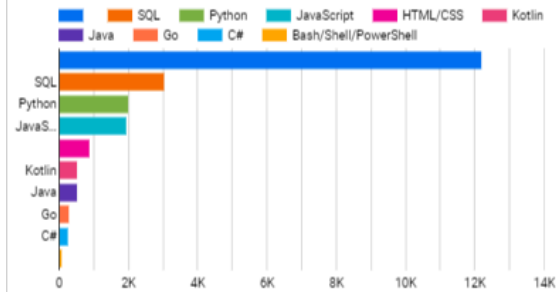
PlatformWorkedWith.



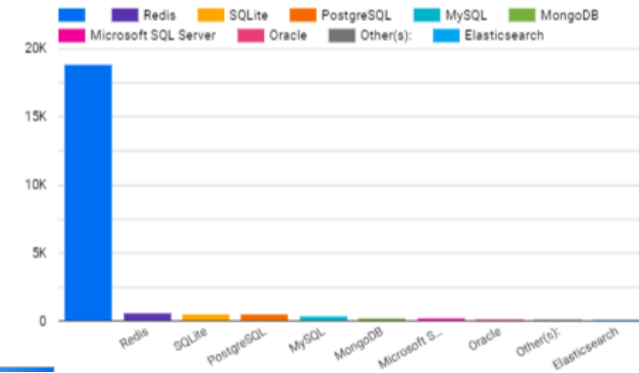
Top 10 WebFrameWorkedWith



Top 10 LanguageDesiredNextYear



Top 10 DatabasesDesiredNextYear



PlatformDesiredNextYear



Treemap visualization showing the distribution of 1000 projects across various technologies. The largest category is 'All' (blue, 0 projects), followed by 'Linux' (grey, 100 projects), 'AWS' (grey, 100 projects), 'Windows' (grey, 100 projects), 'Kubernetes' (grey, 100 projects), 'Android' (grey, 100 projects), 'Google Cloud Platform' (grey, 100 projects), 'Slack' (grey, 100 projects), 'MacOS' (grey, 100 projects), 'Microsoft' (grey, 100 projects), 'iOS' (grey, 100 projects), 'Arduino' (grey, 100 projects), 'WordPress' (grey, 100 projects), 'Heroku' (grey, 100 projects), 'Raspberry Pi' (grey, 100 projects), and 'Docker' (grey, 100 projects).

Gender	Percentage
Man	91.9%
Woman	6.4%
Non-binary, genderqueer, or gender non-conforming	0.4%
Man;Non-binary, genderqueer, or gender non-conforming	0.1%
Woman;Non-binary, genderqueer, or gender non-conforming	0.1%
Woman;Man	0.1%
Woman;Man;Non-binary, genderqueer, or gender non-conforming	0.1%

Respondent Count by Age

