

Dave Ecommerce Sales Dashboard

Qtr 1

Qtr 2

Qtr 3

Qtr 4

All



118K

Sum of Amount

12K

Sum of Profit

1409

Sum of Quantity

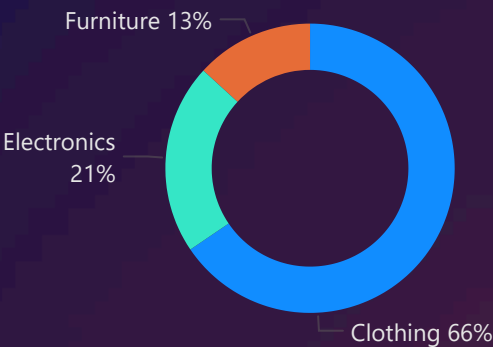
33K

Sum of AOV

Sum of Amount by State



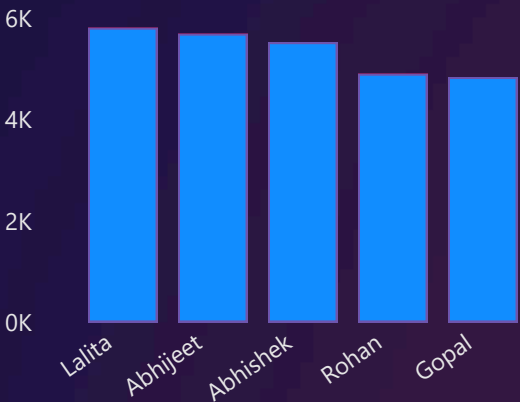
Sum of Quantity by Category



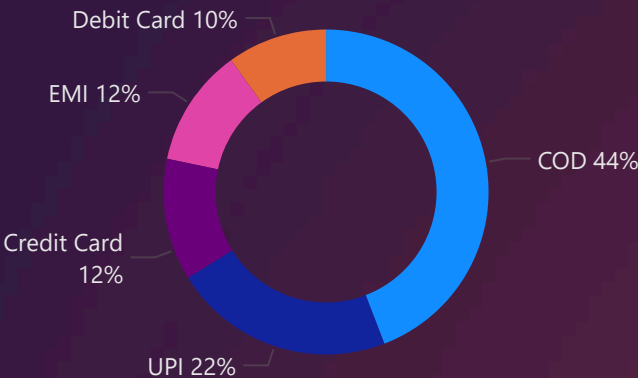
Profit-Loss by Month



Sum of Amount by CustomerName



Sum of Quantity by PaymentMode



Profit by Sub-Category

