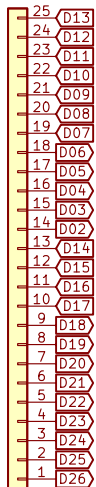


Sheet: AnalogConnections

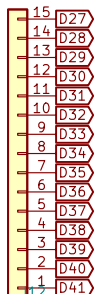
File: Analog.sch

H1
MountingHole

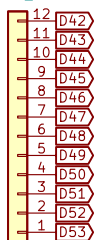
J1
Conn_01x25



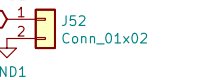
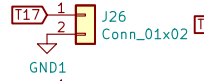
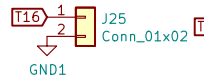
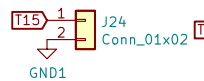
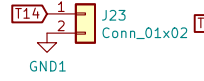
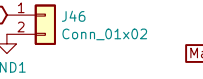
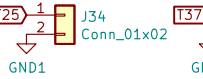
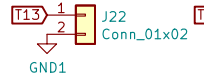
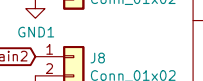
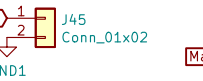
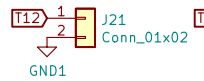
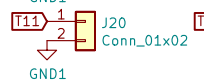
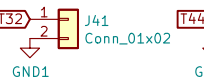
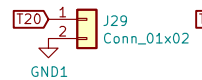
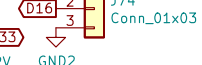
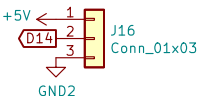
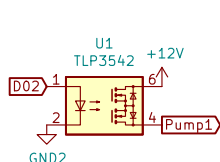
J2
Conn_01x15



Conn_01x12



H4
MountingHole



Sheet: PowerSupply

File: WCPowerSupply.sch

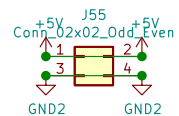
H3
MountingHole

Sheet: /
File: WaterChangeCircuits.sch

Title:

Size: A4
KiCad E.D.A. kicad 5.1.10-88a1d61d5888ubuntu20.04.1

Date:
Rev:
Id: 1/3



Sheet: /PowerSupply/
File: WCPowerSupply.sch

Title:

Size: A4	Date:
KiCad E.D.A. kicad 5.1.10-88a1d61d5888ubuntu20.04.1	

Rev:
Id: 2/3

