

TS configuration by the extension manager

Configure a default user TS and a default page TS with the extension manager!



Version: 0.1.0, 2011-02-26

Extension Key: tsconf

Language: en

Keywords: forAdmins, forDevelopers, forBeginners, forAdvanced

Copyright 2011, Dirk Wildt - Die Netzmacher, <<http://wildt.at.die-netzmacher.de>>

This document is published under the Open Content License
available from <http://www.opencontent.org/opl.shtml>

The content of this document is related to TYPO3

- a GNU/GPL CMS/Framework available from www.typo3.org

Table of Contents

TS configuration by the extension manager	1	Configure pageTS	5
Screen Shot	3	Configure userTS	5
Introduction	4	Further Information	6
What does it do?	4	Other extensions published by Die Netzmacher	6
Install	5	Helpful suggestions	7
		Change log	8

Screen Shot

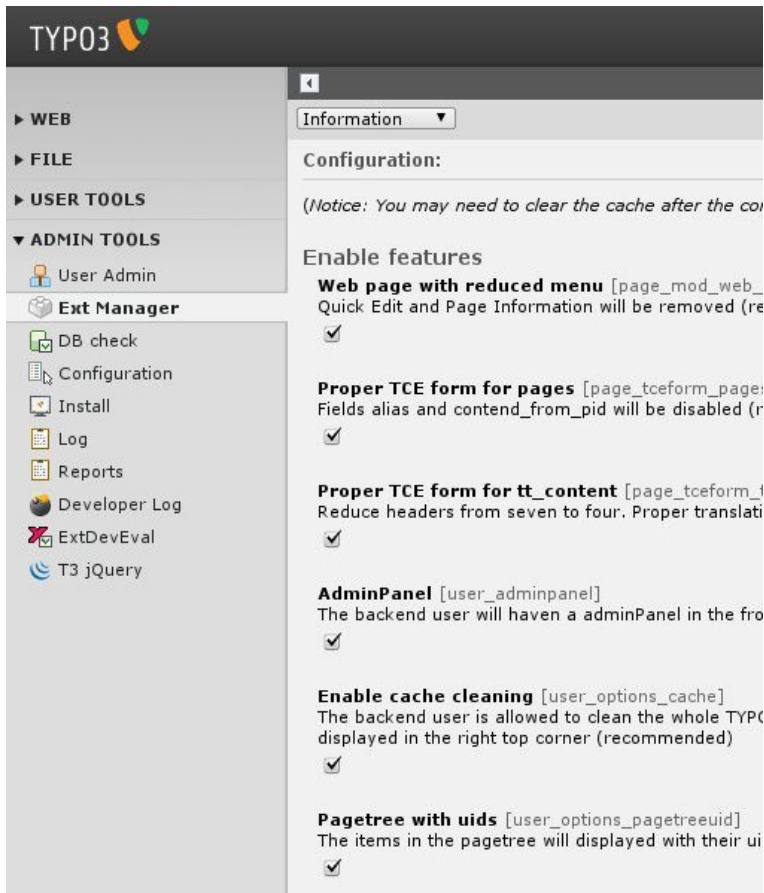


Illustration 1: Configure the userTSconf and pageTSconf with the extension manager

Introduction

What does it do?

This extension offers some TS default configurations for pages and users.

You can enable and disable eight configuration options:

All backend users should

- have an AdminPanel by default
- be able to clean the TYPO3 cache
- will see a page tree with uids
- have activated [Extended view], [Display thumbnails] and [Show clipboard] in all forms of the module "file list"

All pages should display

- a reduced menu in the modul web pages: without the items Quick Edit and Page Information
- forms for pages without the fields alias and content from pid
- forms for content with four headers only and a proper translation
- have activated [Extended view] and [Show clipboard] in all forms of the module "web list"

Install

Install this extension.

Configure pageTS














Configure the default page TS with the extension manager.

Configure userTS

Configure the default user TS with the extension manager.

Further Information

Other extensions published by Die Netzmacher

-  Browser - the TYPO3-Frontend-Engine. The Browser is the fast way for your data to the TYPO3 frontend. It displays content from related tables. You need 1 line TypoScript for a result list with a search form, a record browser and an a-z browser. Images are wrapped self-acting. SEO, Search Engine Optimization, is integrated.
<http://typo3.org/extensions/repository/view/browser/current/>
-  Browser for BZD Staff Directory. List view and single view for the extension BZD Staff Directory. It is out of the box. You can edit the views by TypoScript. You can add fields and whole views.
http://typo3.org/extensions/repository/view/browser_bzdstaffdirectory/current/
-  Green Cars (Grüne Autos) - Database optimized for ecological cars. It is a case study and demonstrates, how to get a complex database with the browser (see above) in three hours only.
http://typo3.org/extensions/repository/view/green_cars/current/
-  Jobmarket is a catalogue with job offers. Views, the a-z-browser, the page-browser, the search, social bookmarks and a lot of other stuff can configured by the Browser plugin with the mouse. Job Market hasn't any PHP code, it should be easy to adapt it to your needs.
http://typo3.org/extensions/repository/view/job_market/current/
-  Juridat - Database for Juridical Data. Juridat provides a juridical data base with backend functionality. Juridat is out of the box. It is a teamwork with the Browser.
<http://typo3.org/extensions/repository/view/juridat/current/>
-  logical_form: A frontend plugin for evaluating forms. I.e you can evaluate mail addresses.
http://typo3.org/extensions/repository/view/logical_form/current/
-  Organiser provides a lot of features for handle news, events, staff, headquarters, locations, repertoire, workshops and a calendar. Sell your online tickets! Available from April of 2011
<http://typo3-organiser.de/>
-  Majordomo: For subscribing to and unsubscribing from a majordomo mailing list.
<http://typo3.org/extensions/repository/view/majordomo/current/>
-  Quick Shop (extkey: quick_shop): The fastest shop in the history of TYPO3. Install it with one mouse click only! Quick Shop is based on the browser (see above) and powermail.
http://typo3.org/extensions/repository/view/quick_shop/current/
-  seo_dynamic_tag: Search Engine Optimisation. You can generate values dynamically with this extension especially for the <title>-tag, for the <meta>-tag description and the <meta>-tag keywords.
http://typo3.org/extensions/repository/view/seo_dynamic_tag/current/
-  tt_news Marker (extkey: ttnews_marker) enables to add any marker to a tt_news HTML template including links. Any marker has the std_wrap property.
http://typo3.org/extensions/repository/view/ttnews_marker/current/
-  tt_news select configuration (extkey: ttnews_selectconf) enables to select tt_news by any SQL clause. The extension adds an andWhere clause to the SQL query of the tt_news plugin. I. e. it is possible to display tt_news items in dependence on the ownership of a fe_user.
http://typo3.org/extensions/repository/view/ttnews_selectconf/current/
-  Wine Catalogue provides a data base for wine with regions, wineries, styles, variety and ageing among others. It is localized. English, German and Spanish ist of the box. Wine based on the extension browser (see above).
<http://typo3.org/extensions/repository/view/wine/current/>

Helpful suggestions

If you have helpful suggestions please send a mail to <http://wildt.at.die-netzmacher.de>

Change log

- 0.1.0 **New Features**
 - * Module web list: activate Extended view and Show clipboard by default
 - * Module file list: activate Extended view, Display thumbnails and Show clipboard by default

- 0.0.7 **Corporate Design**
 - * Icon is moved to TYP03 icon

- 0.0.6 **Improvement**
 - * Added to user TSconf: options.clearCache.pages

- 0.0.5 **Bugfix**
 - * Proper Manual

- 0.0.4 **Publishing**

- 0.0.1 **Initial release**