

i DATASET!

FILEHOMEINSERTPAGE LAYOUTFORMULASDATA REVIEWVIEW

Calibri11A AWrap TextGeneral

B I U Bold Italic Underline Font Alignment Number Styles Cells Editing

Conditional Formatting as Table Styles

AutoSum

Find & Select

BF104


	B	E	G	I	J	K	L	M	N	O	P	Q	R	S	T	U	V	W	X	Y	Z	AA	AB	AC	AD	AE	AF	AG	AH	AI	AJ	AK				
1	Time	Home	Draw	True	Draw	True	Draw	True	Draw	True	Draw	True	Draw	True	Draw	True	Draw	True	Draw	True	Draw	True	Draw	True	Draw	True	Draw	True	Draw	True	Draw	True	Draw	True		
2	21:45	Auxerre	Yeuville	27	18	27	3.70	2.78	2.70	3.2	3.28	2.22	NET	NET	0.17	0.17	0.17	0.17	0.17	0.17	0.17	0.17	0.17	0.17	0.17	0.17	0.17	0.17	0.17	0.17	0.17	0.17	0.17			
3	West Ham	Sunderland	42	18	22	2.88	2.78	4.58	5.66	5.65	5.35	NET	NET	0.218	0.218	0.438	0.402	0	2	AWAY	8.16	2.18														
4	Thames	Port Vale	51	34	15	1.96	2.94	4.67	1.44	4.9	9.4	NET	NET	0.486	0.44	1.304	1.708	1	1	DRAW	3.9	5.15														
5	Westerlo	Anderslecht	48	34	18	2.08	2.94	5.54	3.85	2.4	5.5	NET	NET	0.224	0.224	1.903	1	1	DRAW	3.4	7.75															
6	Wacker Tuzl	Rapud Vienne	31	18	33	3.23	2.48	3.33	3.8	3.25	2.48	NET	NET	0.218	0.218	0.218	1.348	0	3	AWAY	-1	6.75														
7	21:45	Bulls	Blues	51	18	23	1.84	3.57	4.76	1.3	1.4	9.75	NET	NET	0.168	1.0475	1.6355	1.7035	2	1	HOME	-2	4.75													
8	9:30	Rads	Cats	33	34	32	3.88	2.94	3.88	3	3.25	2.3	NET	NET	0.305	0.305	3.8885	1	3	AWAY	-1	3.75														
9	19:00	Crusaders	Sharks	25	16	39	4.00	2.78	2.56	4.35	3.5	1.8	NET	NET	0.0875	0.26	0.3475	4.236	1	2	AWAY	-2	1.75													
10	Admira Wacker	Graz	51	33	21	1.96	3.57	4.76	1.75	0	4.236	1	NET	NET	0	0	4.236	0	5	AWAY	0	1.75														
11	Austria Vienna	Mattersburg	12	32	54	8.33	3.33	1.79	6.25	4.25	1.5	NET	NET	0.228	0.228	4.584	0	5	AWAY	-1	0.75															
12	Superfund	Salzburg	31	18	31	2.23	2.62	2.23	4	3.4	1.9	NET	NET	0.24	0.242	0.532	5.094	0	2	AWAY	-2	-1.25														
13	Sturm Graz	Bregenz	20	16	34	3.33	2.78	2.94	4.15	3.45	1.87	NET	NET	0.245	0.242	0.487	5.543	1	1	DRAW	1.45	0.2														
14	CSA	Mons	42	31	29	2.50	2.23	3.45	1.9	3.45	3.9	NET	NET	0.0695	0.332	0.2005	5.7225	1	1	DRAW	1.45	1.65														
15	21:05	Gent	Oostende	55	32	12	1.82	1.33	7.69	1.36	4.6	5.5	NET	NET	0.472	0.305	0.577	6.3605	5	1	HOME	-2	-0.35													
16	Iskhan	Slant	29	16	35	3.45	2.78	2.86	3.6	3.35	2.82	NET	NET	0.044	0.206	0.25	6.6305	2	1	HOME	1.6	1.25														
17	22:00	Luton Town	Swansea	30	16	74	1.32	2.78	2.94	3.4	3.35	2.1	NET	NET	0.02	0.206	0.226	6.5365	1	2	AWAY	-2	-0.75													
18	Monstern	Club Brugge	57	34	19	1.75	4.37	5.26	1.6	7	34	NET	NET	0.60	1.64	2.34	9.1765	4	1	HOME	-2	-2.75														
19	21:00	Standard	Sint-Truiden	43	30	27	2.33	3.33	3.70	1.85	3.55	4.35	NET	NET	0.065	0.1745	0.2395	9.416	2	2	DRAW	1.55	-1.2													
20	21:00	Strombeek	Lierse	17	18	52	5.88	3.85	1.75	5.4	4.15	1.55	NET	NET	0.079	0.079	9.495	3	3	DRAW	2.15	1.95														
21	21:30	Ceske Budejovice	Opava	28	21	10	1.32	4.76	10.00	1.32	4.6	5.5	NET	NET	0.2222	0.2222	9.7222	0	0	DRAW	-1	0.95														
22	21:30	Sigma Olomouc	Spice Prague	47	29	24	2.33	3.45	4.17	1.27	7	13.55	NET	NET	1.03	1.345	3.378	11.0212	1	0	HOME	-2	-1.05													
23	20:00	Steven Liberec	FCI	44	30	26	2.27	3.33	3.85	1.75	3.85	4.85	NET	NET	0.095	0.261	0.356	11.4572	2	0	HOME	-2	-1.05													
24	2:10	Shi	Strepas	47	29	24	2.18	4.45	4.17	2.25	9	3.4	NET	NET	0.0575	0.0575	11.5347	0	2	AWAY	-1	-4.05														
25	9:30	HK	Delfin	32	37	31	3.33	2.70	3.23	2.95	3.25	2.7	NET	NET	0.2605	0.2605	11.7172	1	0	HOME	-1	-5.05														
26	17:00	Dijon	Vogly	52	27	31	1.92	0.70	4.76	1.57	4	6.3	NET	NET	0.08	0.302	0.382	14.0982	0	0	DRAW	2	-3.05													
27	Aarhus Fremad	Brekand	33	16	32	3.08	2.88	3.12	2.25	3.9	3.3	NET	NET	0.155	0.056	0.711	14.3302	0	0	DRAW	1.8	-1.75														
28	Gillingham	Kiddering	40	18	24	2.82	2.78	4.17	1.6	5.75	6.2	NET	NET	0.16	0.482	0.828	15.1482	1	1	DRAW	1.75	0														
29	Jersey	Kalundborg	45	30	25	2.22	6.33	4.00	1.9	3.3	4.45	NET	NET	0.1125	0.1125	15.2807	2	1	HOME	-1	-1															
30	Walsby	1913	28	18	31	3.08	2.78	3.23	3.3	3.25	3.25	NET	NET	0.17	0.0075	0.2775	15.4382	1	0	HOME	-2	-8														
31	18:00	Bradford	Ramsay	32	18	42	3.18	2.78	3.18	8.65	3.3	2.1	NET	NET	0.368	0.188	0.184	15.7942	0	1	AWAY	-2	-4													
32	19:30	Birmingham	Blackburn	27	30	42	3.79	3.33	2.93	4.3	3.84	1.99	NET	NET	0.367	0.364	0.271	16.0652	0	1	AWAY	-2	-7													
33	13:30	Barns	Chelsea	32	58	50	3.18	3.63	3.83	2.45	3.3	2.4	NET	NET	0.254	0.254	16.8192	2	1	DRAW	3.8	-4.7														
34	14:00	Fulham	Burnon	32	18	32	3.18	2.78	3.18	2.05	3.4	8.45	NET	NET	0.224	0.204	0.328	16.8472	1	0	HOME	-2	-4.7													
35	15:00	Livingston	Millersbrough	38	32	29	2.84	3.18	3.46	2.05	3.15	3.8	NET	NET	0.008	0.121	0.139	16.7882	1	0	HOME	-2	-4.7													
36	15:30	Manchester City	Portsmouth	60	25	15	1.67	4.00	6.67	1.35	5	8	NET	NET	0.25	0.2	0.45	17.2382	2	1	HOME	-2	-10.7													
37	Newcastle	Crystal Palace	38	16	31	3.08	2.78	3.23	3.3	3.45	2.22	NET	NET	0.088	0.242	0.321	17.5872	1	0	HOME	3.8	-9.4														
38	16:00	Southampton	Norwich	27	30	42	3.79	3.33	2.93	4.3	3.84	1.99	NET	NET	0.006	0.006	17.5722	3	1	HOME	-1	-18.4														
39	16:00	Barnsley	Coventry	32	37	31	3.33	2.70	3.23	3.6	3.3	2.09	NET	NET	0.352	0.221	0.373	17.9452	1	2	AWAY	-2	-12.4													
40	Bradford	Bournemouth	32	37	31	3.33	2.70	3.23	3.8	4.4	5	NET	NET	0.702	1.48	2.182	20.1272	2	4	AWAY	6	-4.4														
41	16:01	Bristol City	Doncaster	21	18	53	4.76	3.57	1.96	5.25	3.55	1.65	NET	NET	0.1005	0.1005	20.2297	1	0	HOME	6.25	-1.15														
42	16:30	Cheltenham	Oldham	31	18	31	3.23	2.63	3.23	3	3.3	2.4	NET	NET	0.354	0.254	20.4837	0	2	AWAY	-1	-1.15														
43	17:30	Hartlepool	Walsal	28	37	36	3.57	2.70	2.76	3.5	3.5	2.00	NET	NET	0.295	0.295	20.7787	2	0	HOME	-1	-4.15														
44	18:00	Huddersfield	Swindon	25	30	45	4.00	3.33	2.22	6.5	4.5	1.47	NET	NET	0.625	0.25	0.975	21.7537	3	2	HOME	4.5	0.35													
45	Hull	Sheff Wed	54	27	19	1.85	3.70	2.56	1.72	3.65	5	NET	NET	0	0	21.7537	5	0	HOME	-1	0.35															
46	0:00	Luton	Bradford	27	30	42	3.79	3.33	2.93	4	3.45	1.69	NET	NET	0.08	0.005	0.115	21.8687	3	2	HOME	2	2.15													
47	0:00	Peterborough	Millersbrough	40	31	29	2.50	2.23	3.45	1.8	3.4	4.6	NET	NET	0.116	0.334	0.45	22.3357	1	2	AWAY	2.6	4.95													

Sheet1


INGREDIENTES

Datos

Red neuronal (Estructura)



Entrenamiento



RN lista para
predecir

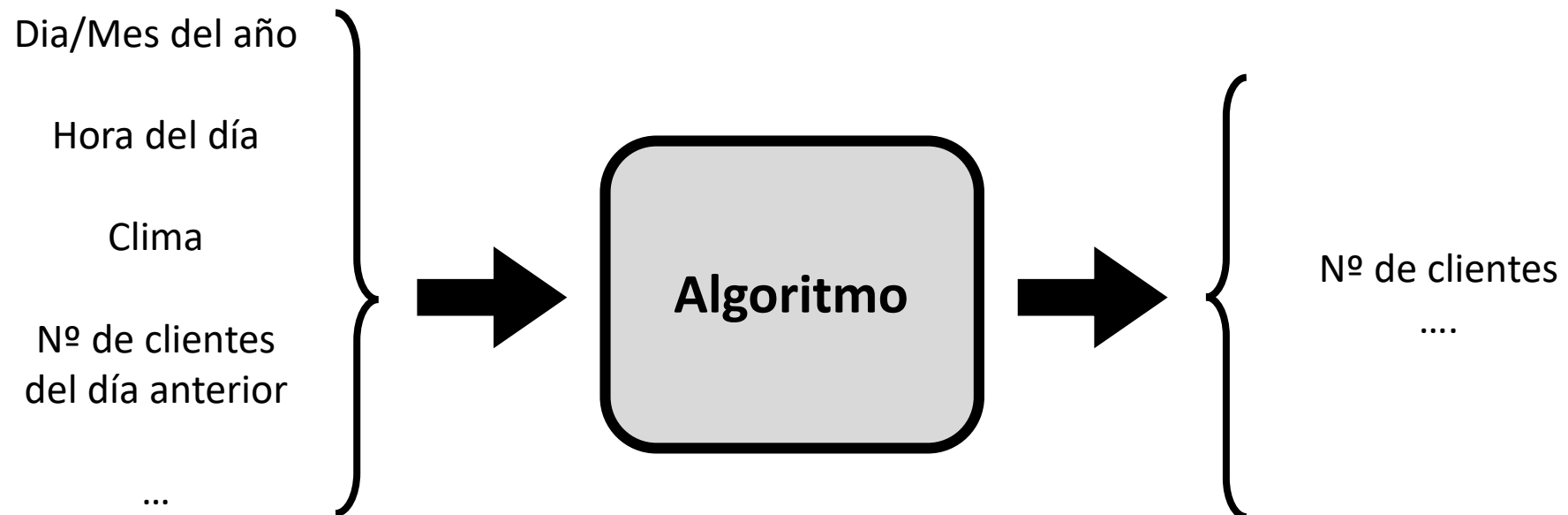


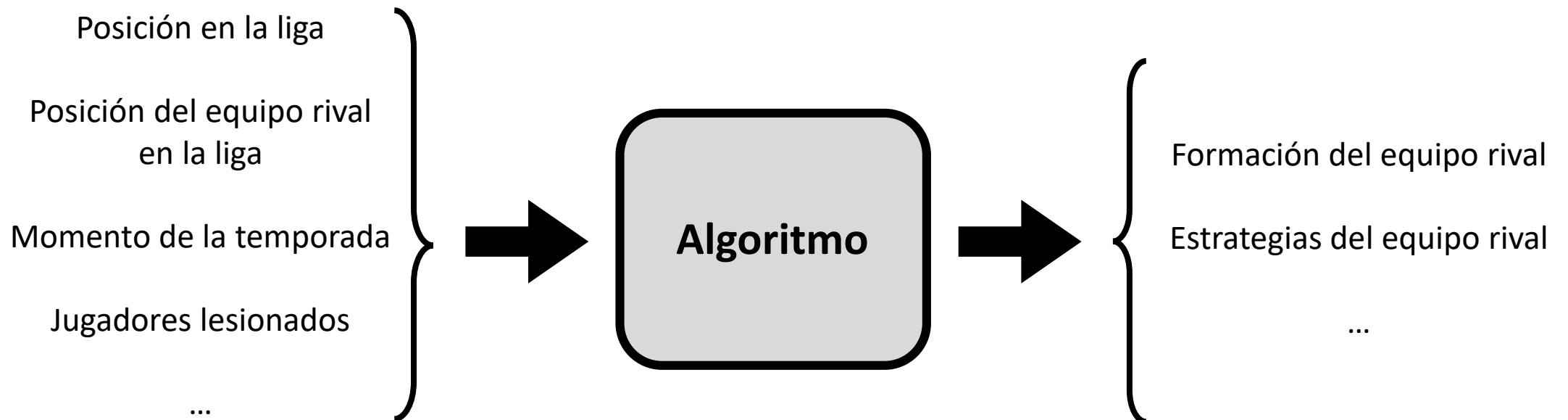
RN entrenada

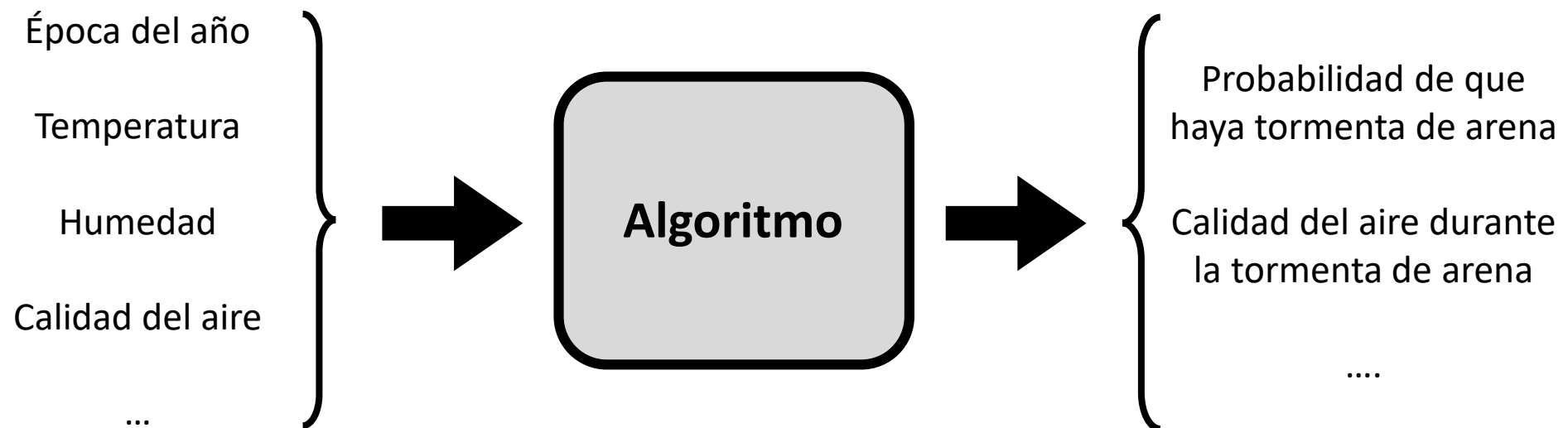


RN sin entrenar











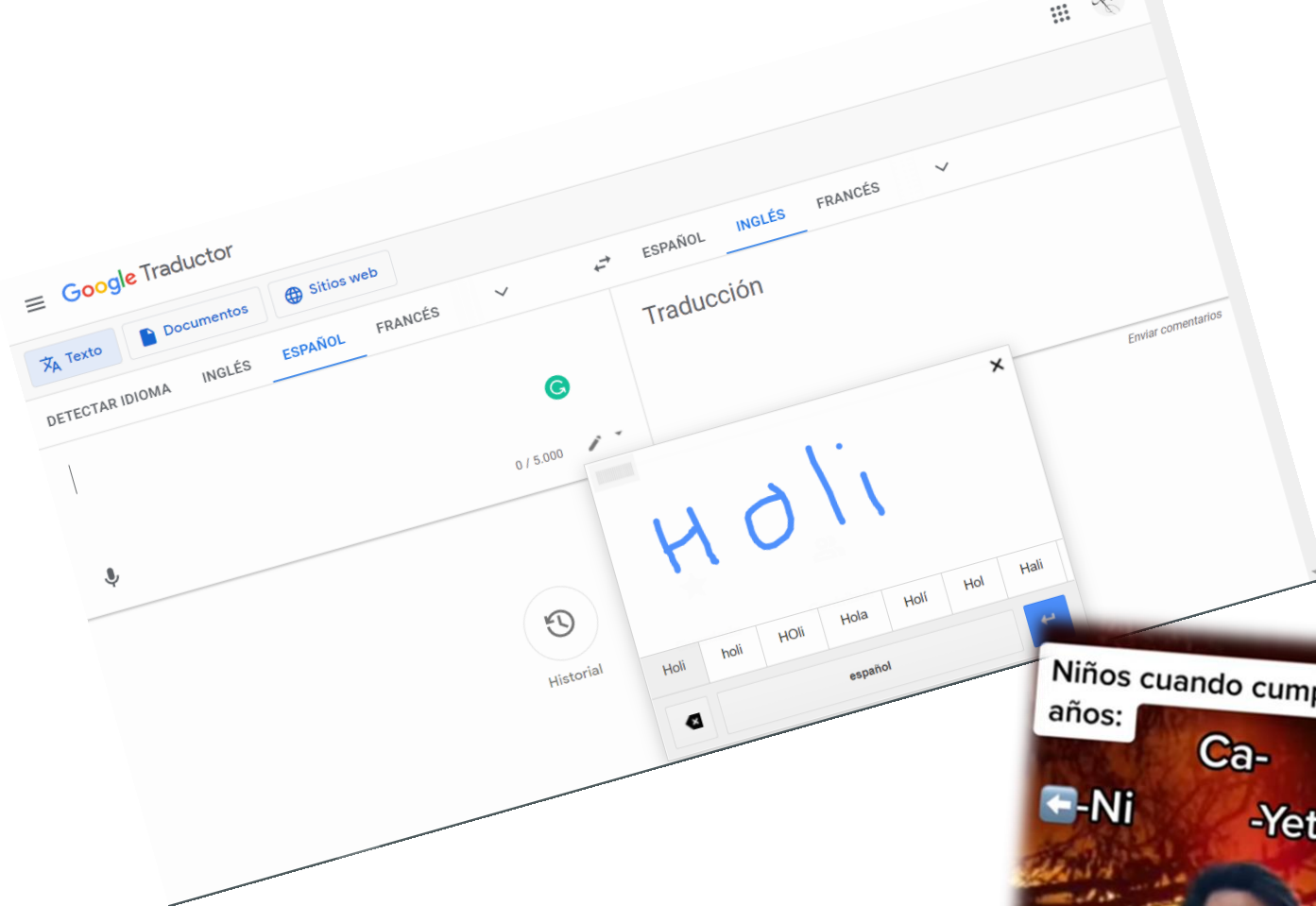
Inteligencia Artificial en la investigación en Física

17K views • 2 years ago




Instituto de Física Teórica IFT

La inteligencia artificial y los algoritmos nos rodean... ¡también en la investigación en Física!



Select all squares with
traffic lights
If there are none, click skip



SKIP

