

Job Applications Analytics – David Han

End-to-End Job Application Funnel Dashboard (Google Sheets→ Snowflake → Looker Studio)

Aug 4, 2025 - Sep 2, 2025

Total Applications

24

Interview Rate

29.17%

Offer Rate

25.00%

Referral Rate

25.00%

Active Applications

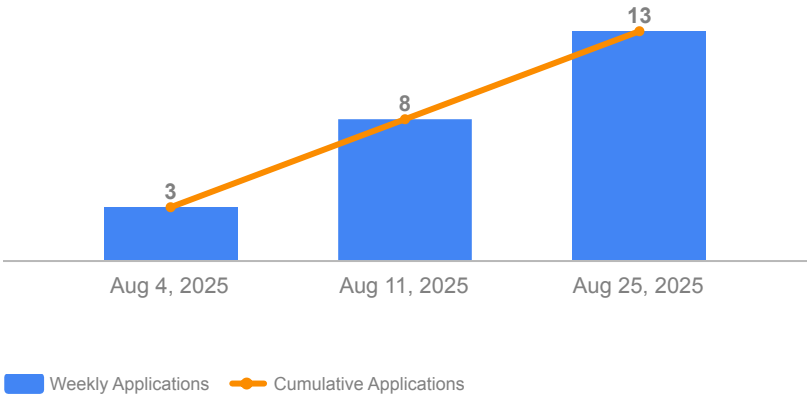
8

New Applications (7d)

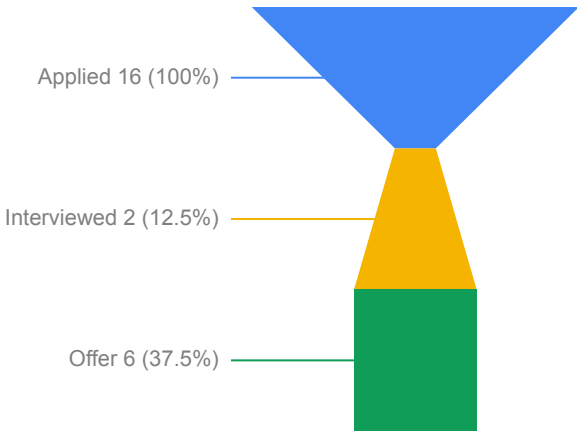
0

↓ -13 vs previous period

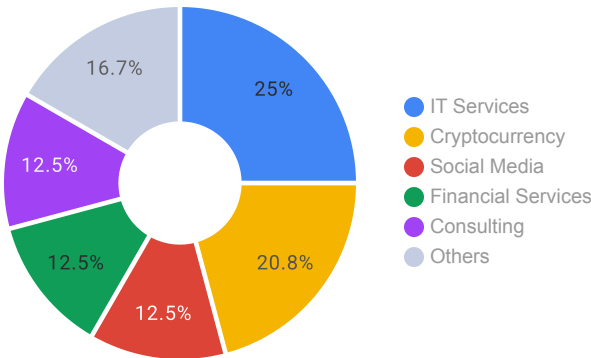
Weekly & Cumulative Applications Trend



Application Conversion Funnel



Applications by Industry




Smart Rankings

Ranking metric: Most Applications

Reset filters

Company	Applications	Avg Compens...	Rejections
Google	7	141.3K	1
TikTok	3	119.9K	2
Meta	3	125.7K	3
Coinbase	2	117.6K	3
The ABK Group, L...	2	140.5K	4
1 - 5 / 11			< >

Top Roles Applied



Application Details

Applied Date ▾	Company	Role Title	Status	Interview Status	Source	COMPENSATION
Aug 25, 2025	Google	Business Intelligence Ana...	Reject	Not Interviewed	Handshake	\$97,019.00
Aug 25, 2025	Google	Entry Level - Wealth Man...	Offer	Interviewed	Indeed	\$112,364.00
Aug 25, 2025	Coinbase	Financial Analyst, Marketi...	Reject	Not Interviewed	Indeed	\$96,896.00
Aug 25, 2025	Coinbase	Business Operations & St...	Offer	Not Interviewed	Handshake	\$138,335.00
Aug 25, 2025	Google	Entry Level - Wealth Man...	Offer	Interviewed	LinkedIn	\$137,513.00
Aug 25, 2025	Apple	Financial Analyst, Marketi...	Reject	Not Interviewed	Indeed	\$96,896.00
Aug 25, 2025	Meta	TikTok Shop - Anti-Fraud ...	Reject	Not Interviewed	LinkedIn	\$103,093.00
Aug 25, 2025	Google	Entry Level - Wealth Man...	Offer	Interviewed	LinkedIn	\$246,672.00
Aug 25, 2025	Google	Entry Level - Wealth Man...	Offer	Interviewed	Indeed	\$164,972.00
1 - 10 / 23						< >