



## Filters

region  
division

All  
All

## Market

### Performance Vs Target

All Value in Usd

Country	2019	2020	2021	2021 - Target	%
Australia	3.9M	10.7M	21.0M	-2.2M	-10%
Austria		0.1M	2.8M	-0.3M	-10.50%
Bangladesh	0.5M	2.3M	7.0M	-0.7M	-9.35%
Canada	4.8M	12.2M	35.1M	-5.1M	-12.63%
China	1.4M	5.4M	22.9M	-2.1M	-8.28%
France	4.0M	7.5M	25.9M	-2.2M	-7.78%
Germany	2.6M	4.7M	12.0M	-1.5M	-11.29%
India	30.8M	49.8M	161.3M	-9.6M	-5.59%
Indonesia	2.5M	6.2M	18.4M	-2.4M	-11.45%
Italy	2.9M	4.5M	11.7M	-1.0M	-8.22%
Japan		1.9M	7.9M	-0.3M	-3.96%
Netherlands	0.2M	3.4M	8.0M	-0.7M	-7.59%
Newzealand		2.0M	11.4M	-1.4M	-10.95%
Norway		2.5M	13.7M	-1.4M	-9.50%
Pakistan	0.6M	4.7M	5.7M	-0.5M	-8.48%
Philippines	5.7M	13.4M	31.9M	-2.5M	-7.27%
Poland	0.4M	2.8M	5.2M	-0.9M	-15.35%
Portugal	0.7M	3.6M	11.8M	-0.5M	-4.12%
South Korea	12.8M	17.3M	49.0M	-4.4M	-8.18%
Spain		1.8M	12.6M	-1.8M	-12.39%
Sweden	0.1M	0.2M	1.8M	-0.2M	-10.00%
United Kingdom	2.0M	8.1M	34.2M	-3.0M	-8.02%
USA	11.5M	31.9M	87.8M	-10.2M	-10.44%
<b>Grand Total</b>	<b>87.5M</b>	<b>196.7M</b>	<b>598.9M</b>	<b>-54.9M</b>	<b>-8.40%</b>













## Filters

region  
division  
customer

All  
All  
All

## Top 10 Products

All Value are in Usd

Product	2020	2021	2021 vS 2020
AQ Electron 4 3600 Desktop Processor	3.0M	19.4M	 641.3%
AQ GT 21	0.8M	4.4M	 561.1%
AQ Home Allin1	0.7M	5.2M	 769.0%
AQ LION x1	0.0M	0.8M	 1719.5%
AQ LION x2	0.1M	0.9M	 1768.9%
AQ LION x3	0.1M	1.2M	 1792.3%
AQ Mx NB	0.0M	1.4M	 5723.5%
AQ Pen Drive DRC	0.6M	3.8M	 587.7%
AQ Smash 2	0.4M	11.2M	 2589.5%
AQ Zion Saga	0.7M	3.6M	 528.5%
<b>Grand Total</b>	<b>6.4M</b>	<b>52.0M</b>	<b>808.0%</b>



Filters

region All  
customer All

Division Level Filter

All Value are in Usd

Division	2020	2021	2021 vS 2020	
N & S	51.4M	94.7M	<div></div>	184.4%
P & A	105.2M	338.4M	<div></div>	321.5%
PC	40.1M	165.8M	<div></div>	413.7%
Grand Total	196.7M	598.9M		304.5%



Filters

region	All
customer	All

Product	Qtys
AQ Gamers	3.4M
AQ Gamers Ms	4.0M
AQ Master wired x1 Ms	4.2M
AQ Master wireless x1	3.4M
AQ Master wireless x1 M	4.1M
<b>Grand Total</b>	<b>19.0M</b>

Top 5 Product Qty

All Value are in Usd

Filters

region	All
customer	All

Product	Qtys
AQ Gamer 1	51.7K
AQ GEN Z	63.1K
AQ Home Allin1	15.2K
AQ HOME Allin1 Gen 2	8.9K
AQ Smash 2	36.0K
<b>Grand Total</b>	<b>174.9K</b>

Bottom 5 Product Qty

All Value are in Usd



## Filters

region  
customer

All  
All

## New Products - 2021

All Value are in Usd

Product	2020	2021
AQ Clx3		4.4M
AQ Electron 3 3600 Desktop Processor		14.2M
AQ Gen Y		19.5M
AQ GEN Z		11.7M
AQ HOME Allin1 Gen 2		3.5M
AQ Lumina Ms		4.2M
AQ Marquee P3		4.9M
AQ Marquee P4		1.7M
AQ Maxima Ms		13.7M
AQ MB Lito		2.8M
AQ MB Lito 2		2.3M
AQ Qwerty		22.0M
AQ Qwerty Ms		15.4M
AQ Trigger		20.7M
AQ Trigger Ms		17.9M
AQ Wi Power Dx3		17.2M
<b>Grand Total</b>		<b>176.2M</b>



# AltIQ Hardwares

## Filters

region	All
customer	All

Product	2021
Canada	35.1M
India	161.3M
South Korea	49.0M
United Kingdom	34.2M
USA	87.8M
<b>Grand Total</b>	<b>367.2M</b>

## Top 5 Country - 2021

All Value are in Usd