

# SALES ANALYSIS | AMAZON PRODUCT

## FILTER

Product Category

All

Quarter

All

\$2.18M

Ytd Sales

\$811K

QTD Sales

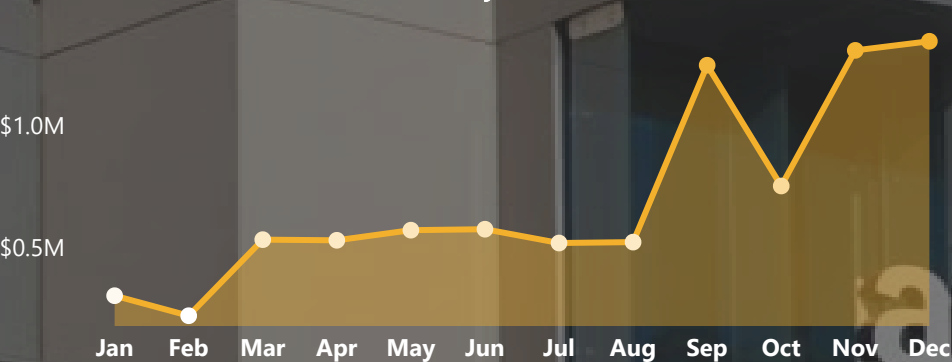
27.75K

YTD Product sold


19.42M

YTD Reviews

Sales by Month




Sales by Week



Sales by Product Category

Product Category	Ytd Sales	QTD Sales	%Ytd Sales
Toys	\$110,839.00	\$30,382	5.09%
Mobile & Accessories	\$39,178.00	\$39,178	1.80%
Men Shoes	\$940,266.00	\$325,090	43.18%
Men Clothes	\$357,644.00	\$136,700	16.42%
Car Accessories	\$237,290.00	\$91,359	10.90%
Camera	\$492,521.00	\$188,381	22.62%
Total	\$2,177,738.00	\$811,090	100.00%

Ytd Sales by Product Description



YTD Reviews by Product Description

