

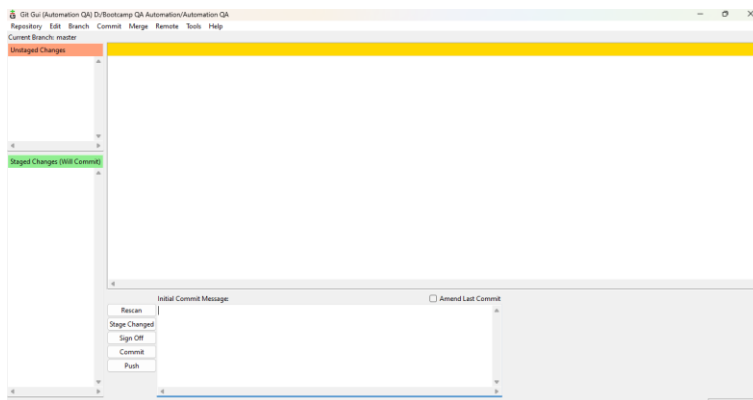
1. Download dan Install git melalui <https://git-scm.com/downloads>
2. Buatlah sebuah Github Account
3. Buatlah sebuah Github Repository
4. Clone Github Repo sebagai Remote Repo (git clone repository)
5. Tambahkan sebuah file baru motivation.txt
6. Isi file tersebut dengan nama dan motivasi kamu mengikuti kelas ini
7. Add dan Commit changes (git add . dan git commit)
8. Push changes ke main branch Remote Repository (git push origin)
9. Submit link github repository untuk exercise 1

Aturan menjawab :

1. Jawab pertanyaan pada file yang sama atau kerjakan di bawah soal atau sesuai anjuran mentor terkait
2. Tugas selambat-lambatnya dikumpulkan H-1 pertemuan selanjutnya

Answer :

1. Selesai download dan install Git



2. Github Account
<https://github.com/Dawit31>
3. Github Repository
<https://github.com/Dawit31/RepoClassAuto>
4. Git Clone

```
D:\>git clone https://github.com/Dawit31/RepoClassAuto.git
Cloning into 'RepoClassAuto'...
remote: Enumerating objects: 6, done.
remote: Counting objects: 100% (6/6), done.
remote: Compressing objects: 100% (4/4), done.
remote: Total 6 (delta 0), reused 0 (delta 0), pack-reused 0
Receiving objects: 100% (6/6), done.

D:\>|
```

```

D:\>cd RepoClassAuto

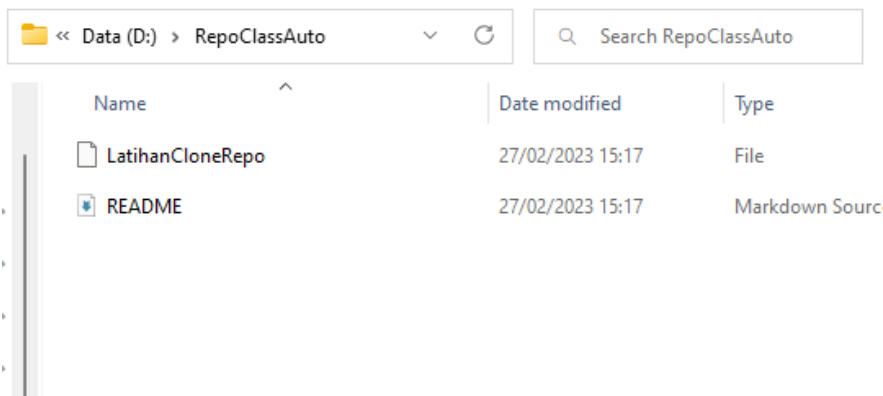
D:\RepoClassAuto>dir
Volume in drive D is Data
Volume Serial Number is 7A33-37AB

Directory of D:\RepoClassAuto

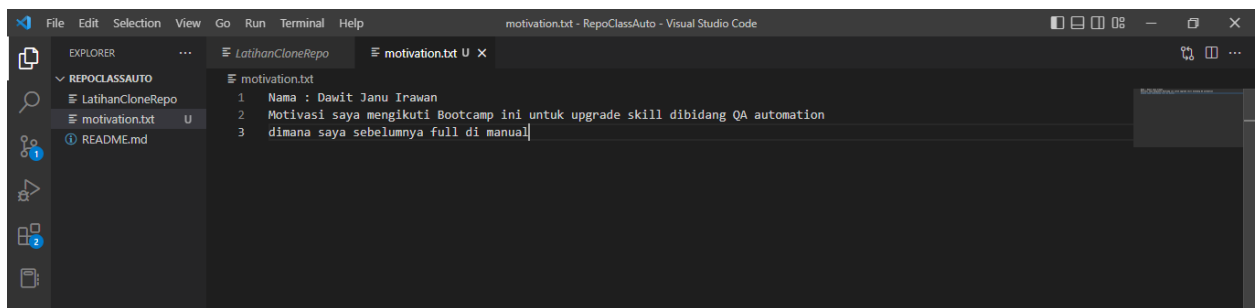
27/02/2023  15:17    <DIR>          .
27/02/2023  15:17                25 LatihanCloneRepo
27/02/2023  15:17                57 README.md
               2 File(s)                82 bytes
               1 Dir(s)  97.485.324.288 bytes free

D:\RepoClassAuto>

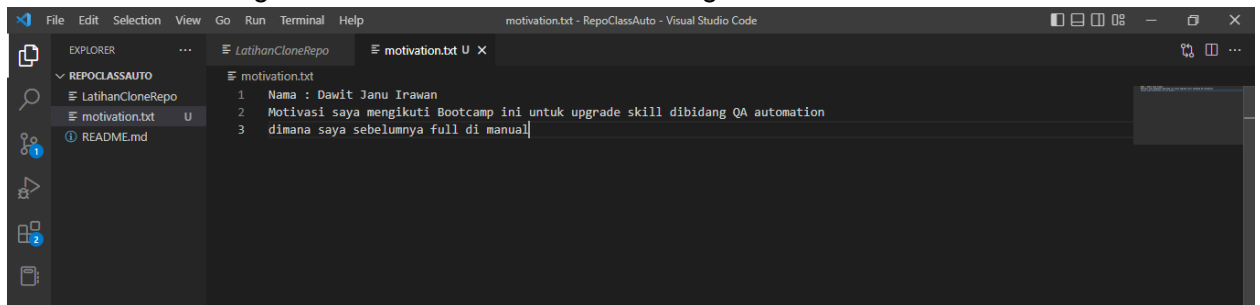
```



5. file baru motivation.txt



6. Isi file tersebut dengan nama dan motivasi kamu mengikuti kelas ini



7. Add dan Commit changes (git add . dan git commit)

```
D:\>cd RepoClassAuto

D:\RepoClassAuto>git status
On branch main
Your branch is up to date with 'origin/main'.

Untracked files:
  (use "git add <file>..." to include in what will be committed)
        motivation.txt

nothing added to commit but untracked files present (use "git add" to track)

D:\RepoClassAuto>
```

```
D:\RepoClassAuto>git add
Nothing specified, nothing added.
hint: Maybe you wanted to say 'git add .'
hint: Turn this message off by running
hint: "git config advice.addEmptyPathsSpec false"

D:\RepoClassAuto>git status
On branch main
Your branch is up to date with 'origin/main'.

Changes to be committed:
  (use "git restore --staged <file>..." to unstage)
        new file:   motivation.txt

D:\RepoClassAuto>
```

Commit

```
D:\RepoClassAuto>git commit -m "Gitmotivation"
Author identity unknown

*** Please tell me who you are.

Run

  git config --global user.email "you@example.com"
  git config --global user.name "Your Name"

to set your account's default identity.
Omit --global to set the identity only in this repository.

fatal: unable to auto-detect email address (got 'Lenovo@LAPTOP-GJHA2JDC.(none)')

D:\RepoClassAuto>git config --global user.email "davidcancel99@gmail.com"

D:\RepoClassAuto>git config --global user.name "Dawit31"

D:\RepoClassAuto>git commit -m "Gitmotivation"
[main ea36c34] Gitmotivation
 1 file changed, 3 insertions(+)
 create mode 100644 motivation.txt

D:\RepoClassAuto>
D:\RepoClassAuto>
```

8. Push changes ke main branch Remote Repository (git push origin)

```
D:\RepoClassAuto>
D:\RepoClassAuto>git push origin
Enumerating objects: 4, done.
Counting objects: 100% (4/4), done.
Delta compression using up to 4 threads
Compressing objects: 100% (3/3), done.
Writing objects: 100% (3/3), 432 bytes | 432.00 KiB/s, done.
Total 3 (delta 0), reused 0 (delta 0), pack-reused 0
To https://github.com/Dawit31/RepoClassAuto.git
   fc7a140..ea36c34  main -> main

D:\RepoClassAuto>|
```

9. Submit link github repository untuk exercise 1

<https://github.com/Dawit31/RepoClassAuto/blob/main/motivation.txt>