

CREDIT CARD TRANSACTION REPORT.

Revenue

55M

Total Interest

7.8M

Amount

45M

Count

656K

MED

739.67M

LOW

739.10M

HIGH

738.20M

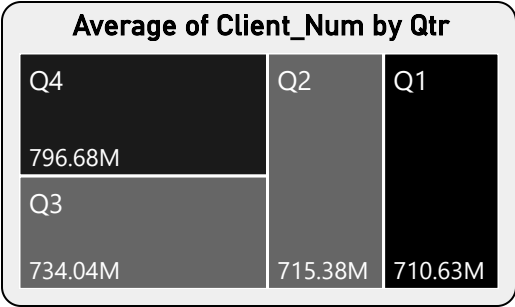
F

739.07M

M

738.93M

Card_Category	Sum of Revenue	Sum of Total_Trans_Amt	Sum of Interest_Earned
Blue	46139398	36957875	6,495,887.74
Silver	5586332	4586746	812,081.28
Gold	2454072	2024078	373,784.16
Platinum	1135608	953314	161,629.05
Total	55315410	44522013	7,843,382.23



Weekly Filter.

All

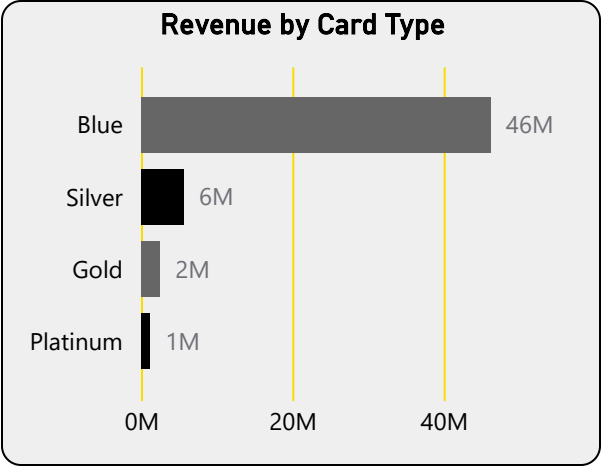
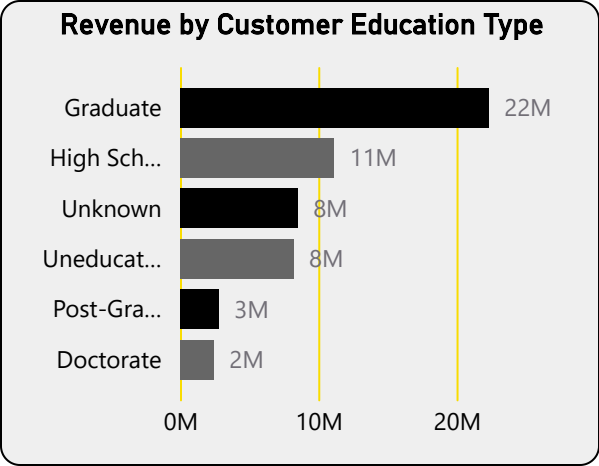
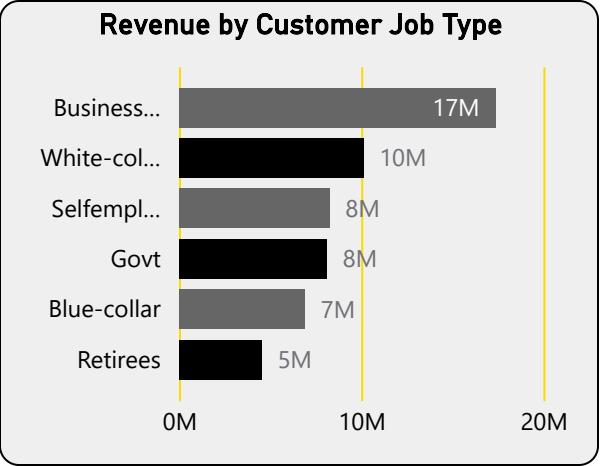
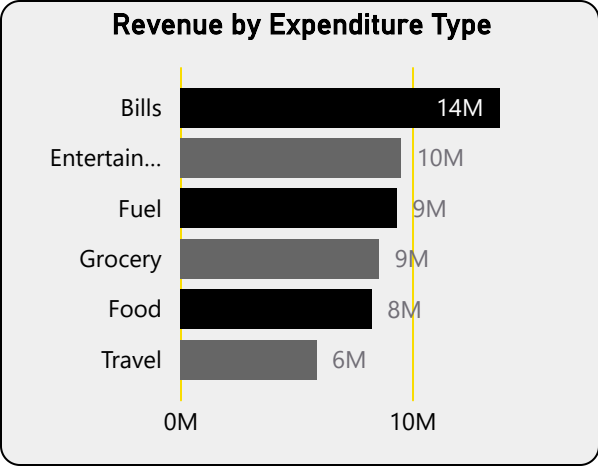
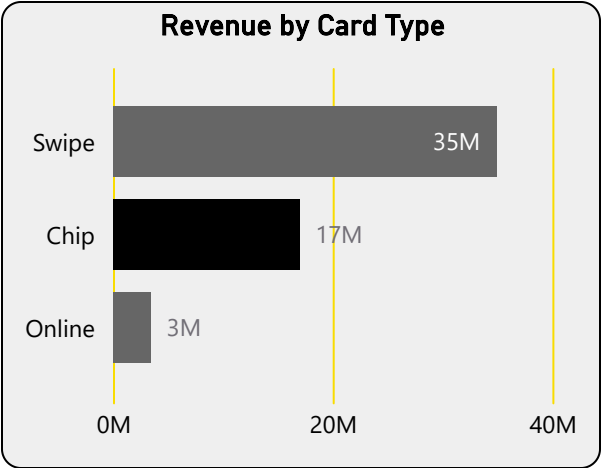
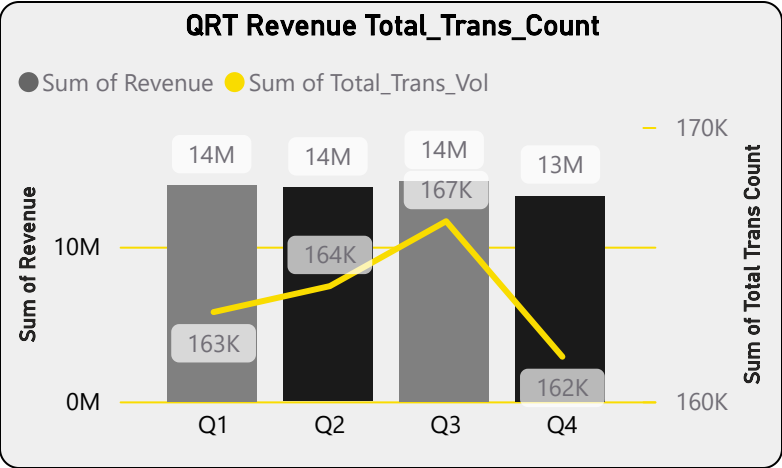
Card Type.

Silver

Blue

Gold

Platinum



# CREDIT CARD CUSTOMER REPORT.

Revenue  
**55M**

Cus: AVG income  
**57.0K**

Sum of Income  
**576M**

Satisfaction score  
**3.19**

MED  
739.67M

LOW  
739.10M

HIGH  
738.20M

M  
30M

F  
25M

Average of Client_Num by Qtr	
Q4	Q2
796.68M	715.38M
Q3	Q1
734.04M	710.63M

Weekly Filter.

All

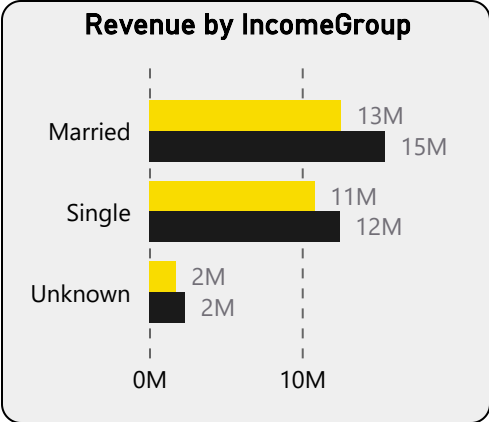
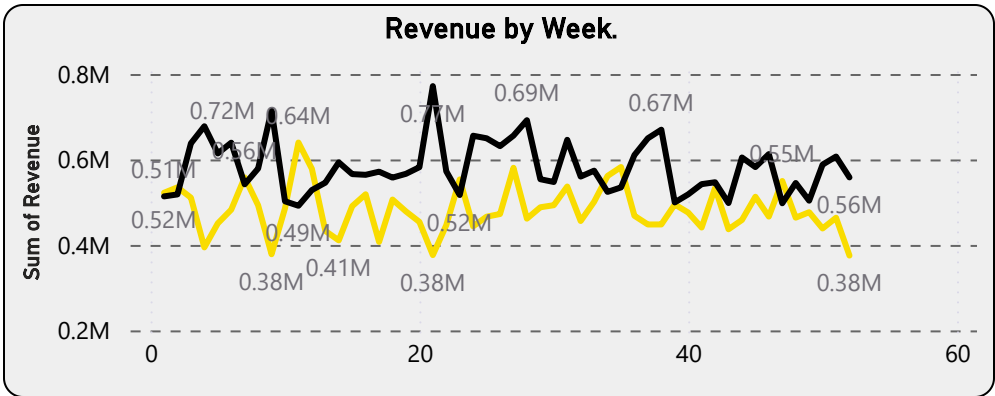
Card Type.

Silver

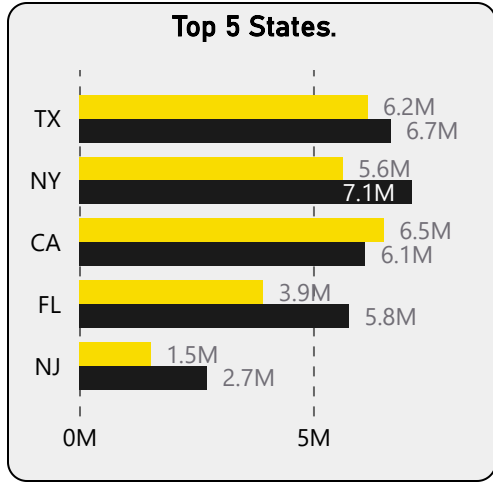
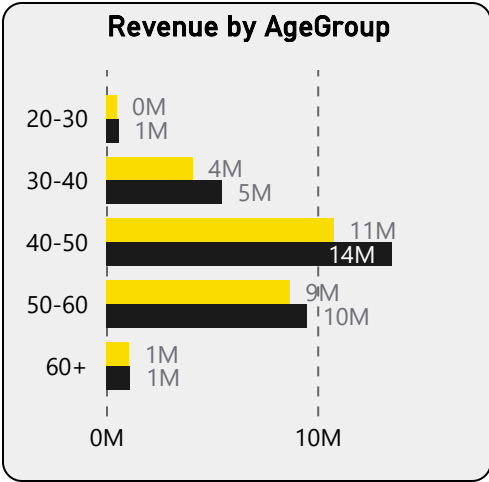
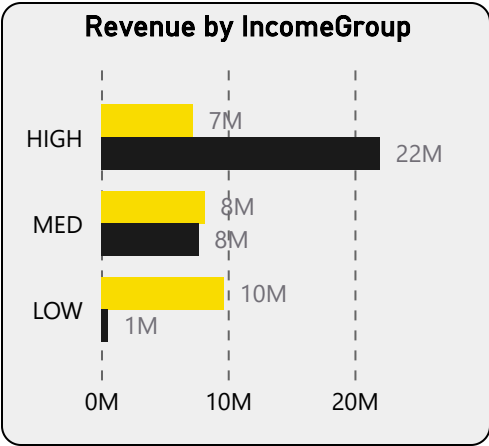
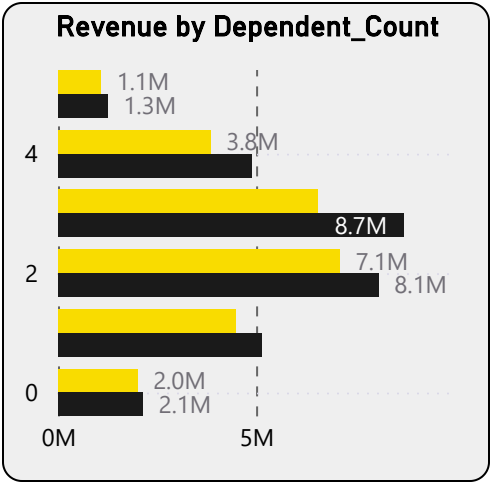
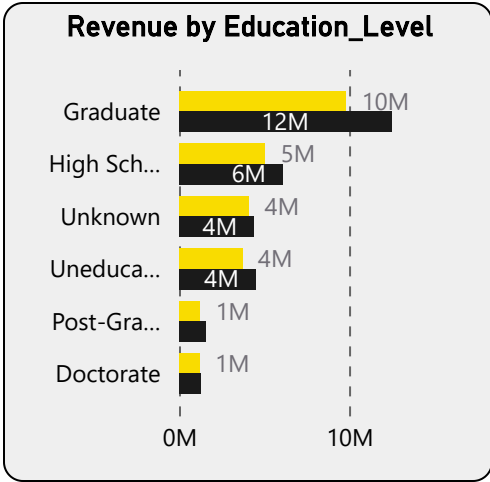
Blue

Gold

Platinum



Customer_Job	Sum of Revenue	Sum of Interest_Earned	Sum of Income
Retirees	4535184	630,359.24	48675030
Blue-collar	6904279	952,800.57	72262158
Selfemployed	8261758	1,119,741.81	75313288
Govt	8111701	1,160,016.37	88773989
White-collar	10114656	1,441,073.93	103930055
Businessman	17387832	2,539,390.31	186959919
Total	55315410	7,843,382.23	575914439



CREDIT CARD CUSTOMER REPORT.

Revenue  
55M

Cus: AVG income  
57.0K

Sum of Income  
576M

Satisfaction score  
3.19

Weekly Filter.

All

Card Type.

Silver

Blue

Gold

Platinum

MED

LOW

HIGH

739.67M

739.10M

738.20M

M

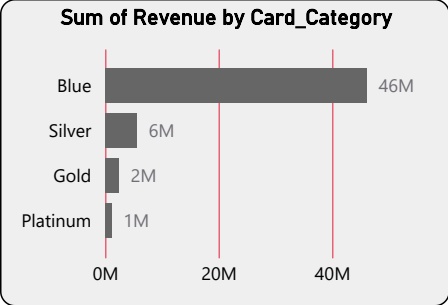
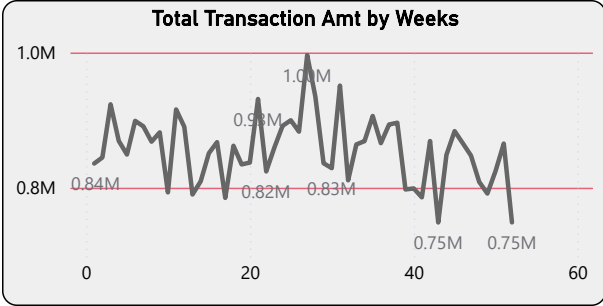
F

30M

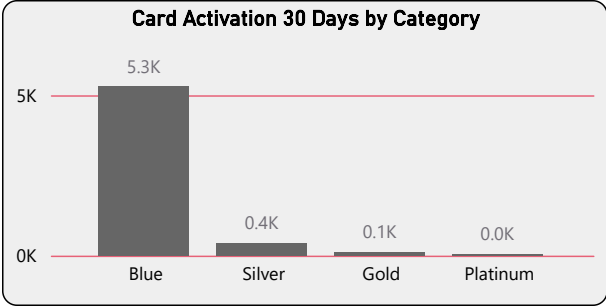
25M

Average of Client_Num by Qtr	
Q4	Q2
796.68M	715.38M
Q3	Q1
734.04M	710.63M

Card Activation in 30 days	
Activation_30_Days	%GT Count of Activation_30_Days
0	42.53%
1	57.47%
Total	100.00%



Week_num2	Previous_Week_revenue	Current_Week_revenue	WoW_Revenue
52	1,070,439.10	933,134.43	-12.8%
51	1,026,549.11	1,070,439.10	4.3%
50	980,152.37	1,026,549.11	4.7%
49	1,008,776.60	980,152.37	-2.8%
48	1,047,120.33	1,008,776.60	-3.7%
47	1,078,915.24	1,047,120.33	-2.9%



Delinquent Rate							
Delinquent_Acc	Blue-collar	Businessman	Govt	Retirees	Selfemployeed	White-collar	Total
1	0.86%	1.00%	1.12%	0.60%	1.65%	0.84%	6.07%
0	14.76%	17.81%	13.97%	9.15%	23.82%	14.41%	93.93%
Total	15.62%	18.81%	15.09%	9.75%	25.47%	15.26%	100.00%