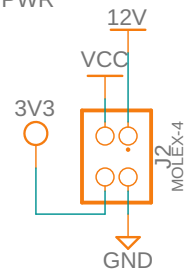
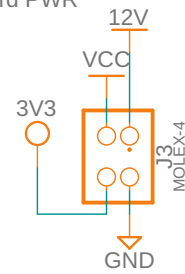


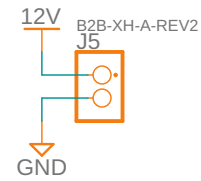
Main Board PWR



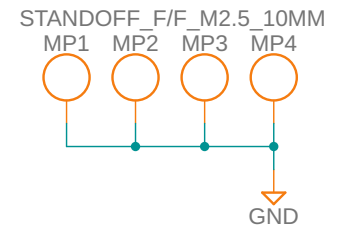
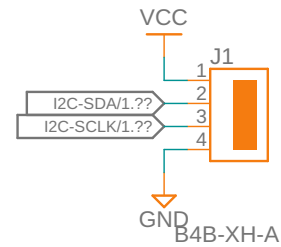
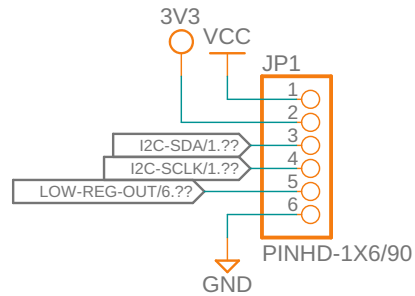
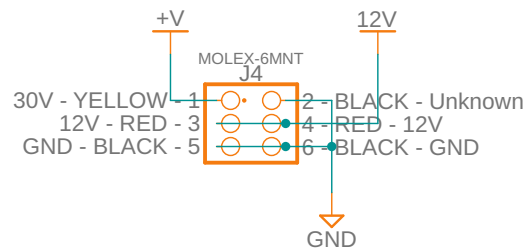
FuncGen Board PWR



Relay Board PWR



Main SMPS Input
+V = 30V



Thanks Dave!!

<https://www.youtube.com/watch?v=CIGjActDeoM&list=PLBF35875F73B5C9B5&index=1>

