


TUGAS BESAR
ARSITEKTUR JARINGAN KOMPUTER
“Tutorial Hosting Web”

Nama : Dea Isa Refalina

Kelas: D3SI-47-02

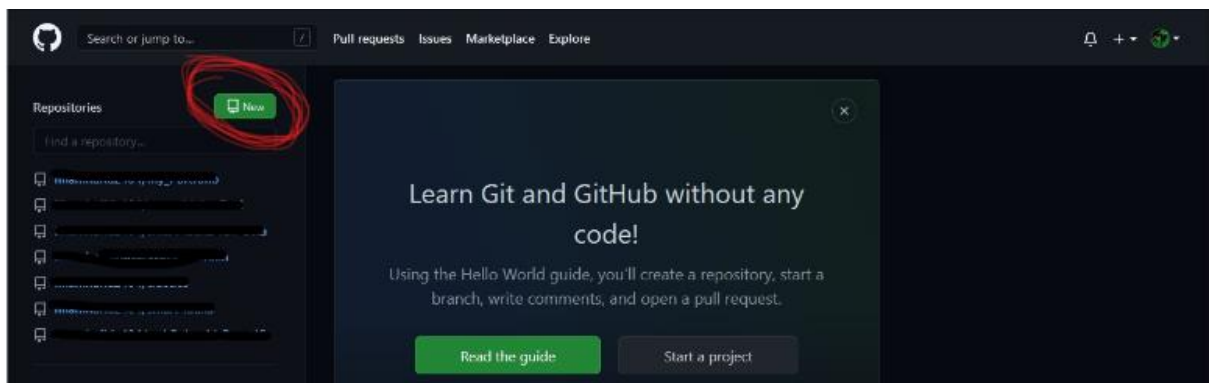
NIM: 607012300109

1. Mencari template web gratis dari internet



2. Ubah isi web melalui vocode

3. Memilih github untuk dijadikan domain. Buka web/link github.com, lalu daftar jika belum memiliki akun Github dan masuk jika sudah punya github sendiri.



4. klik button new, lalu beri nama repo/project (Wajib). Dan beri juga deskripsi dari project (Optional). Biarkan di set ke Publik, jangan Optional ketika ingin hosting di github Page. Jika sudah klik nutton "Create Repository"

Start a new repository for Dealsa

A repository contains all of your project's files, revision history, and collaborator discussion.

Repository name *


☐ **Public**
Anyone on the internet can see this repository


☒ **Private**
You choose who can see and commit to this repository

Create a new repository


5. Pastikan Web yang akan dihosting sudah siap
6. Klik repositori yang sudah dibuat

Top Repositories

 **New**



 Dealsa/deaisa.github.io

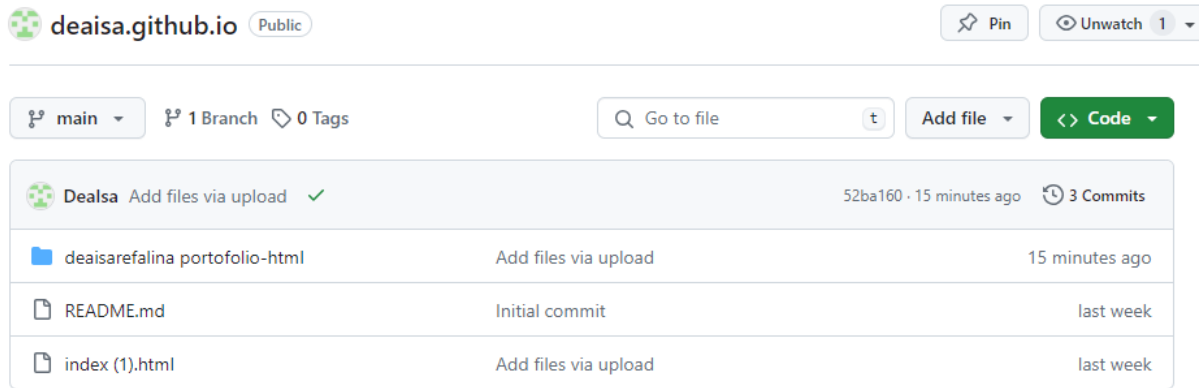


 Dealsa/Dealsa

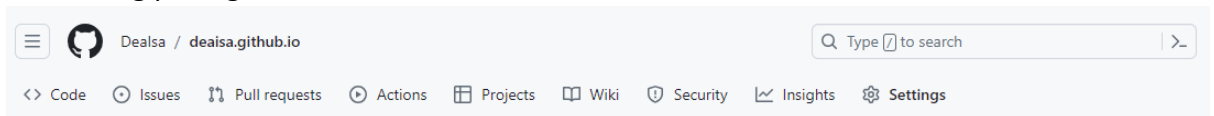
Recent activity

When you take actions across GitHub, we'll provide links to that activity here.

7. Klik Add file website yang akan di hosting

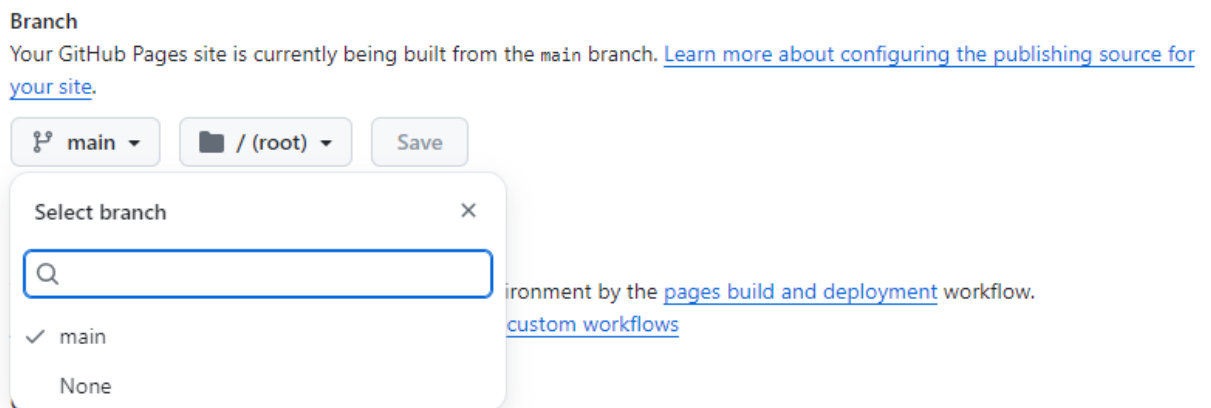


8. Klik setting pada github



9. Klik page pada setting

10. Ganti brunch menjadi none, kemudia save



11. Setelah itu, akan diarahkan pada halaman ini, pilih none pada brunch

GitHub Pages

[GitHub Pages](#) is designed to host your personal, organization, or project pages from a GitHub repository.

Build and deployment

Source

Deploy from a branch ▾

Branch

Make a commit to the `main` branch to publish your GitHub Pages site. [Learn more about configuring the publishing source for your site.](#)

None ▾

Save

12. Setelah itu refresh halaman github, ganti brunch tadi menjadi main, kemudian save

GitHub Pages

[GitHub Pages](#) is designed to host your personal, organization, or project pages from a GitHub repository.


Build and deployment

Source

Deploy from a branch ▾

Branch

Make a commit to the `main` branch to publish your GitHub Pages site. [Learn more about configuring the publishing source for your site.](#)

 main ▾

 / (root) ▾

Save

13. Setelah itu refresh halaman github untuk menampilkan link web yang sudah di hosting, kemudian klik link tersebut.

GitHub Pages

[GitHub Pages](#) is designed to host your personal, organization, or project pages from a GitHub repository.

Your site is live at <https://deaisa.github.io/>

Last [deployed](#) by  [Dealsa](#) 1 minute ago

 Visit site

...

Build and deployment


Source

Deploy from a branch ▾

Branch

Your GitHub Pages site is currently being built from the `main` branch. [Learn more about configuring the publishing source for your site.](#)

 main ▾

 / (root) ▾

Save

Learn how to [add a Jekyll theme](#) to your site.

Your site was last deployed to the [github-pages](#) environment by the [pages build and deployment](#) workflow. [Learn more about deploying to GitHub Pages using custom workflows](#)

14. Tampilan pada web

