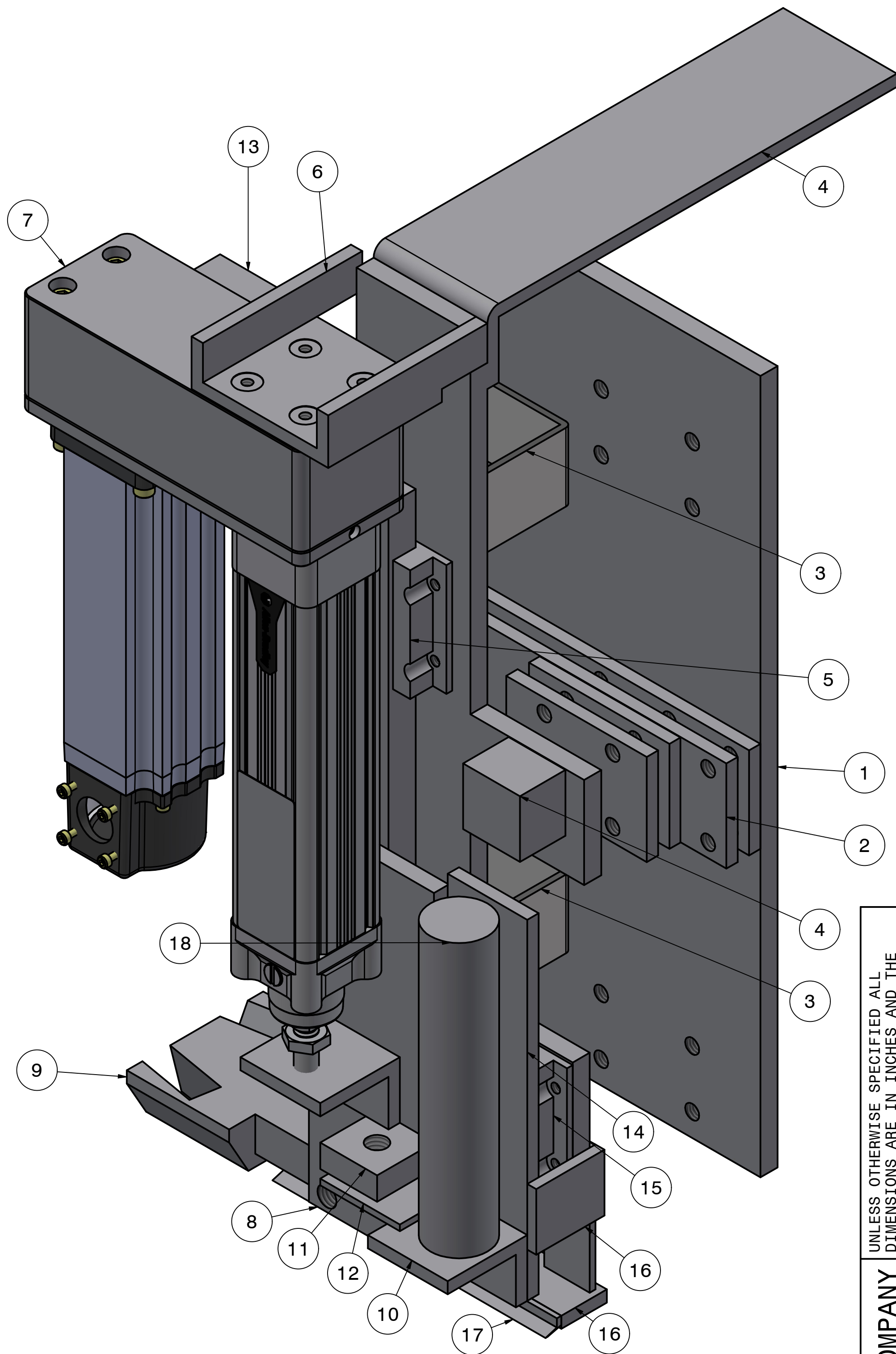
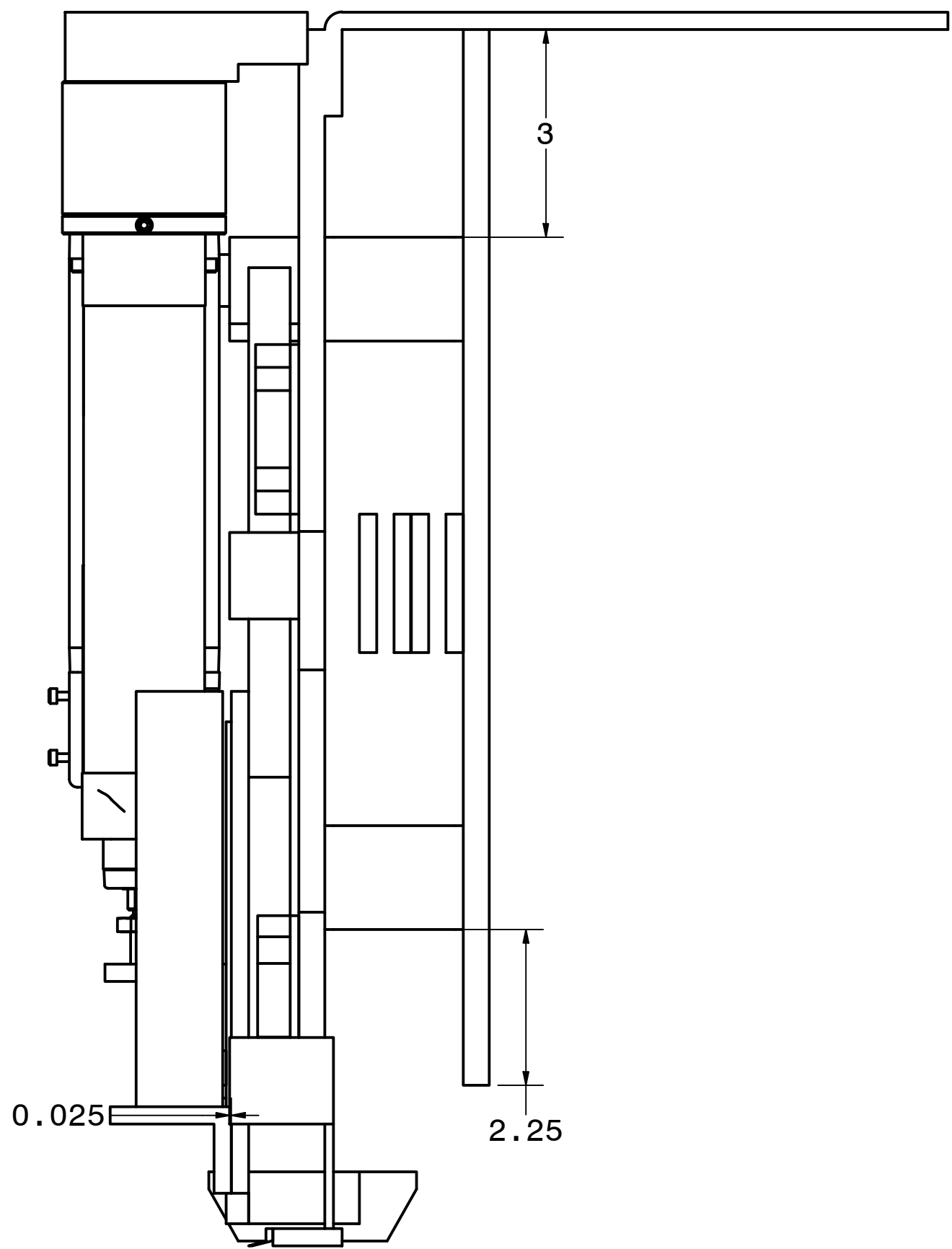
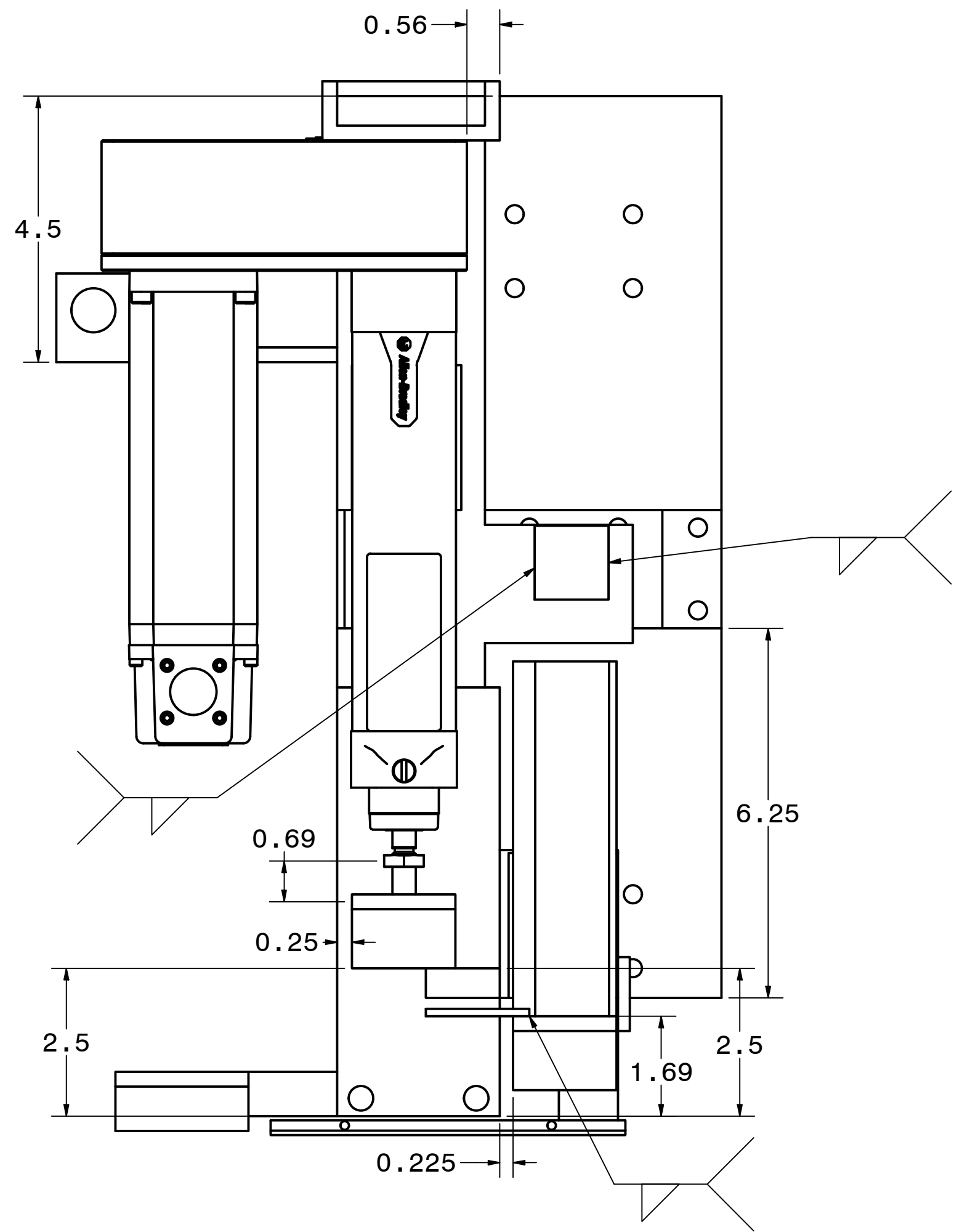


ENSURE ALL SHARP EDGES ARE BROKEN  
USE HOLES FOR PRIORITY ALIGNMENT  
WELD AS NEEDED UNLESS SPECIFIED



18	8652185	See parts store for more information	Placeholder	1
17	8104068	See parts store for more information		1
16	43A41410-25600	See Drawing		1
15	2242045	See parts store for more information		1
14	43A41410-2560I	See Drawing		1
13	43A41410-2560N	See Drawing		1
12	43A41410-2560K	See Drawing		1
11	43A41410-2560R	See Drawing		1
10	43A41410-2560C	See Drawing		2
9	2251216	See parts store for more information		1
8	43A41410-2560B	See Drawing		1
7	43A41410-2560Z	See Drawing		1
6	43A41410-2560F	See Drawing		1
5	2242003	See parts store for more information		1
4	43A41410-2560M	See Drawing		1
3	43A41410-2560H	See Drawing	Tube	1
2	2251189 & 1011298	See parts store for more information		1
1	43A41410-2560A	See Drawing		1
ITEM	PART NUMBER	STOCK SIZE	DESCRIPTION	QTY

THE GOODYEAR TIRE & RUBBER COMPANY

THIS DRAWING AND THE SUBJECT MATTER THEREIN ARE THE PROPERTY OF THE GOODYEAR TIRE & RUBBER COMPANY. IT IS TO BE KEPT IN CONFIDENCE AND NOT TO BE REPRODUCED OR DIVULGED WITHOUT EXPRESS WRITTEN CONSENT OF GOODYEAR. ALL DRAWINGS AND ALL PARTIAL OR COMPLETE COPIES THEREOF WILL BE RETURNED OR DESTROYED ON REQUEST.

ALL DATES ARE SHOWN AS

DATE

DEPT. NO.

SCALE

CHECKED BY

DATE

AUTOGRAPH

TWENTYTOP

ACCS1384

6/14/2024

150, 27685

1 / 2

DRAWING NUMBER	DRAWN BY	43A41410-2560	DATE	CAD SYSTEM	0	TITLE	BS01 Left Shear Assembly	 3RD ANGLE PROJECTION	0	Initial Drawing		
			SHEET	TOTAL					REV	REVISION DESCRIPTION	DATE	REV. BY