

Workforce Metrics Dashboard | Overview

Country

All

Department

☒ Finance

☒ HR

☒ Procurement

☒ Sales

☒ Website

Gender

☒ Female

☒ Male

☐ Other

Rating Type

☒ Above average

☒ Average

☒ Exceptional

☒ Poor

☒ Very poor

Performance Rating

1


Salary Range

119,110

Tenure Threshold


1

Information Finder




Avg. Age

30




Active Employees

183




Avg. Rating

3




Avg. Tenure

3.1



Salary

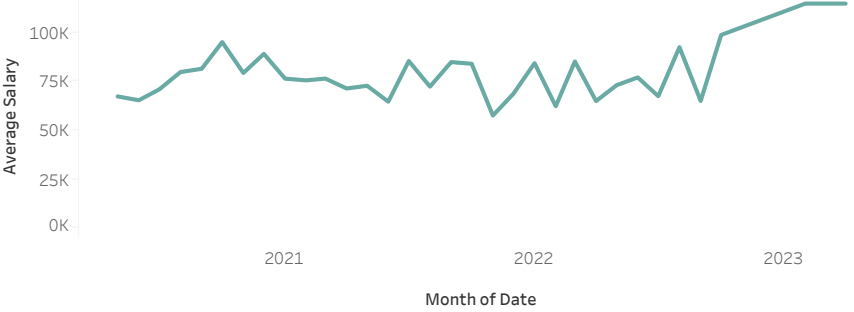
\$77,174



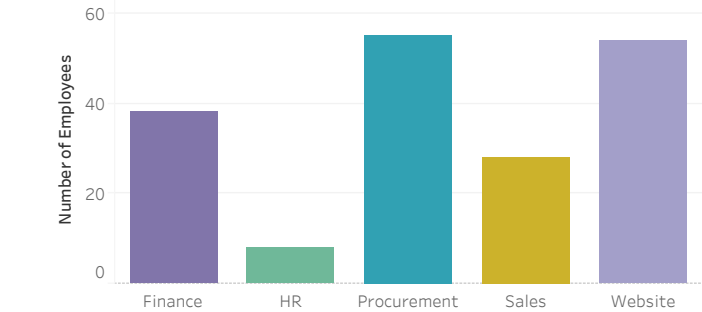
Bonus

\$2,287

Growth Over Time By Month (Years)



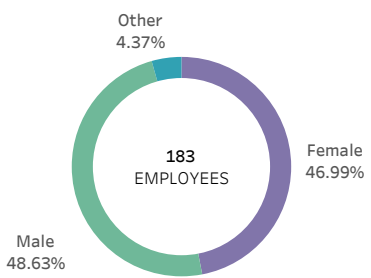
Employees By Department



Information Finder

Name	Department	Rating Type	Bonus Perc..	
Abhaya Priyavardhan	Sales	Average	3%	\$65,700
Agnes Collicott	Website	Average	3%	\$83,750
Agrata Rajarama	Finance	Average	3%	\$65,920
Akbar Sorabhjee	Procurement	Average	3%	\$37,920
Allene Gobbet	Procurement	Average	3%	\$78,390
Alta Kaszper	Sales	Average	3%	\$54,970
Amal Nimesh	Website	Average	3%	\$48,950
Ambros Murthwaite	Procurement	Average	3%	\$70,610
Amlankusum Rajabhushan	Website	Average	3%	\$100,420
Andria Kimpton	Website	Average	3%	\$69,120
Anjushri Chandiramani	HR	Average	3%	\$119,110
Anumati Shyamari Meher..	Sales	Average	3%	\$53,240

Gender Ratio



Department By Salary and Bonus

	Salary	Bonus
Finance	\$72,473	\$2,175
HR	\$89,650	\$2,690
Procurement	\$81,794	\$2,413
Sales	\$67,866	\$2,037
Website	\$78,754	\$2,308