

# Cucumber Report

May 1, 2024, 10:29:40 PM

Start : May 01, 10:29:19.874 PM

End : May 01, 10:29:39.132 PM

Duration : 19.258 s

Features

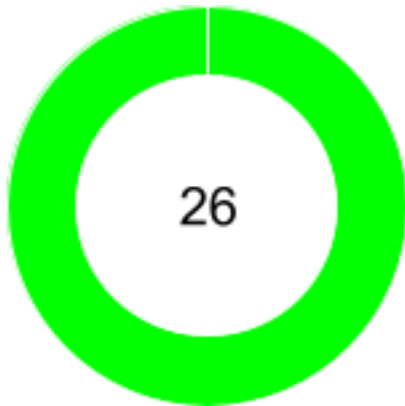
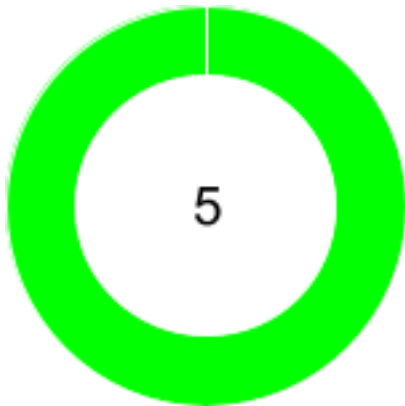
Scenarios

Steps

PASSED - 5  
FAILED - 0  
SKIPPED - 0

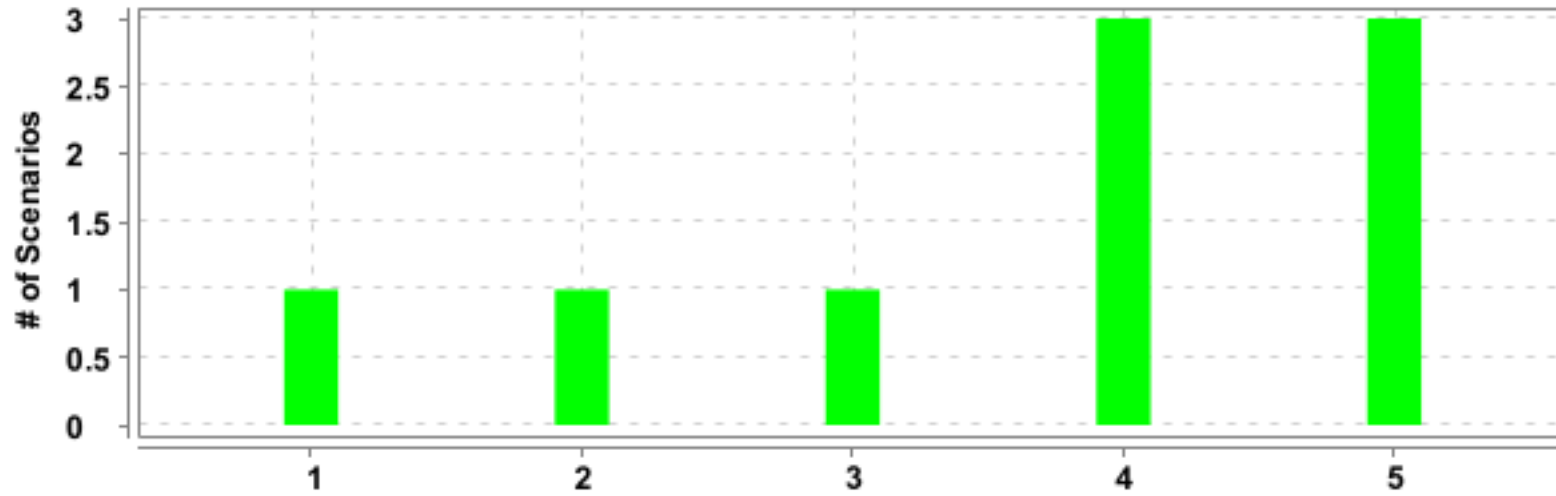
PASSED - 9  
FAILED - 0  
SKIPPED - 0

PASSED - 26  
FAILED - 0  
SKIPPED - 0

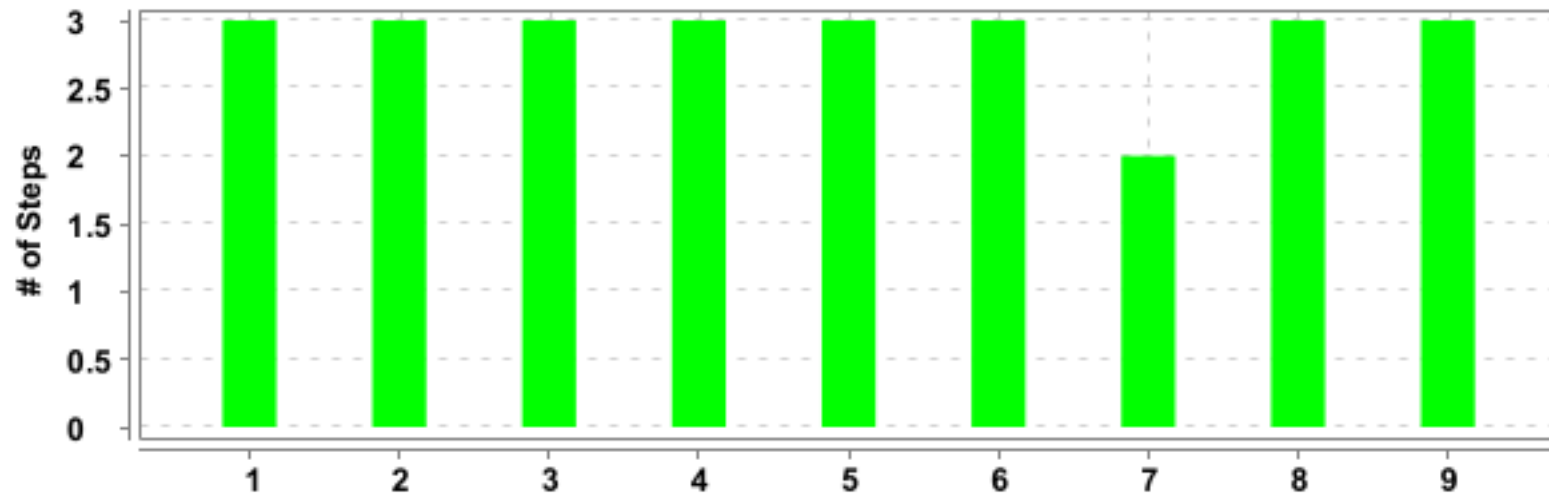


Feature		Scenario				Step			
Name	Duration	T	P	F	S	T	P	F	S
<u>Admin login</u>	1.363 s	1	1	0	0	3	3	0	0
<u>Assign Student</u>	2.349 s	1	1	0	0	3	3	0	0
<u>Assign Staff</u>	4.295 s	1	1	0	0	3	3	0	0
<u>Delete User</u>	2.299 s	3	3	0	0	9	9	0	0
<u>Delete Multiple Users</u>	8.767 s	3	3	0	0	8	8	0	0

TAG	Scenario				Feature			
Name	T	P	F	S	T	P	F	S
@tag1	2	2	0	0	2	2	0	0
@tag2	2	2	0	0	2	2	0	0
@tag3	2	2	0	0	2	2	0	0





#	Feature Name	T	P	F	S	Duration
1	<u>Admin login</u>	1	1	0	0	1.363 s
2	<u>Assign Student</u>	1	1	0	0	2.349 s
3	<u>Assign Staff</u>	1	1	0	0	4.295 s
4	<u>Delete User</u>	3	3	0	0	2.299 s
5	<u>Delete Multiple Users</u>	3	3	0	0	8.767 s

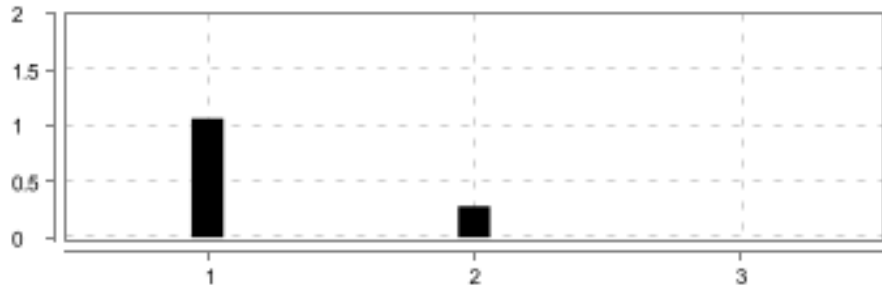



#	Feature Name	Scenario Name	T	P	F	S	Duration
1	<u>Admin login</u>	<u>logged LMS portal as admin</u>	3	3	0	0	1.360 s
2	<u>Assign Student</u>	<u>Validate Assign Student Popup window</u>	3	3	0	0	2.348 s
3	<u>Assign Staff</u>	<u>Validate Assign Staff Popup window</u>	3	3	0	0	4.295 s
4	<u>Delete User</u>	<u>Validate row level delete icon</u>	3	3	0	0	2.249 s
5		<u>Validate accept alert</u>	3	3	0	0	0.000 s
6		<u>Validate reject alert</u>	3	3	0	0	0.010 s
7	<u>Delete Multiple Users</u>	<u>Validate the delete icon below the header</u>	2	2	0	0	2.040 s
8		<u>Check for single row delete</u>	3	3	0	0	4.260 s
9		<u>Check for multi row delete</u>	3	3	0	0	2.432 s

**Admin login**



<b>PASSED</b>	<b>DURATION - 1.363 s</b>	Scenarios		Steps	
/ 10:29:19.874 PM // 10:29:21.237 PM /		Total - 1		Total - 3	
		Pass - 1		Pass - 3	
		Fail - 0		Fail - 0	
		Skip - 0		Skip - 0	

**logged LMS portal as admin**

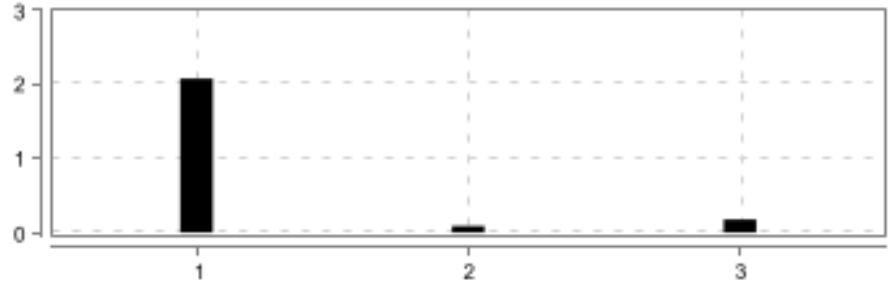

<div>PASSED</div> <div>DURATION - 1.360 s</div>		<div></div>	<div>Steps</div> <div>Total - 3</div> <div>Pass - 3</div> <div>Fail - 0</div> <div>Skip - 0</div>	<div></div>
<div>/ 10:29:19.877 PM // 10:29:21.237 PM /</div>				
<div>Admin login</div>				

#	Step / Hook Details	Status	Duration
1	Given admin enter the LMS site	PASSED	1.065 s
2	When Admin enters <username> and <password>	PASSED	0.278 s
3	Then Admin suceessfully logged in	PASSED	0.001 s

**Assign Student**

<b>PASSED</b>	<b>DURATION - 2.349 s</b>	Scenarios		Steps	
/ 10:29:21.333 PM // 10:29:23.682 PM /		Total - 1		Total - 3	
		Pass - 1		Pass - 3	
		Fail - 0		Fail - 0	
		Skip - 0		Skip - 0	

**Validate Assign Student Popup window**

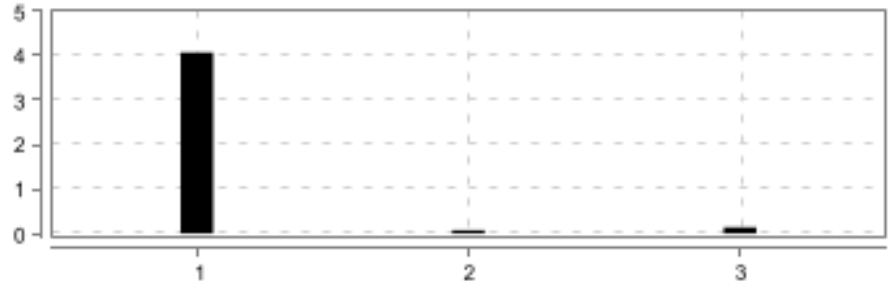

<div>PASSED</div>	<div>DURATION - 2.348 s</div>	<div></div>	<div>Steps</div> <div>Total - 3</div> <div>Pass - 3</div> <div>Fail - 0</div> <div>Skip - 0</div>	<div></div>
<div>/ 10:29:21.334 PM // 10:29:23.682 PM /</div>				
<div>Assign Student</div>				

#	Step / Hook Details	Status	Duration
1	Given Admin is on Manage User Page	PASSED	2.077 s
2	When Admin clicks "Assign Student" button	PASSED	0.088 s
3	Then Admin should see a pop up open with empty form along with Save and Cancel button and close icon	PASSED	0.178 s

## Assign Staff

<div>PASSED</div>	<div>DURATION - 4.295 s</div>	<div>Scenarios</div> <div>Total - 1</div> <div>Pass - 1</div> <div>Fail - 0</div> <div>Skip - 0</div>	<div><div></div><div>1</div></div>	<div>Steps</div> <div>Total - 3</div> <div>Pass - 3</div> <div>Fail - 0</div> <div>Skip - 0</div>	<div><div></div><div>3</div></div>
<div>/ 10:29:23.721 PM // 10:29:28.016 PM /</div>					



## Validate Assign Staff Popup window

<div>PASSED</div>	<div>DURATION - 4.295 s</div>	<div></div>	<div><div>Steps</div><div>Total - 3</div><div>Pass - 3</div><div>Fail - 0</div><div>Skip - 0</div></div>	<div></div>
<div>/ 10:29:23.721 PM // 10:29:28.016 PM /</div>				
<div>Assign Staff</div>				

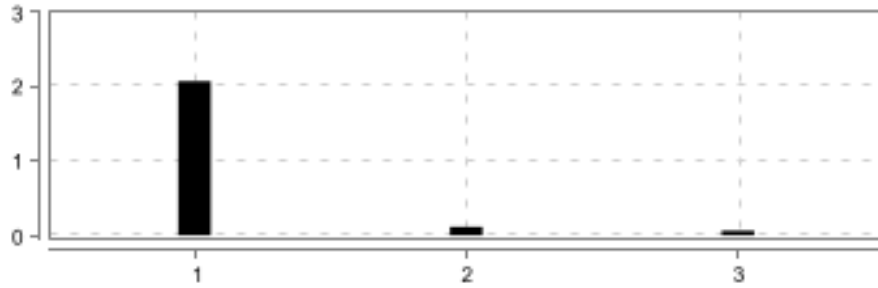

#	Step / Hook Details	Status	Duration
1	Given Admin is on User Page	PASSED	4.069 s
2	When Admin clicks on "Assign Staff" button	PASSED	0.076 s

#	Step / Hook Details	Status	Duration
3	Then User should see a pop up open for assign staff with empty form along with Save and Cancel button and close icon on the top	PASSED	0.140 s

## Delete User

PASSED	DURATION - 2.299 s	Scenarios		Steps	
/ 10:29:28.041 PM // 10:29:30.340 PM /		Total - 3		Total - 9	
		Pass - 3		Pass - 9	
		Fail - 0		Fail - 0	
		Skip - 0		Skip - 0	

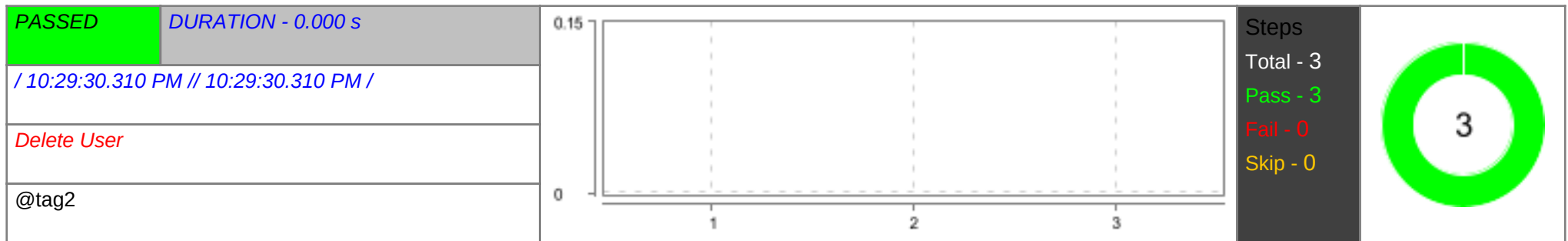
## Validate row level delete icon

PASSED	DURATION - 2.249 s		Steps	
/ 10:29:28.041 PM // 10:29:30.290 PM /				
Delete User				
@tag1				

#	Step / Hook Details	Status	Duration
1	Given The delete icon on row level in data table is enabled	PASSED	2.072 s
2	When Admin click the delete icon	PASSED	0.113 s
3	Then Alert appears with yes and No option	PASSED	0.060 s

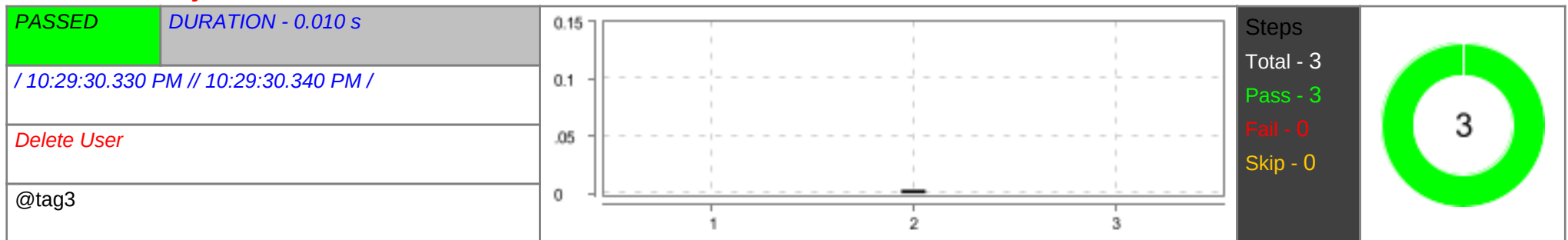
## Validate accept alert







#	Step / Hook Details	Status	Duration
1	Given Admin clicks the delete icon	PASSED	0.000 s
2	When You click yes option	PASSED	0.000 s
3	Then User deleted alert pops and user is no more available in data table	PASSED	0.000 s

### Validate reject alert

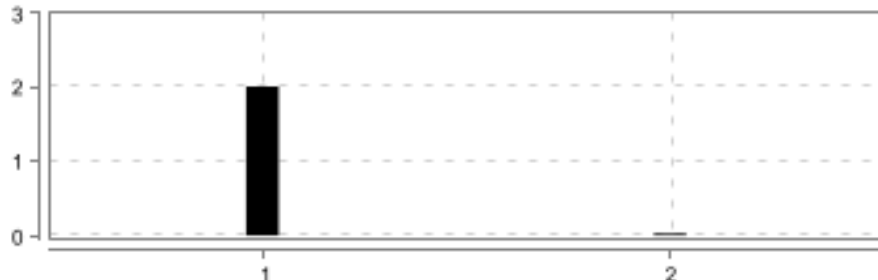



#	Step / Hook Details	Status	Duration
1	Given Admin clicks the delete icon	PASSED	0.000 s
2	When you click No option	PASSED	0.003 s
3	Then User is still listed in data table	PASSED	0.000 s

### Delete Multiple Users

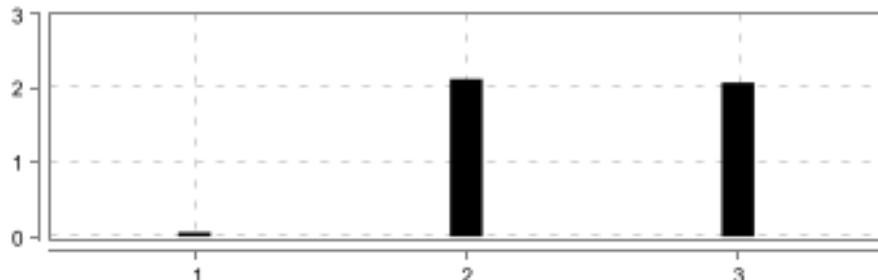

<b>PASSED</b>	<b>DURATION - 8.767 s</b>	Scenarios		Steps	
/ 10:29:30.365 PM // 10:29:39.132 PM /		Total - 3		Total - 8	
		Pass - 3		Pass - 8	
		Fail - 0		Fail - 0	
		Skip - 0		Skip - 0	

### Validate the delete icon below the header

<div>PASSED</div>	<div>DURATION - 2.040 s</div>	<div></div>	<div>Steps</div> <div>Total - 2</div> <div>Pass - 2</div> <div>Fail - 0</div> <div>Skip - 0</div>	<div></div>
<div>/ 10:29:30.365 PM // 10:29:32.405 PM /</div>				
<div>Delete Multiple Users</div>				
<div>@tag1</div>				

#	Step / Hook Details	Status	Duration
1	Given None of the checkboxes in data table are selected	PASSED	2.012 s
2	Then The delete icon under the 'Manage User' header should be disabled	PASSED	0.028 s

### Check for single row delete

<b>PASSED</b>		<i>DURATION - 4.260 s</i>			Steps	
/ 10:29:32.420 PM // 10:29:36.680 PM /					Total - 3	
Delete Multiple Users					Pass - 3	
@tag2					Fail - 0	
					Skip - 0	

#	Step / Hook Details	Status	Duration
1	Given One checkbox is selected	PASSED	0.057 s
2	When Click delete below Manage User header	PASSED	2.124 s
3	Then The respective row in the table is deleted	PASSED	2.077 s

Check for multi row delete

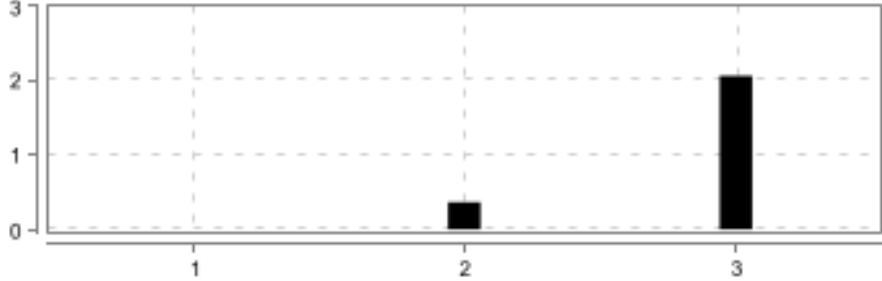
PASSED

DURATION - 2.432 s

/ 10:29:36.700 PM // 10:29:39.132 PM /

Delete Multiple Users

@tag3




Steps

Total - 3

Pass - 3

Fail - 0

Skip - 0



#	Step / Hook Details	Status	Duration
1	Given Two or more checkboxes are selected in the user data table	PASSED	0.001 s
2	When Click del button below Manage User header	PASSED	0.366 s
3	Then The respective row in the table is deleted	PASSED	2.062 s