

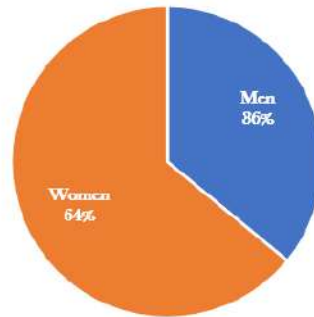
## VRINDA STORE ANNUAL REPORT 2022

### Orders Vs Sales

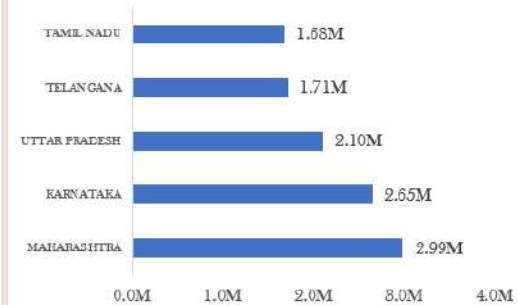
Sum of Amount Count of Order ID



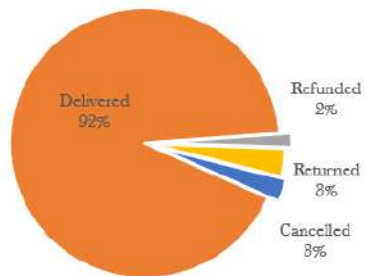
### Sales:Men Vs Women



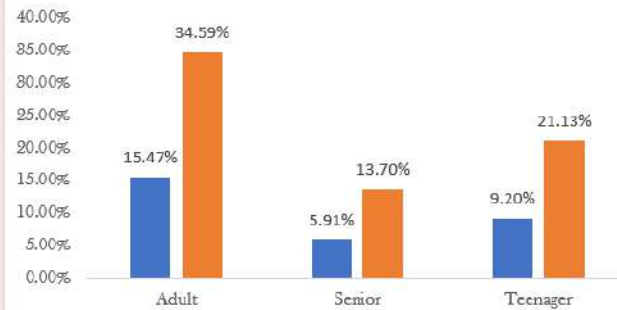
### Sales: Top 5 states



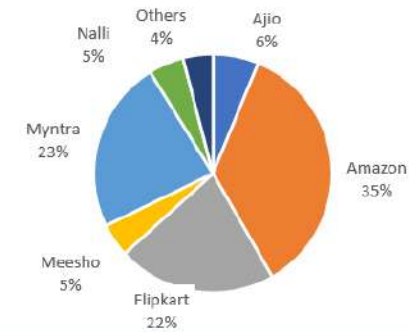
### Order Status



### Orders:Age Vs Gender



### Orders:Channels



**Months**

- Jan
- Feb
- Mar
- Apr
- May

**Channel**

- Ajo
- Amazon
- Flipkart
- Meesho
- Myntra

**Category**

- Blouse
- Bottom
- Ethnic Dress
- kurta
- Saree