

Filter by City

All

Filter by Room type

All

mmm yy

May 22

Jun 22

Jul 22

Week No

19

20

21

22

23

24

25

26

27

28

29

30

31

1687.76M

Revenue

7,337

RevPAR

2,528

DSRN

57.79%

Occupancy %

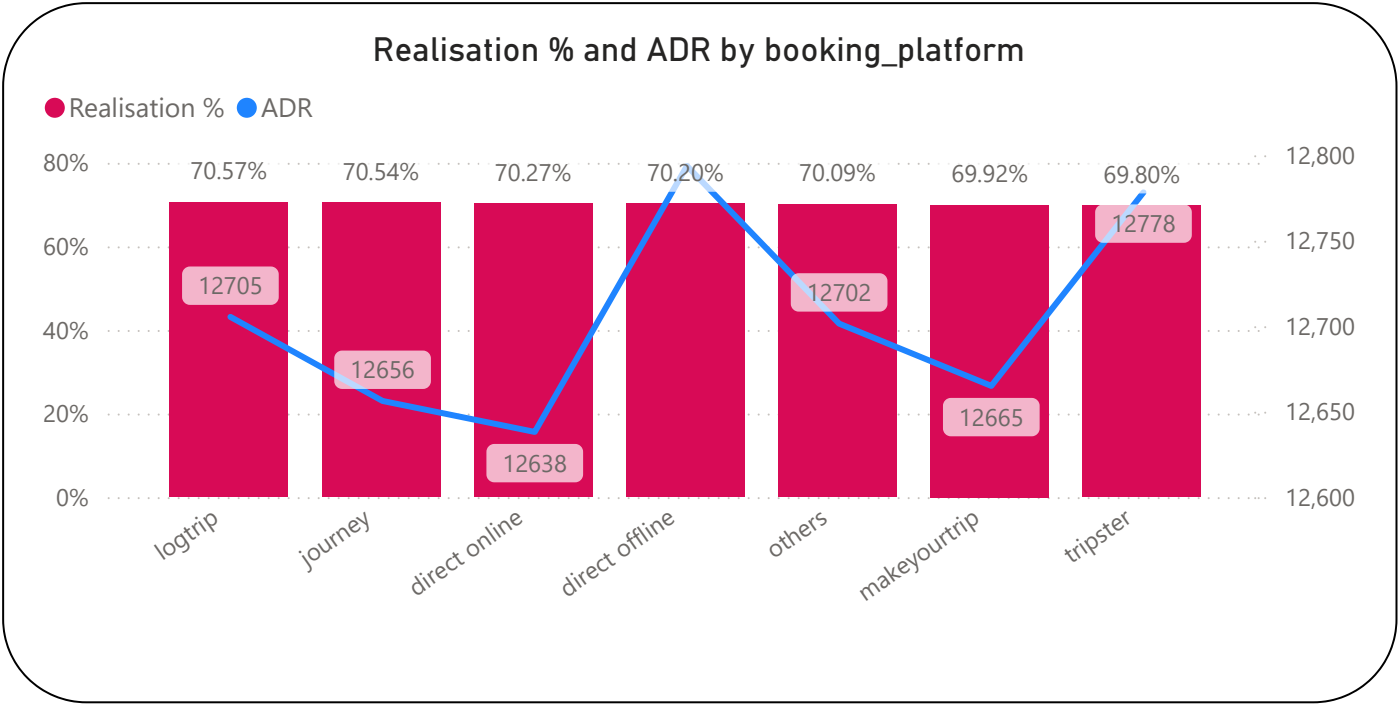
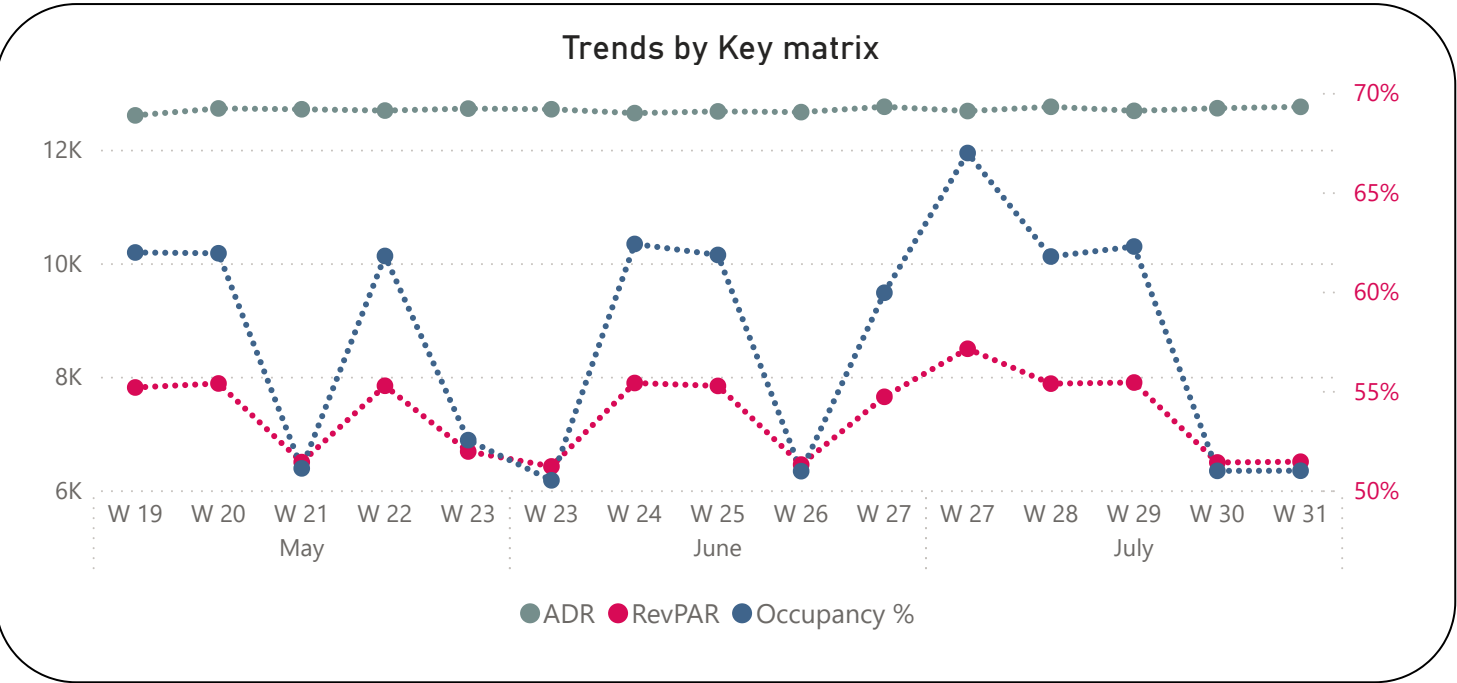
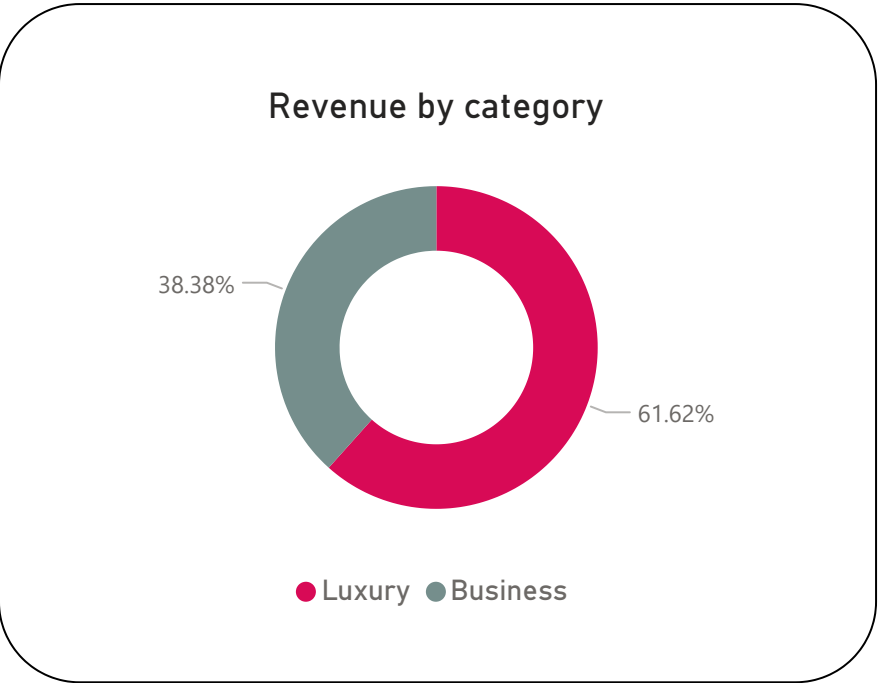
12,696

ADR

70.14%

Realisation

Day_type	RevPAR	Occupancy %	ADR	Realisation %
Weekday	7,083	55.85%	12,682	69.94%
Weekend	7,972	62.64%	12,725	70.59%
Total	7,337	57.79%	12,696	70.14%



property_id	property_name	city	Revenue	RevPAR	Occupancy %	ADR	DSRN	DBRN	DURN	Realisation %	cancellation %	Average rating
18561	Atliq Blu	Hyderabad	55M	5,679	65.46%	8,676	107	70	49	70.36%	24.27%	4.25
18559	Atliq Exotica	Hyderabad	47M	4,061	44.57%	9,111	128	57	40	70.57%	24.33%	2.33
18560	Atliq City	Hyderabad	60M	6,068	66.07%	9,185	109	72	51	70.91%	24.13%	4.26
18562	Atliq Bay	Hyderabad	68M	6,216	65.81%	9,446	121	80	56	70.20%	24.68%	4.31
18563	Atliq Palace	Hyderabad	44M	5,014	52.89%	9,480	97	51	36	69.57%	26.00%	3.07
18558	Atliq Grands	Hyderabad	46M	5,514	53.38%	10,331	91	49	34	69.73%	25.07%	3.06
16558	Atliq Grands	Delhi	36M	7,525	65.81%	11,436	52	34	24	70.01%	25.08%	4.25
16562	Atliq Bay	Delhi	56M	6,254	53.40%	11,712	98	52	36	69.34%	25.24%	3.07
16560	Atliq City	Delhi	54M	6,281	53.61%	11,714	95	51	36	71.20%	24.03%	3.01
19558	Atliq Grands	Bangalore	54M	5,527	44.33%	12,468	107	47	33	70.06%	24.49%	2.37
16563	Atliq Palace	Delhi	88M	8,269	66.25%	12,480	117	78	54	70.02%	25.19%	4.27
19563	Atliq Palace	Bangalore	68M	6,768	53.42%	12,670	110	59	41	69.50%	25.36%	3.02
19561	Atliq Blu	Bangalore	72M	6,774	53.25%	12,722	117	62	43	69.80%	24.64%	3.08
19559	Atliq Exotica	Bangalore	59M	6,851	53.73%	12,751	95	51	36	70.76%	24.54%	3.04
16561	Atliq Blu	Delhi	57M	8,612	65.66%	13,115	73	48	33	69.85%	25.56%	4.28
19560	Atliq City	Bangalore	81M	8,965	65.53%	13,680	99	65	45	69.00%	26.46%	4.28
Total			1688M	7,337	57.79%	12,696	2,528	1,461	1,025	70.14%	24.84%	3.62