

Credit Card Transaction Report

Silver	Blue	Gold	Platinum	F	M
740.4M	739.0M	738.4M	729.9M	739.1M	738.9M

Total Revenue

111M

Total Transaction

89M

Total Interest

16M

Total Volume

1M

Card_Category	Sum of Revenue	Sum of Total_Trans_Amt	Sum of Interest_Earned
Blue	9,22,78,795.48	73915750	12991775
Silver	1,11,72,664.56	9173492	1624163
Gold	49,08,144.32	4048156	747568
Platinum	22,71,216.10	1906628	323258
Total	11,06,30,820.46	89044026	15686764

Q4	Q3	Q2	Q1
796.7M	734.0M	715.4M	710.6M

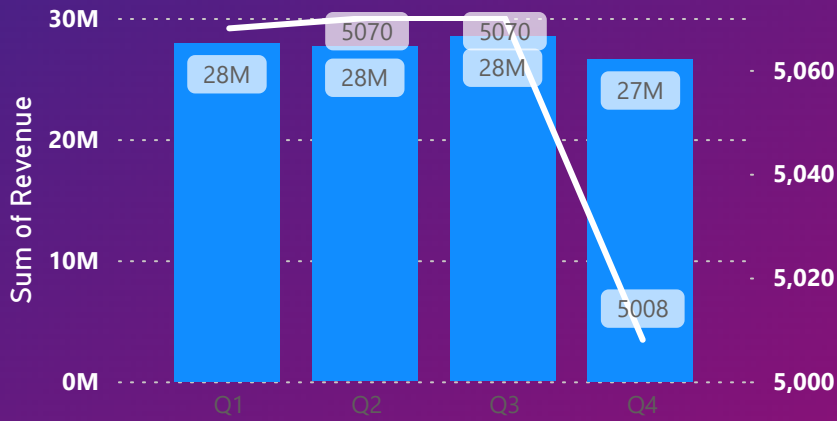
Med Income	Low Income	High Income
739.7M	739.1M	738.2M

Week_Start_Date

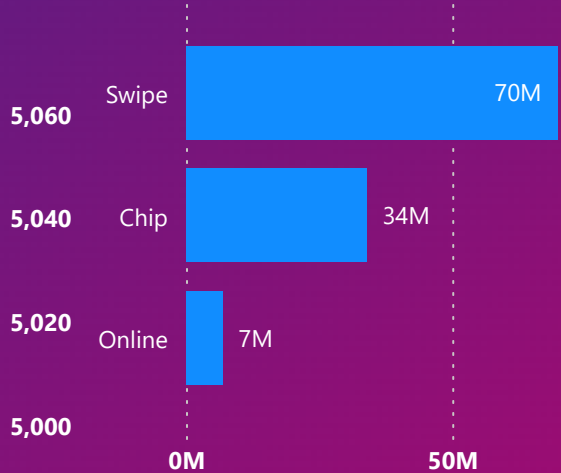
All

QTR Revenue of Total Transaction Amount

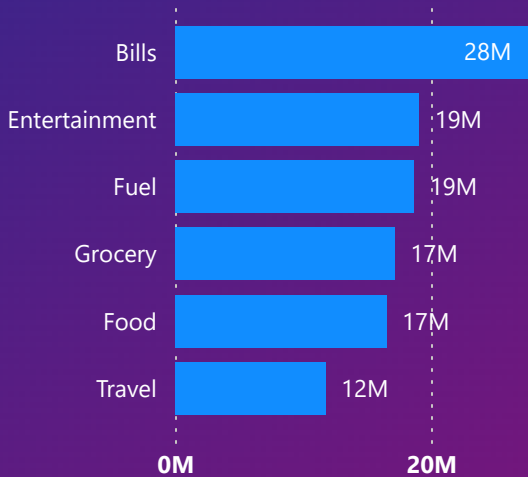
Sum of Revenue Count of Total_Trans_Amt



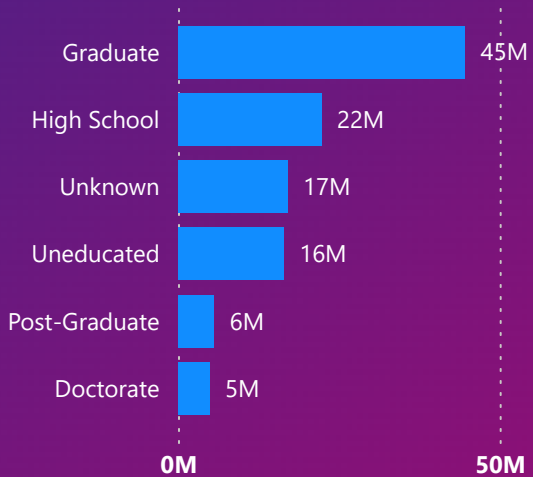
Sum of Revenue by Use Chip



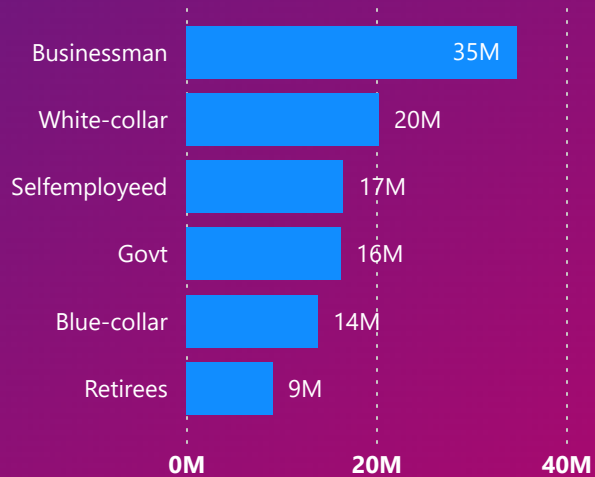
Revenue by Exp Type



Sum of Revenue by Education_Level



Sum of Revenue by Customer_Job



Sum of Revenue by Card_Category

