

Relatório de Vendas

Detalhamento

Lucro

Filtros

2013

2014

Trim 1

Trim 2

Trim 3

Trim 4

Faturamento

118,73 Mi


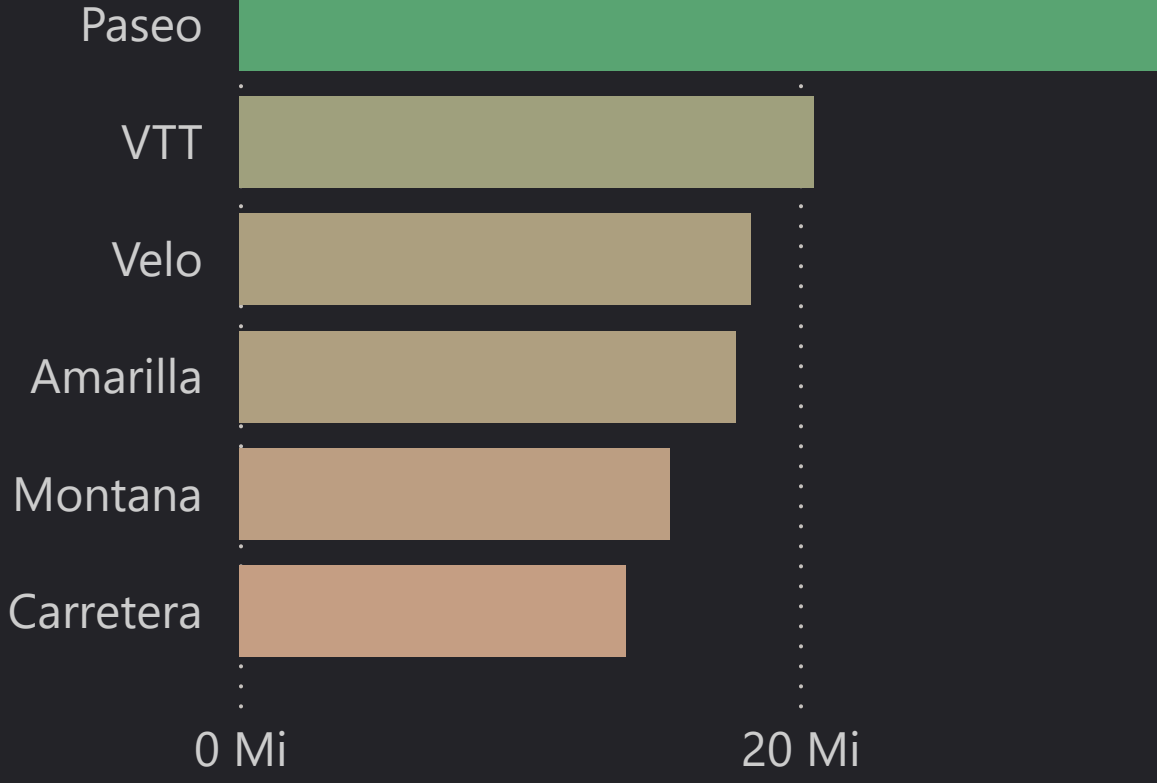
Total de pedidos

1,13 Mi


Descontos

9,21 Mi

Nossos produtos

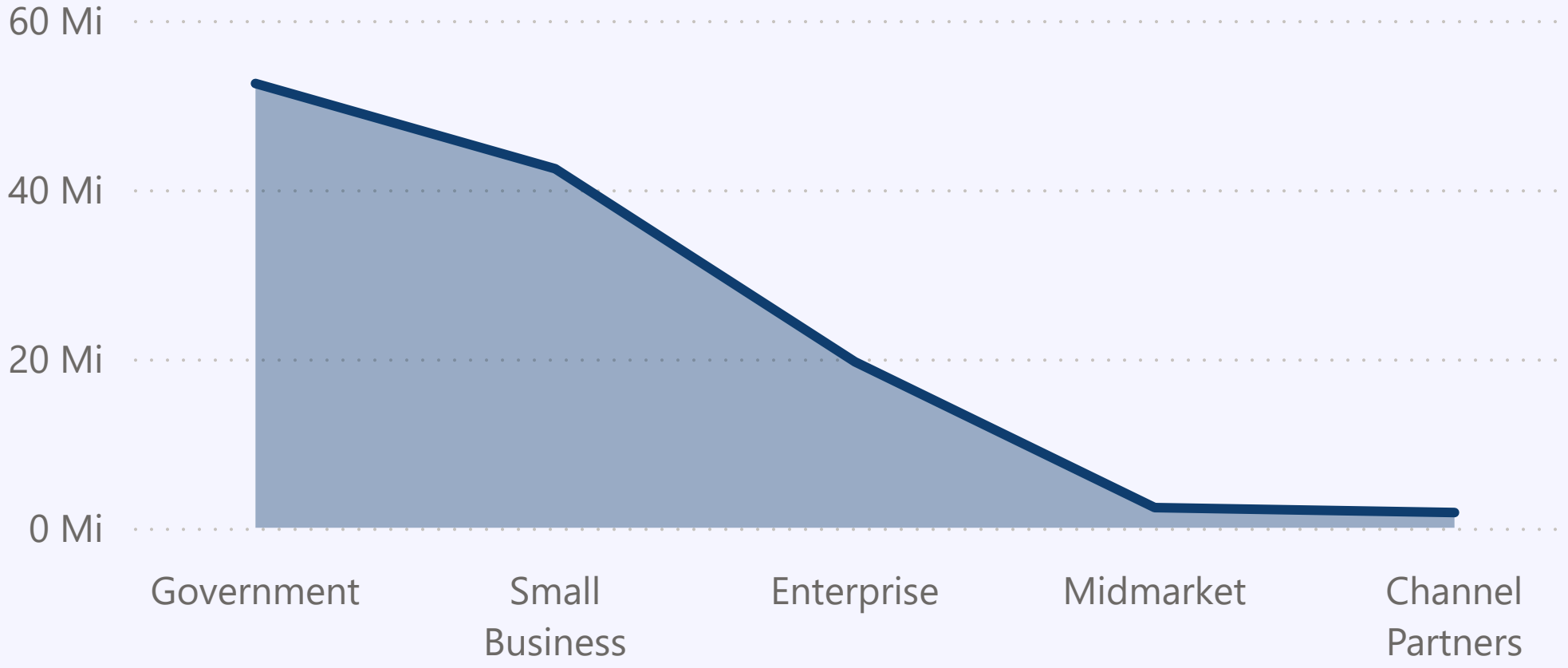


Vendas por País



Vendas Por Segmento

Encontre as informações dos produtos em cada segmento



Product	Channel Partners	Enterprise	Government	Midmarket	Small Business
Paseo	454.514,40	5.267.860,00	14.882.230,70	907.729,35	11.498.800,00
VTT	300.828,96	2.300.437,50	8.235.828,71	333.425,85	9.341.400,00
Velo	182.924,04	3.581.237,50	7.813.422,05	264.498,38	6.407.900,00
Amarilla	317.643,00	2.643.607,50	9.942.899,11	248.685,45	4.594.280,00
Montana	261.844,56	2.614.843,75	5.548.936,02	290.239,05	6.674.900,00
Carretera	282.838,68	3.203.708,13	6.080.944,08	337.305,00	3.910.500,00
Total	1.800.593,64	19.611.694,38	52.504.260,67	2.381.883,08	42.427.900,00

Detalhamento de Vendas

Filtros

2013

2014

☐ Channel Partners

☐ Enterprise

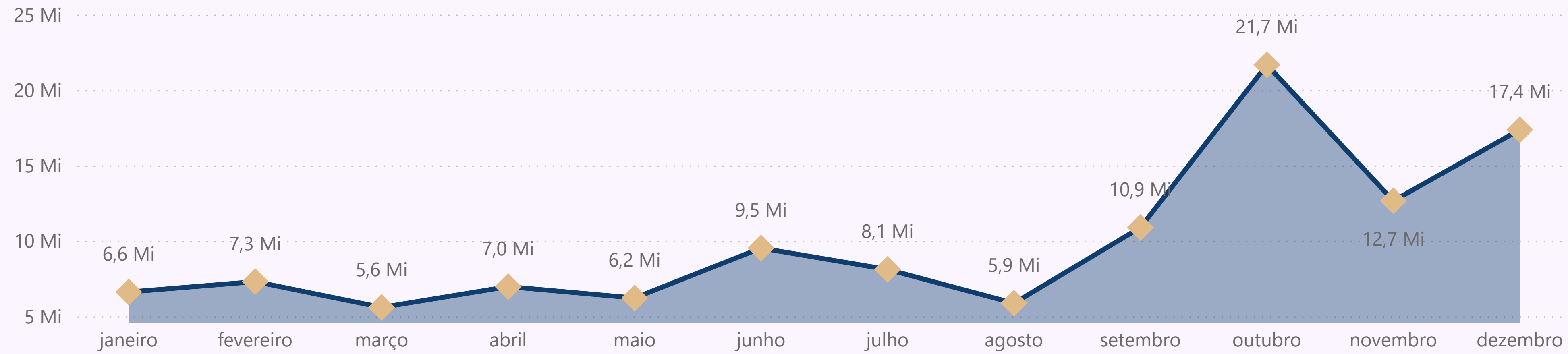
☐ Government

☐ Midmarket

☐ Small Business



Soma de Vendas por Mês

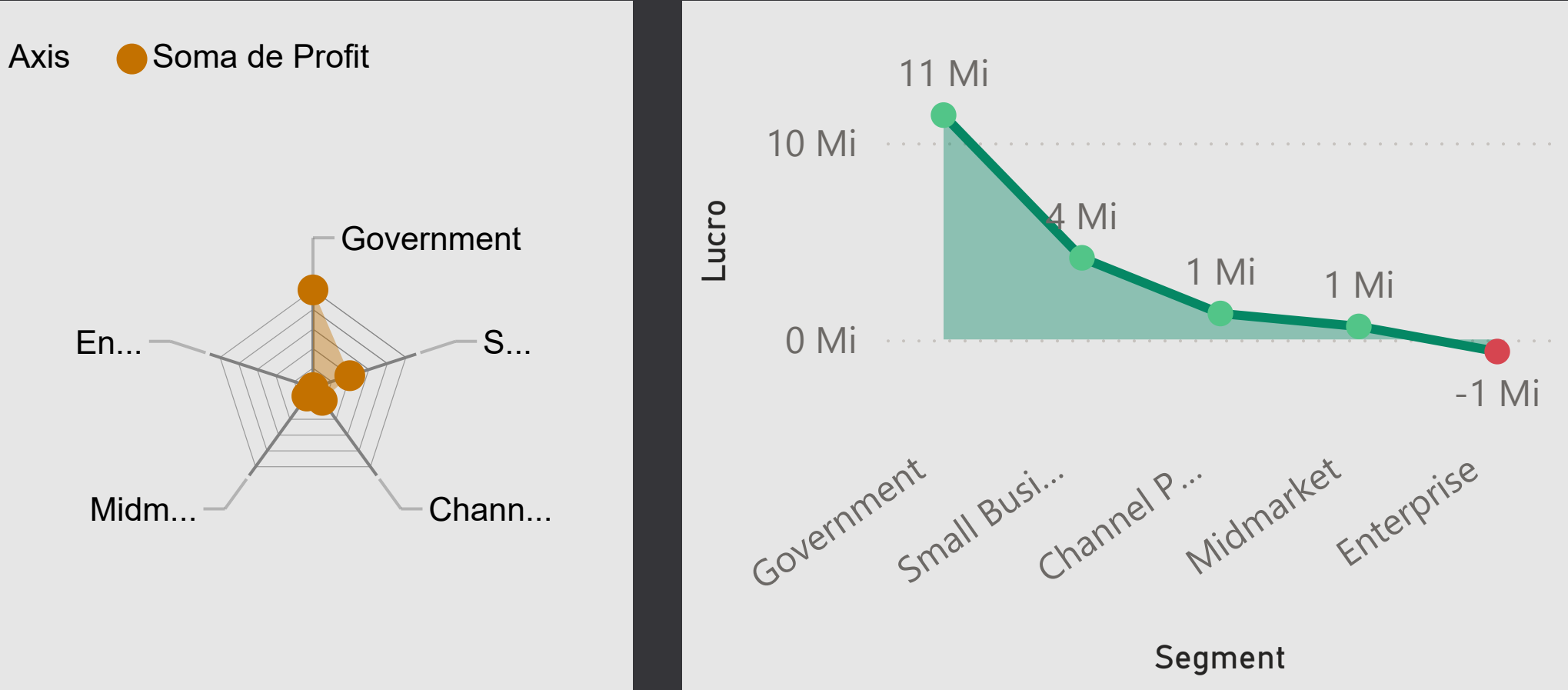


Product	Trim 1	Trim 2	Trim 3	Trim 4	Total
VTT	3.401.869,88	1.892.234,62	6.046.860,08	9.170.956,44	20.511.921,02
Velo	1.127.822,89	2.225.123,96	4.690.529,35	10.206.583,27	18.250.059,47
Paseo	5.067.765,29	8.641.430,44	4.099.975,59	15.201.972,64	33.011.143,95
Montana	1.847.432,12	4.902.991,98	4.192.846,17	4.447.531,61	15.390.801,88
Carretera	2.274.321,32	2.511.490,53	2.150.322,01	6.879.174,03	13.815.307,89
Amarilla	5.772.941,45	2.520.608,43	3.669.706,67	5.783.859,51	17.747.116,06
Total	19.492.152,94	22.693.879,95	24.850.239,87	51.690.077,50	118.726.350,26

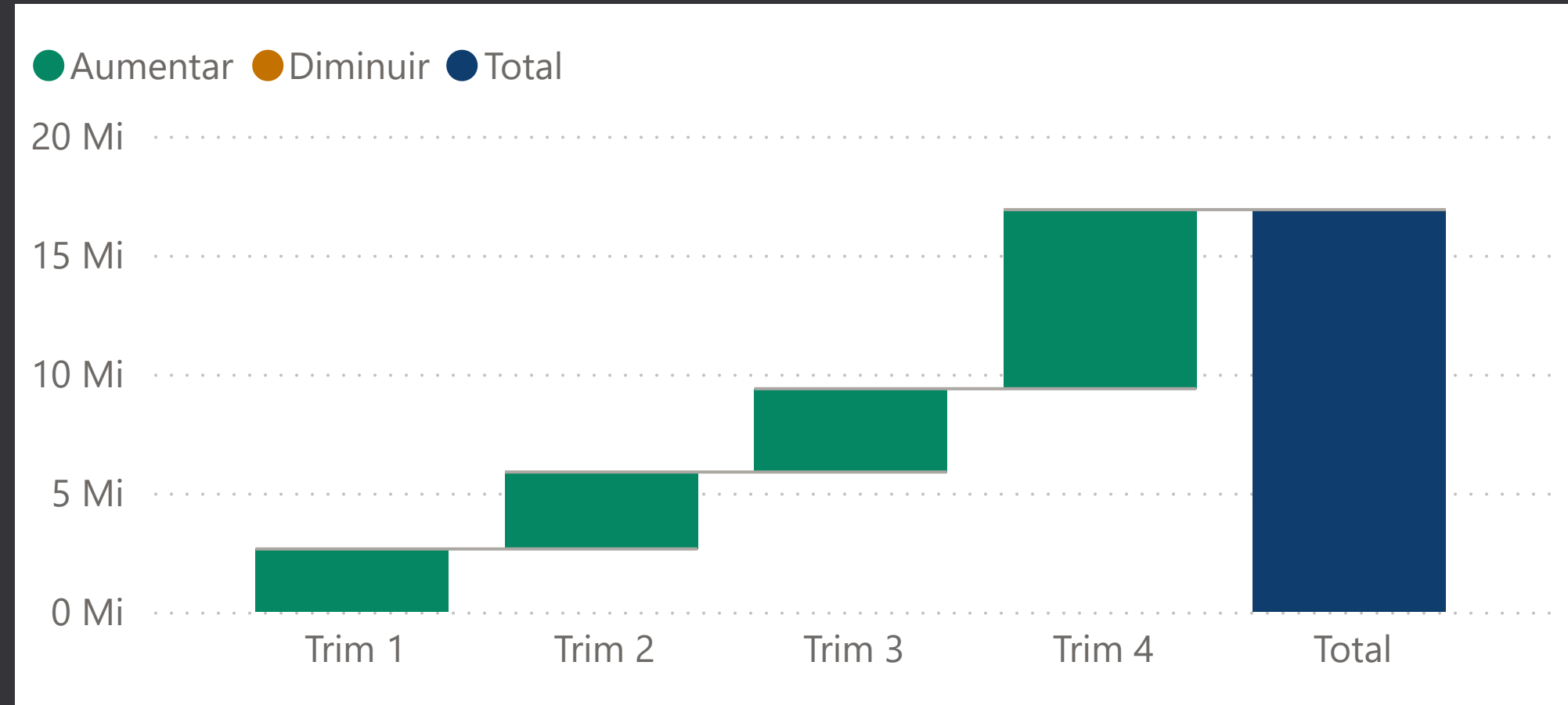


Filtros

Lucro por Segmento



Lucro por Trimestre



🔍 Ano 2013

🔍 País

