



Formação Power BI Analyst

Desafio de Projeto da DIO

Sales Report

Selecione a data

01/09/2013

01/12/2014



118,73 Mi

Soma de Sales

1,13 Mi

Soma de Units Sold

9,21 Mi

Soma de Discounts

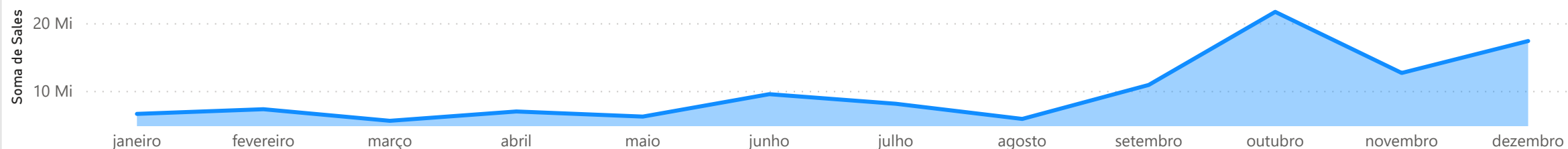
127,93 Mi

Soma de Gross Sales

101,83 Mi

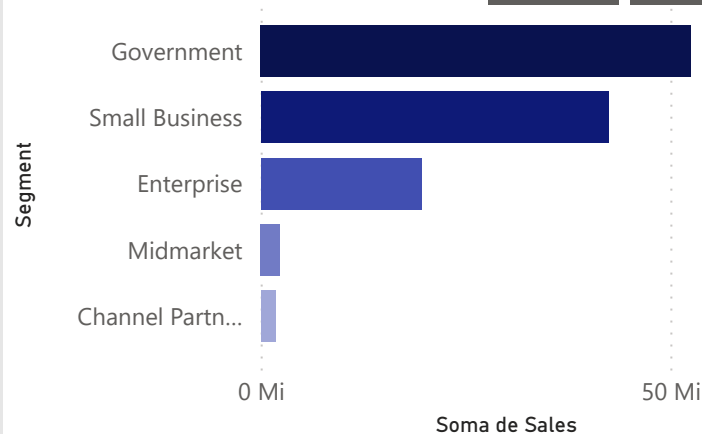
Soma de COGS

Soma de Sales por Mês

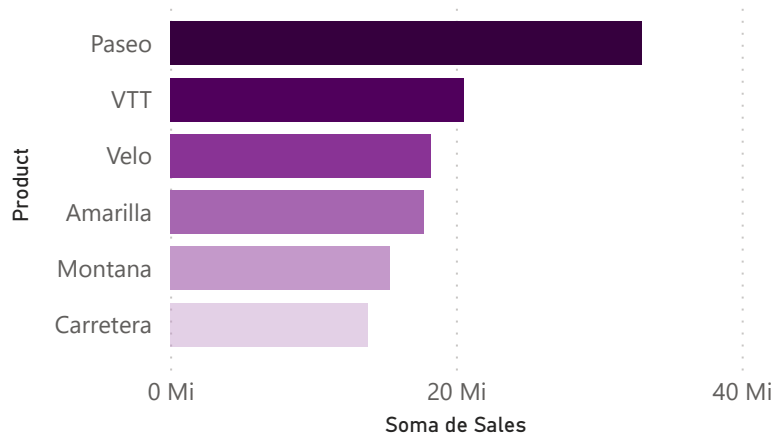


Sales x Segment

Bar Chart Pie Chart

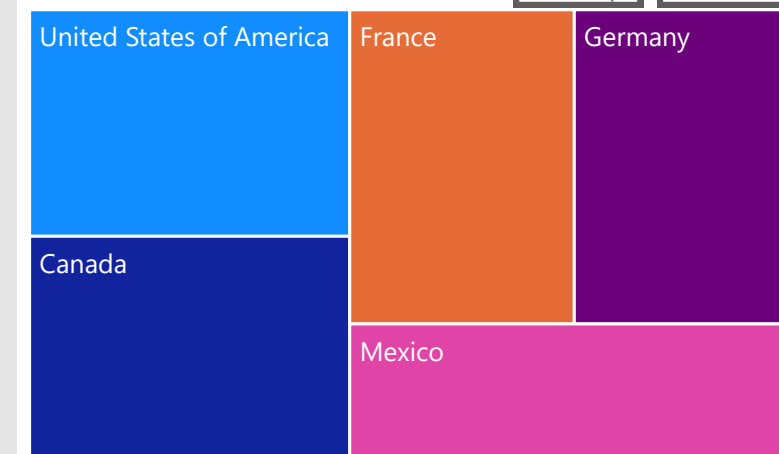


Sales x Product



Sales x Country

Treemap Map Chart





Report de Lucro Detalhado

2013

2014

Ano

2013

Country

Soma de Profit
16.893.702,26

2013
3.878.464,51

2014
13.015.237,75

Canada
803.671,78

France
811.332,17

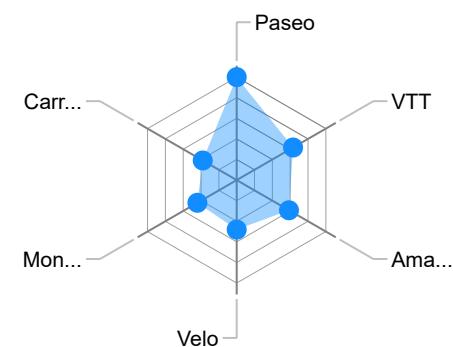
Germany
1.118.219,47

Mexico
592.670,26

United States of Ameri...
552.570,83

Soma de Profit por Product

● Soma de Profit



Soma de Profit por Segment

Government

Small Busi...

Chan...

Soma de Profit por Trimestre

● Aumentar ● Diminuir ● Total

