

Having a hard time finding a home church? Then you came to the right place. Community Church finder wants to find you the right church to call in the easiest way possible.

User Login

Email:

Password:

Login

User Registration

First Name:

Last Name:

Email:

Password:

Confirm Password:

Register

Password Must Be 8 Characters Long

Looking for new members? Want more people to know about your church? Community Church finder is made to match churches and prospective members in the easiest way possible!

Church Login

Admin Email:

Password:

Login

Church Registration

Church Name:

Admin Name:

Admin Email:

Password:

Confirm Password:

Register

Password Must Be 8 Characters Long



Search



Notifications



Messages



My Profile

Possible churches in your area

[Redacted text block containing 10 lines of placeholder text for church listings]

Links for church profiles

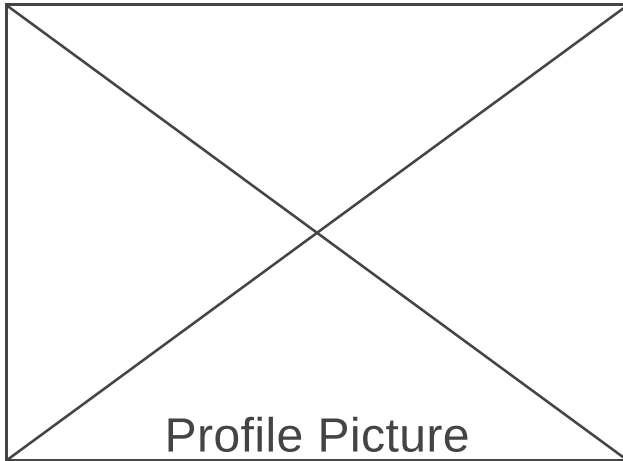
Local Churches based

Message Board

[Redacted text block containing 12 lines of placeholder text for message board content]

Links for user/church profile

Ability to post message



User Info

Group	Agree	Disagree
People who live in urban areas	75%	25%
People who live in rural areas	65%	35%

User Board

A horizontal bar chart titled 'U.S. should take action to address climate change' showing the percentage of respondents who believe the U.S. should take action to address climate change, broken down by age group. The x-axis represents the percentage of respondents, ranging from 0% to 100%. The y-axis lists the age groups. The data is as follows:

Age Group	Percentage of Respondents
18-29	88%
30-49	100%
50-64	95%
65+	85%
18-29	88%
30-49	93%
50-64	96%
65+	93%
18-29	93%
30-49	100%
50-64	48%
65+	85%
18-29	93%
30-49	96%
50-64	93%
65+	93%
18-29	96%
30-49	48%
50-64	88%
65+	93%
18-29	60%

Friends

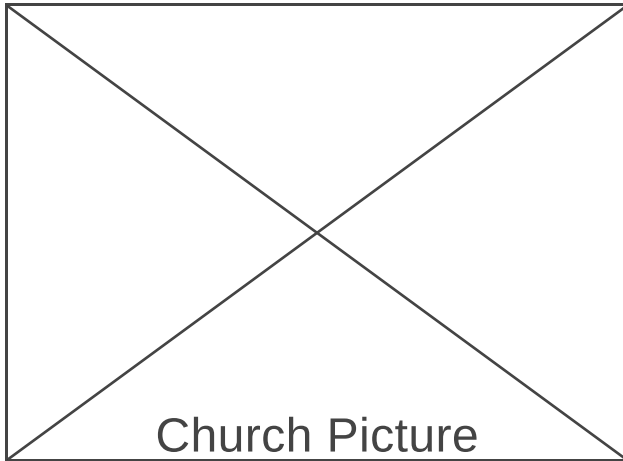
Government	Percentage
Current government	85%
Previous government	15%

Churches

Government	Percentage
Current government	85%
Previous government	15%

Attending Events

Response	Percentage
Yes, the U.S. should take action to reduce greenhouse gas emissions	85%
No, the U.S. should not take action to reduce greenhouse gas emissions	15%



Church Info

Group	Agree	Disagree
People who live in urban areas	75%	25%
People who live in rural areas	60%	40%

Church Board

A horizontal bar chart titled 'U.S. should take action to address climate change' showing the percentage of respondents who believe the U.S. should take action to address climate change. The chart is broken down by age group (18-29, 30-49, 50-69, 70+) and gender (Male, Female). The y-axis lists 16 categories combining age and gender. The x-axis represents the percentage, ranging from 0% to 100%.

Age Group	Gender	Percentage
18-29	Male	85%
18-29	Female	95%
30-49	Male	95%
30-49	Female	85%
50-69	Male	85%
50-69	Female	95%
70+	Male	95%
70+	Female	95%
18-29	Male	95%
18-29	Female	95%
30-49	Male	95%
30-49	Female	95%
50-69	Male	95%
50-69	Female	95%
70+	Male	95%
70+	Female	95%
18-29	Male	95%
18-29	Female	95%
30-49	Male	95%
30-49	Female	95%
50-69	Male	95%
50-69	Female	95%
70+	Male	95%
70+	Female	95%

Members

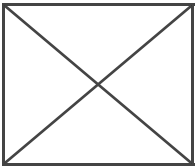
Government	Percentage
Current government	85%
Previous government	15%

Followed By


Government	Percentage
Current government	85%
Previous government	15%

Posted Events


Responsibility	Percentage
Current government	85%
Previous government	10%
No government	5%




To: "church/user"



User/Church Name - Time



User/Church Name - Time



User/Church Name - Time

Write Message...

Send