



PIZZA SALES REPORT

JAN 15 - DEC 15

Pizza Category

All

01/01/2015

31/12/2015



Home



Best/Worst Seller

BUSIEST DAYS AND TIMES

DAYS

Orders are **highest** on weekends, **Friday/Saturday** evenings.

MONTHLY

There are **maximum** orders from month of **July** and **January**

SALES PERFORMANCE

CATEGORY

Classic Category contributes to **maximum** sales & total orders.

SIZE

Large Sized Pizza contributes to **maximum** sales.



817.86K

Total Revenue



38.31

Avg Order Value



49574

Total Pizzas Sold



21350

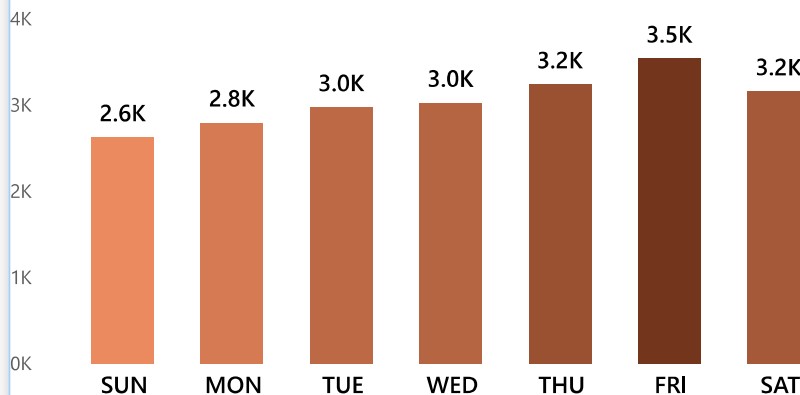
Total Orders



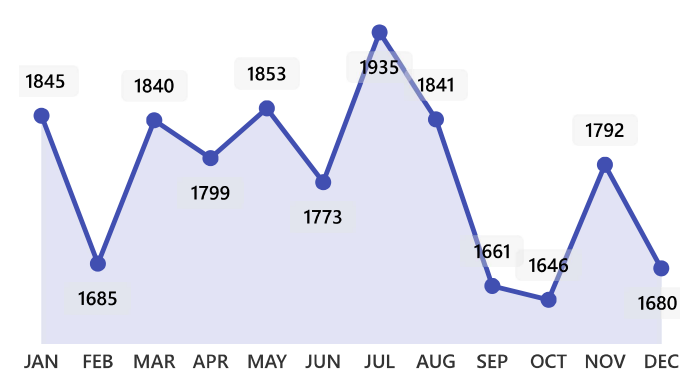
2.32

Avg Pizzas Per Order

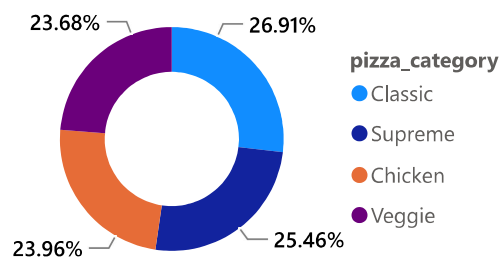
Daily Trend for Total Orders



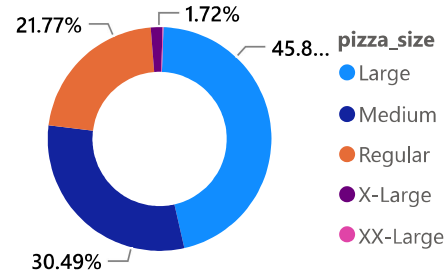
Monthly Trend for Total Orders



% of Sales By Pizza Category



% of Sales By Pizza Size



Total Pizzas Sold by pizza_category

