



# SALES DASHBOARD

2019



34,492.04K  
REVENUE



209.08K  
SALES QTY



58.83%  
PROFIT MARGIN

City

All

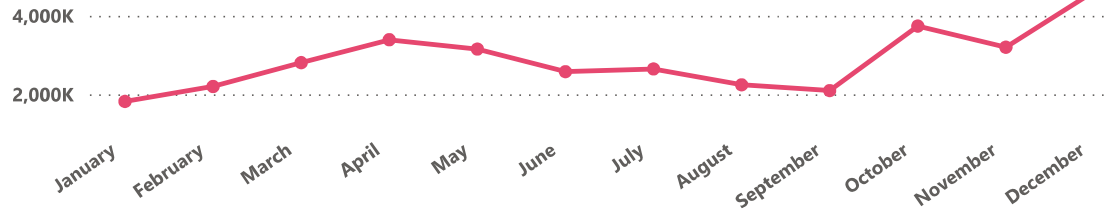
Product

All

Month N...

- ☐ January
- ☐ February
- ☐ March
- ☐ April
- ☐ May
- ☐ June

## SALES BY MONTH



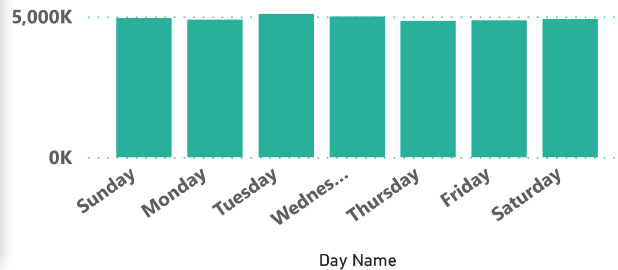
## TOP-5 CITIES BY SALES




Day Name

- ☐ Sunday
- ☐ Monday
- ☐ Tuesday
- ☐ Wednesday
- ☐ Thursday
- ☐ Friday

## Weekly Sales Distribution By Weekdays



## TOP-5 PRODUCTS BY SALES COUNT



## TOP-5 BEST SELLING PRODUCTS

