

Credit Card Transaction Report

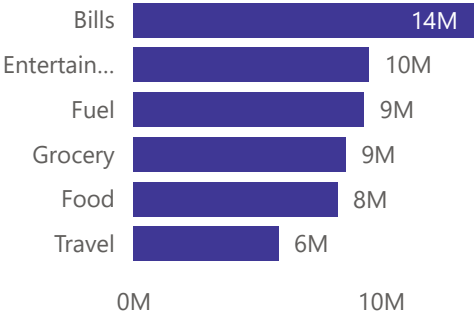
Q4

Q3

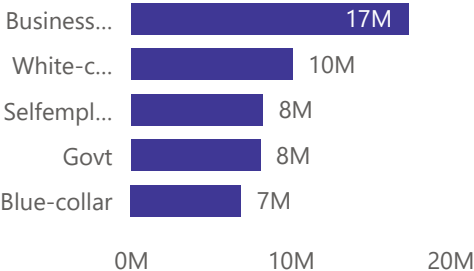
Q2

Q1

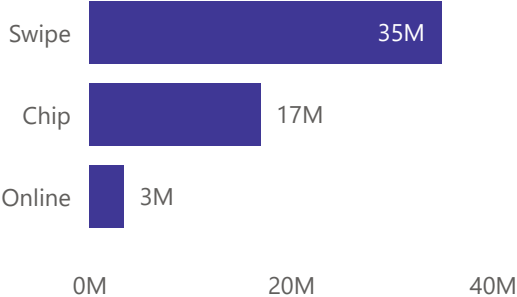
Revenue by Exp Type



Sum of Revenue by Customer_Job



Sum of Revenue by Use Chip



Week_Start_Date

All

F

M

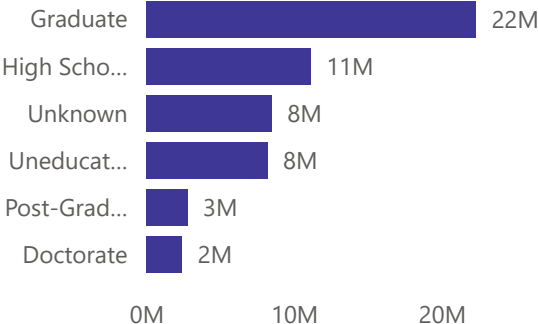
Count of Client_Num by IncomeGroup



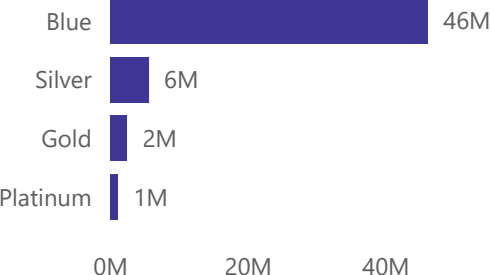
Total Interest Earn

7.8M

Revenue by Education_Level



Sum of Revenue by Card_Category



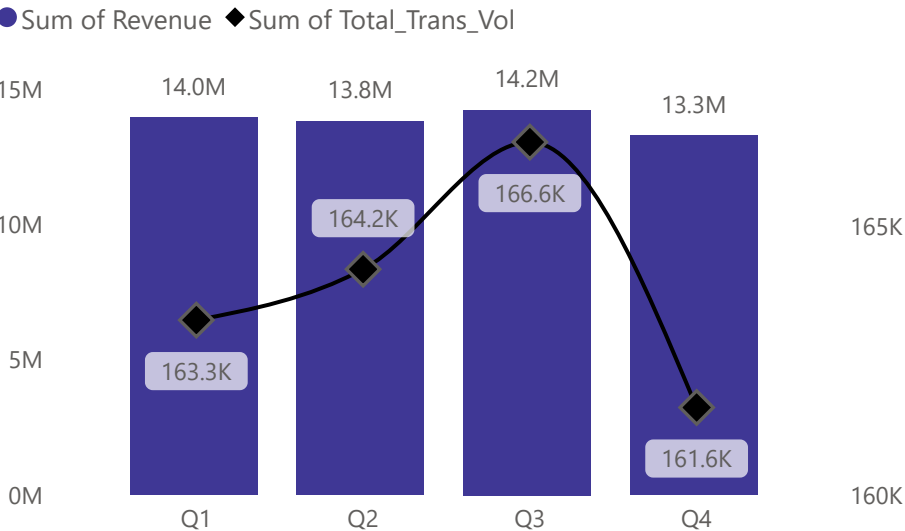
Average of Client_Num by Card_Category



Total Transaction

656K

Sum of Revenue and Sum of Total_Trans_Vol by Qtr



Card_Category	Sum of Revenue	Sum of Total_Trans_Amt	Sum of Interest_Earned
Platinum	1135608	953314	1,61,629.05
Gold	2454072	2024078	3,73,784.16
Silver	5586332	4586746	8,12,081.28
Blue	46139398	36957875	64,95,887.74
Total	55315410	44522013	78,43,382.23

Revenue

55M

Amount

45M