

AXON SALES DASHBOARD

Page 2

Page 3

Page 4

COUNTRY

☒ Australia

☐ Austria

102

Count of employees

15

Count of state

106K

Sum of quantityOrdered

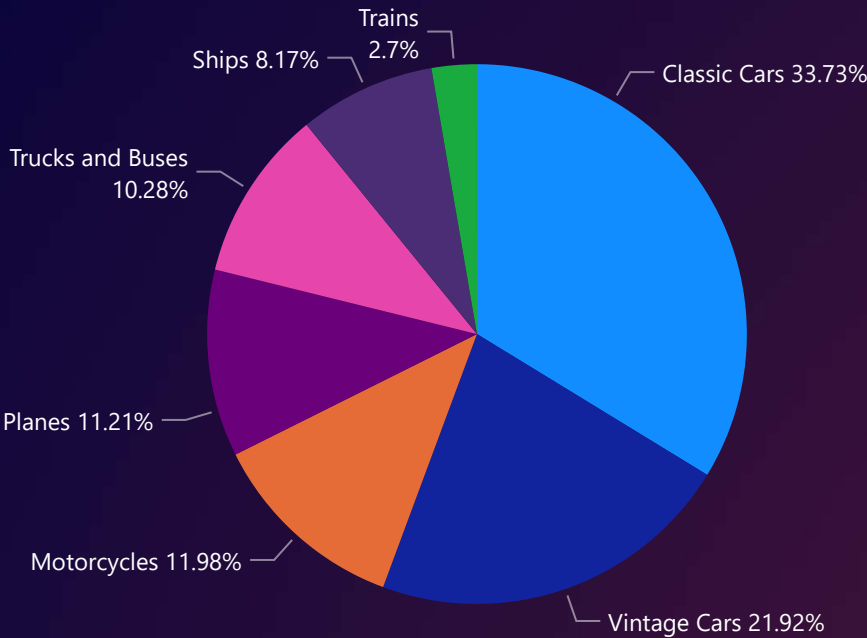
8.85M

Sum of amount

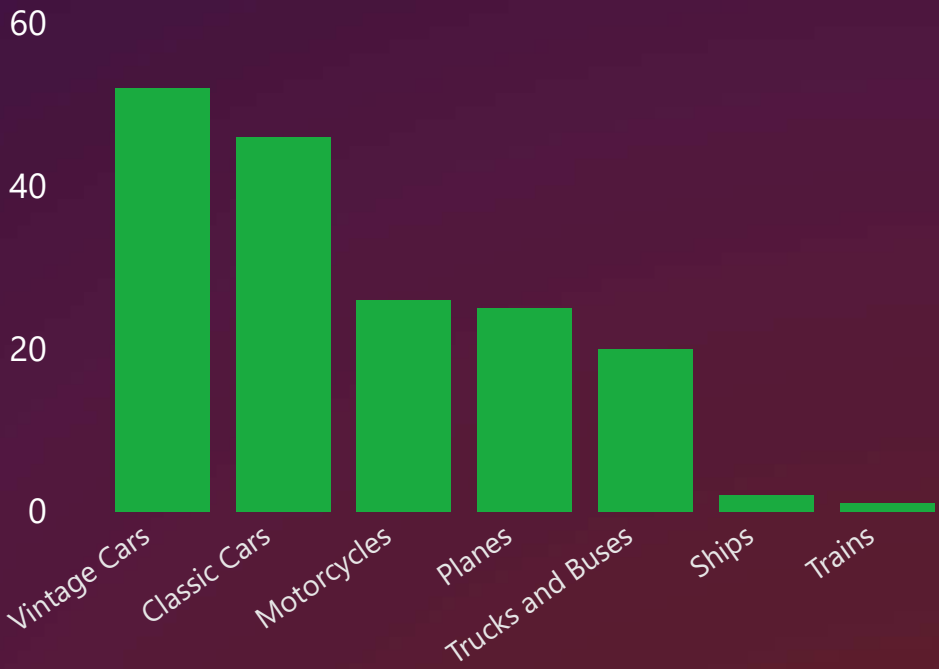
3.73

Avg Delivery Day

PRODUCTS NAME by COUNT OF PRODUCTS



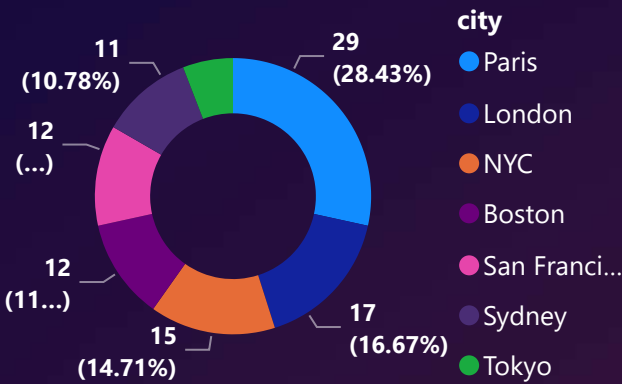
Count of country by productLine



Top Selling Products

country	Sum of quantityOrdered
Australia	5714
Austria	1974
Belgium	963
Canada	2293
Denmark	2197
Finland	3192
France	10663
Germany	2006
Hong Kong	596
Ireland	490
Italy	4045
Japan	1842
Total	99822

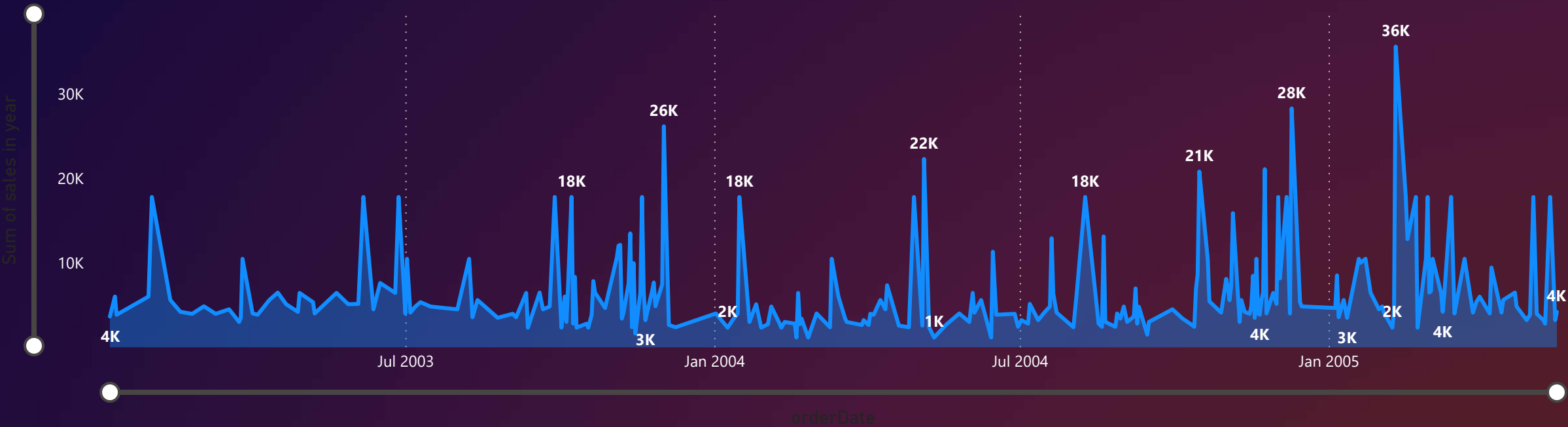
Classic Models Employees in Cities



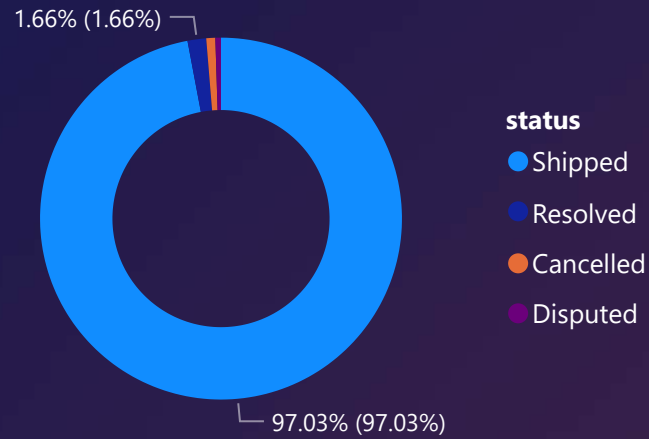
TOP 10 Customers



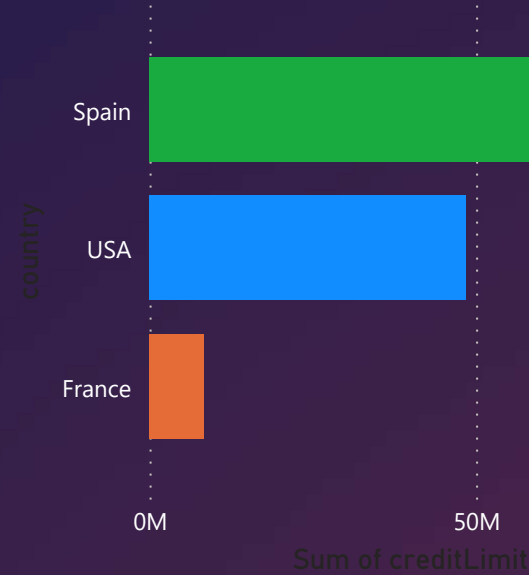
Sum of Sales in Years



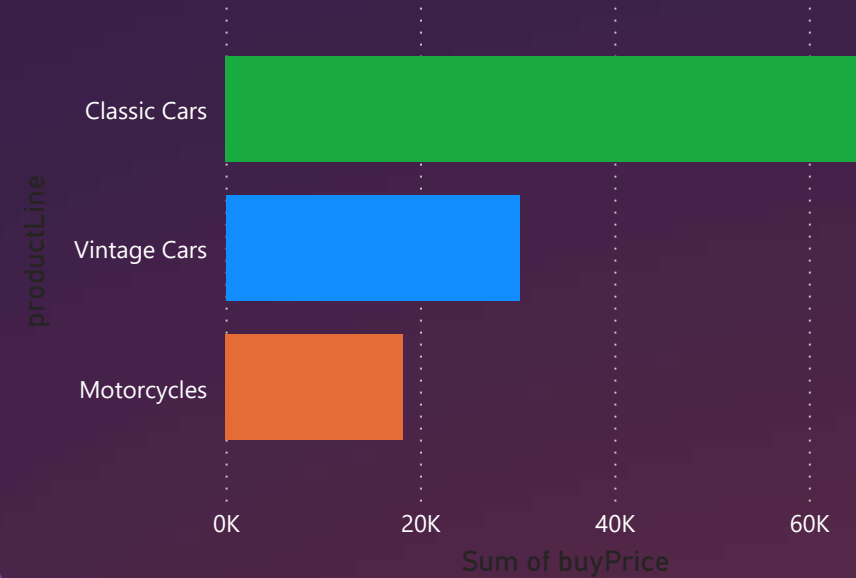
Order Status



Top 3 selling country



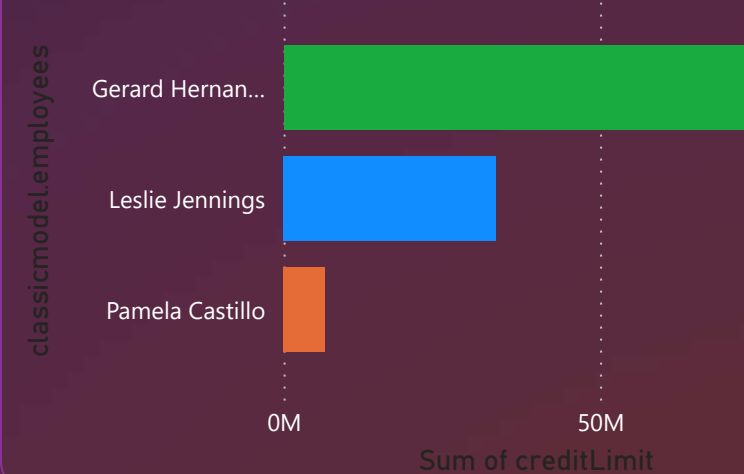
Top 3 Selling Products



Count of orders in Years



Top 3 employees



country	Year	Quarter	Month	Day	Sum of quantityOrdered	Year
Australia	2003	Qtr 2	May	1	525	2003
Australia	2003	Qtr 2	May	24	66	2003
Australia	2003	Qtr 3	July	21	266	2003
Australia	2003	Qtr 3	September	15	430	2003
Australia	2003	Qtr 4	October	1	116	2003
Australia	2003	Qtr 4	November	9	444	2003
Australia	2003	Qtr 4	November	10	220	2003
Australia	2003	Qtr 4	November	27	447	2003
Australia	2004	Qtr 1	February	24	497	2004
Australia	2004	Qtr 3	July	7	94	2004
Australia	2004	Qtr 3	July	24	374	2004

Total 99622

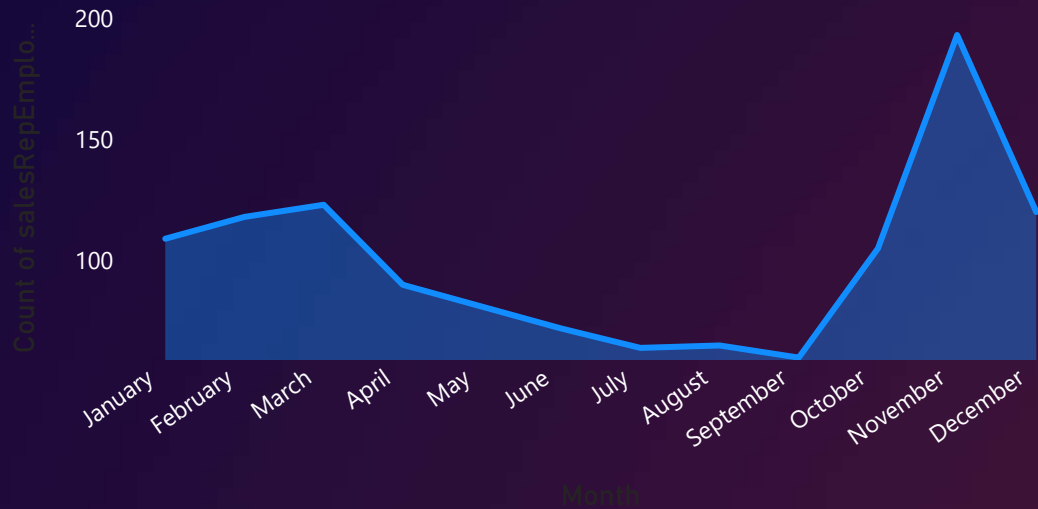
productScale	productVendor	productLine
1:10	Classic Metal Creations	Classic Cars
1:10	Highway 66 Mini Classics	Motorcycles
1:10	Min Lin Diecast	Motorcycles
1:10	Motor City Art Classics	Classic Cars
1:10	Red Start Diecast	Motorcycles
1:10	Second Gear Diecast	Classic Cars
1:12	Autoart Studio Design	Classic Cars
1:12	Exoto Designs	Trucks and Buses
1:12	Second Gear Diecast	Classic Cars
1:12	Studio M Art Models	Classic Cars
1:12	Unimax Art Galleries	Motorcycles
1:12	Welly Diecast Productions	Classic Cars

COUNTRY

country

- ☐ Australia
- ☐ Austria
- ☐ Belgium
- ☐ Canada
- ☐ Denmark
- ☐ Finland
- ☐ France
- ☐ Germany
- ☐

Count of Sales by Month



Year	Quarter	Month	Day	Count of paym
2003	Qtr 1	January	6	6
2003	Qtr 1	January	9	9
2003	Qtr 1	January	10	10
2003	Qtr 1	January	29	29
2003	Qtr 1	January	31	31
2003	Qtr 1	February	11	11
2003	Qtr 1	February	17	17
2003	Qtr 1	February	24	24
2003	Qtr 1	March	3	3
2003	Qtr 1	March	10	10
2003	Qtr 1	March	18	18
2003	Qtr 1	March	24	24

Total

Products and quantity odered

