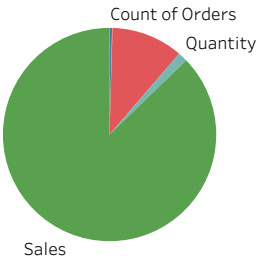

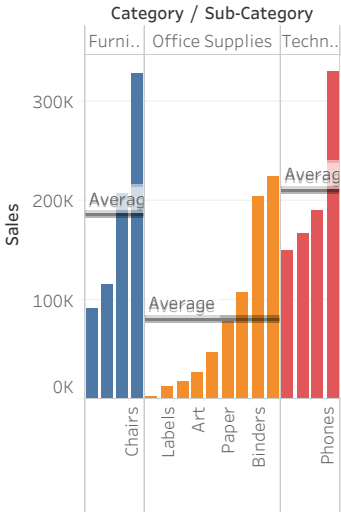


Story 1

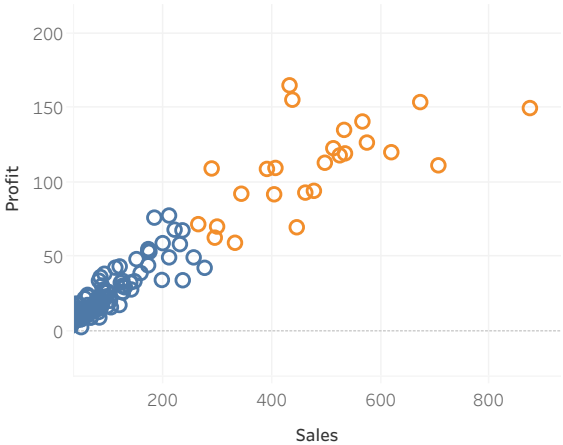
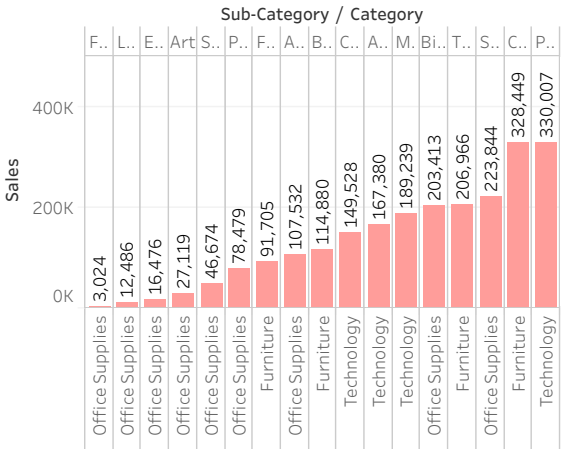
Dashboard 1	Dashboard 2	Dashboard 3
-------------	-------------	-------------

\$39.71K	\$46.75K	\$91.52K	\$108.42K
----------	----------	----------	-----------

Total Sales
\$2,297.20K



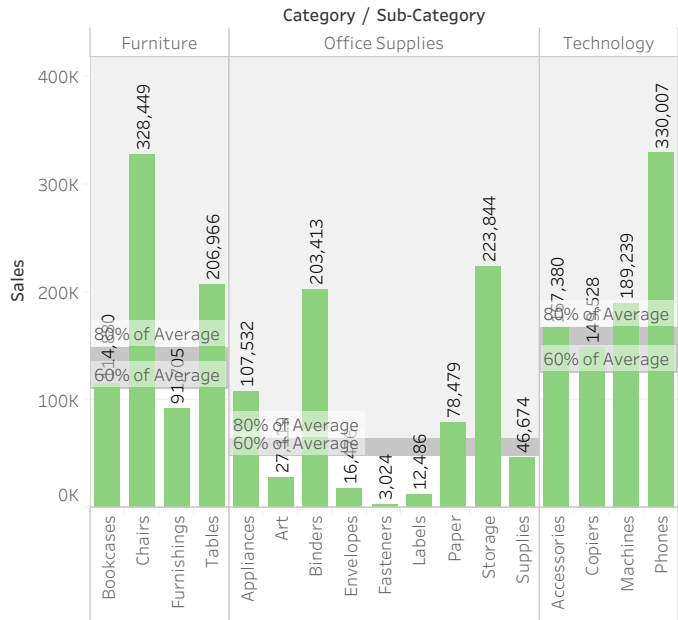
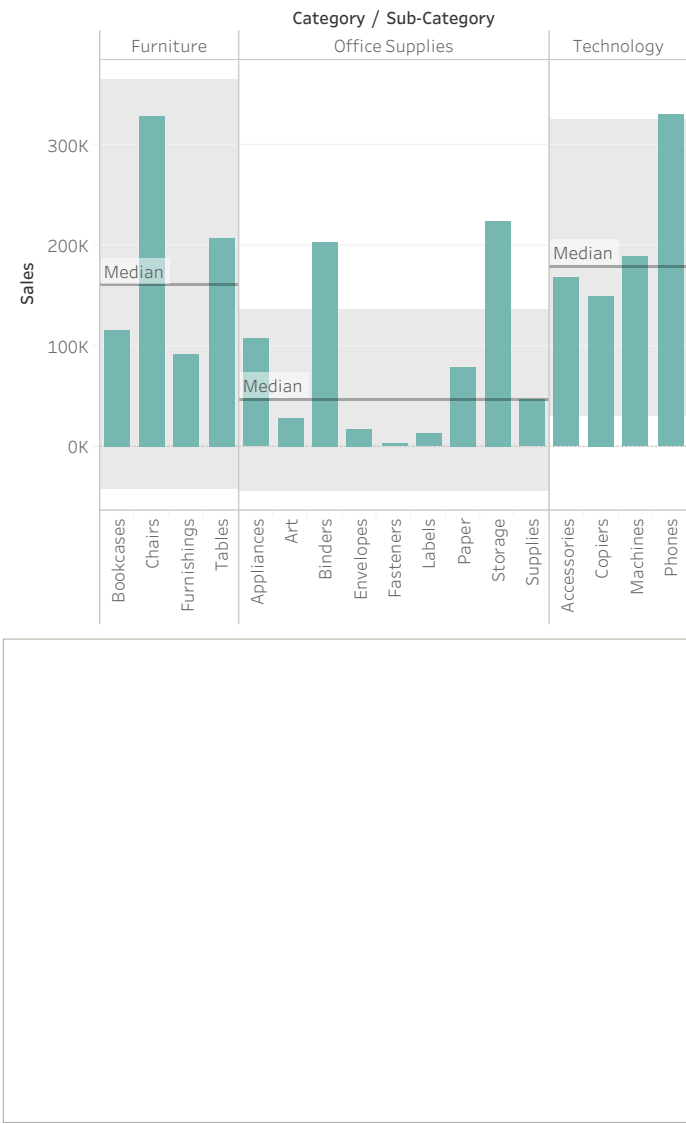
- Region
- Central
 - East
 - South
 - West
- Measure Names
- ☒ Count of Orders
 - ☒ Discount
 - ☒ Profit
 - ☒ Quantity
 - ☒ Sales



- Measure Names
- Count of Orders
 - Discount
 - Profit
 - Quantity
 - Sales
- Measure Values
- 2,633,026
- Clusters
- Cluster 1
 - Cluster 2
 - Cluster 3
- Category
- Furniture
 - Office Supplies
 - Technology

Story 1

Dashboard 1	Dashboard 2	Dashboard 3
-------------	-------------	-------------

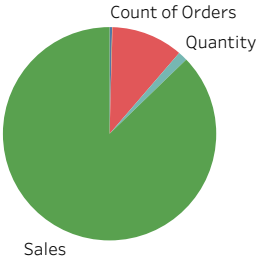
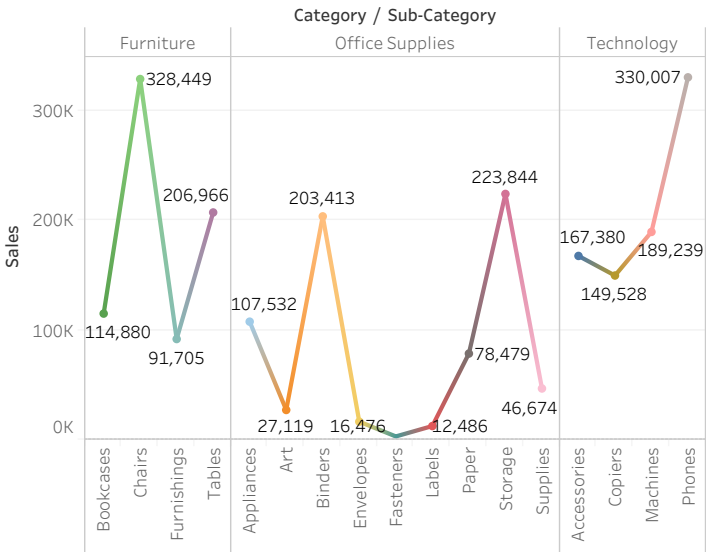


Story 1

Dashboard 1

Dashboard 2

Dashboard 3



Measure Names

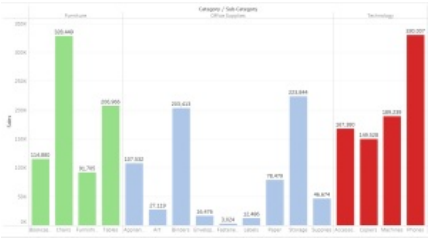
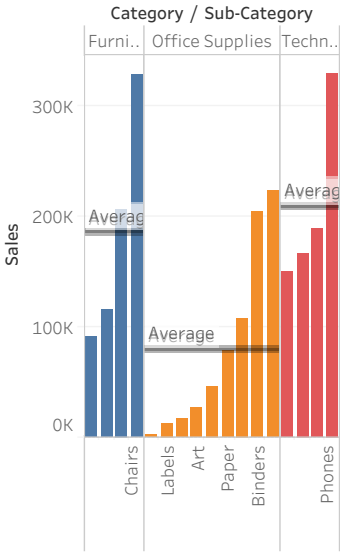
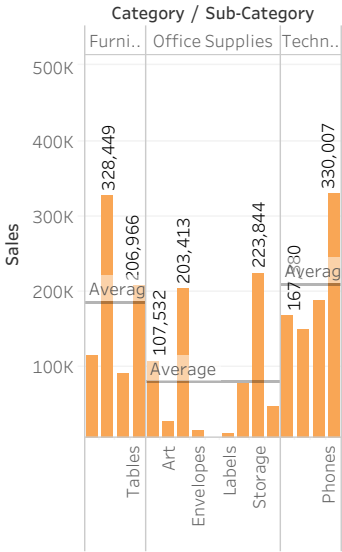
- ☒ Count of Orders
- ☒ Discount
- ☒ Profit
- ☒ Quantity
- ☒ Sales

Measure Names

- Count of Orders
- Discount
- Profit
- Quantity
- Sales

Measure Values

2,633,026



Category

- Furniture
- Office Supplies
- Technology

Sub-Category

- Accessories
- Appliances
- Art
- Binders
- Bookcases
- Chairs
- Copiers
- Envelopes
- Fasteners
- Furnishings
- Labels
- Machines
- Paper
- Phones
- Storage
- Supplies
- Tables