

Credit Card Transaction Report

week_start_date

All

Revenue

57M

Amount

46M

Count

667.2K

Total Interest

8.0M

Q4

Q3

Q2

Q1

F

M

Low

Med

High

Gold

Silver

Blue

Platinum

card_category	Sum of Revenue	Sum of total_trans_amt	Sum of interest_earned
---------------	----------------	------------------------	------------------------

Blue	47188612	37840749	6614173
------	----------	----------	---------

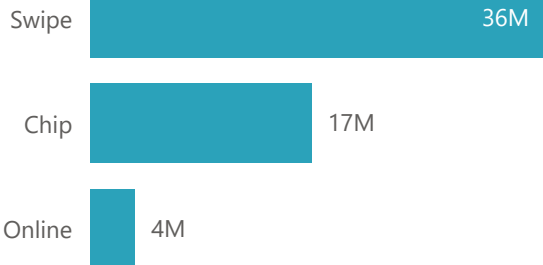
Silver	5659109	4647596	821923
--------	---------	---------	--------

Gold	2533682	2091362	384755
------	---------	---------	--------

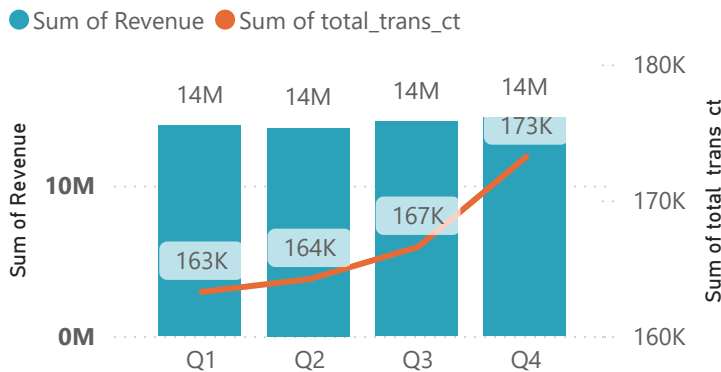
Platinum	1135608	953314	161629
----------	---------	--------	--------

Total	56517011	45533021	7982480
--------------	-----------------	-----------------	----------------

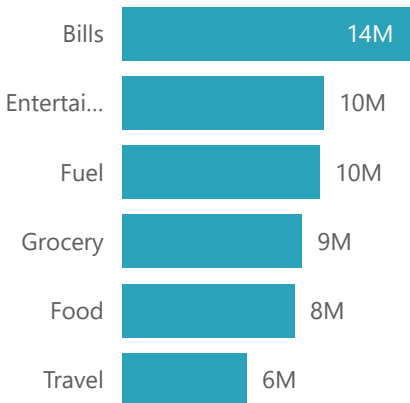
Revenue by Use Chip



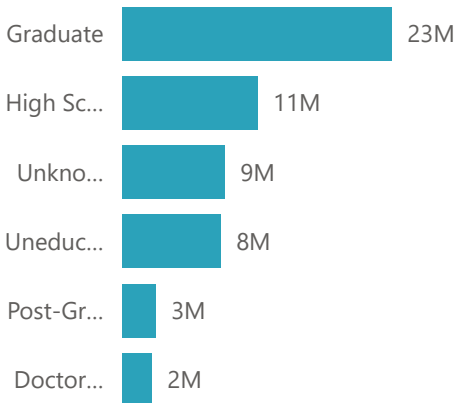
OTR Revenue & Transaction Count



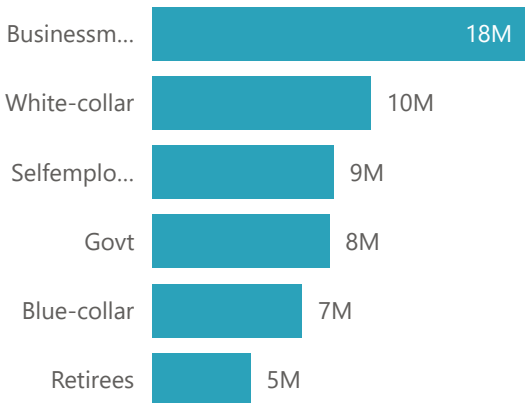
Revenue by Expenditure Type



Revenue by Education



Revenue by Customer Job



Customer Acq Cost

