

HR ANALYTICS DASHBOARD

Education

(All)

Employee Count

1,470

Attrition Count

237

Attrition Rate

16.12%

Active Employees

1,233

Avg. Age

37

Attrition by gender

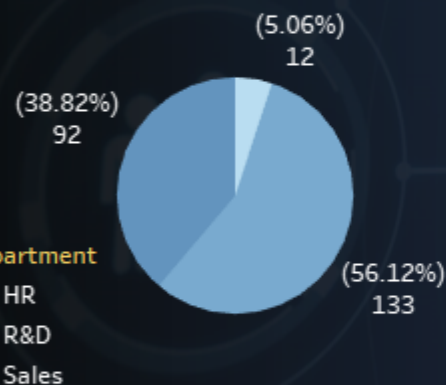
Female

87

Male

150

Department wise attrition



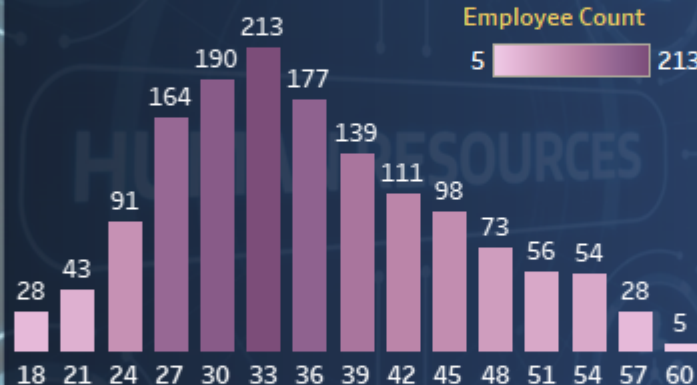
No of Employee by Age Group

Bin Size

3

Employee Count


5 213



Job satisfaction Rating

Job Role	1	2	3	4	Grand ..
Healthcare ..	26	19	43	43	131
Human Res..	10	16	13	13	52
Laboratory ..	56	48	75	80	259
Manager	21	21	27	33	102
Manufactur..	26	32	49	38	145
Research Di..	15	16	27	22	80
Research Sc..	54	53	90	95	292
Sales Execu..	69	54	91	112	326
Sales Repre..	12	21	27	23	83
Grand Total	289	280	442	459	1,470

Education field wise Attrition



Attrition Rate by Gender for different Age Group

